Index

Note: Page numbers followed by c indicate charts; those followed by f indicate figures; those followed by t indicate tables.

Abacavir, 1018t, 1059 Abatacept, 1073t ABCDEF bundle, 567c ABCDEs of moles, 1856-1857c Abciximab, 661, 735, 1058 Abdomen acute, 1297-1305 auscultation, 1215-1216 percussion and palpation, 1215-1216 Abdominal aortic aneurysm assessment and diagnostic findings, 840 atherosclerosis and, 840 clinical manifestations, 840 endovascular and surgical management, 840-841f nursing management, 840-841 in older patients, 840 pathophysiology, 840 pharmacologic therapy, 840 Abdominal compartment syndrome (ACS), 282, 1873 Abdominal distention, 671 Abdominal examination, 671-672, 1215-1216 abdominal x-ray, 1421 CT scan, 1220 ultrasonography, 1217-1218 Abdominal injuries, 2232 Abdominoperineal resection for carcinoma, 1329f Abduction, 41, 449, 1102f, 1130, 1130, 1179, 1185, 1199-1200 A-beta (β) fibers, 201 Abiraterone acetate, 1756 Ablation, 697, 701-702 radiofrequency, 314, 683 Abnormal heart sounds, 669-670 Abnormal uterine bleeding, 1658 Abnormal wound healing, 1888 ABO incompatibility, 902 Abortion definition, 1664 habitual or recurrent, 1664 induced medical management, 1665-1666 nursing management, 1666 types, 1665c medical management, 1664 nursing management, 1665 spontaneous, 1664 ABO system, 899 Above-knee amputation (AKA), 856, 1195 Abrasion, 399, 573, 670, 861, 1168, 1175, 1819, 1835, 1844, 1851, 1920, 1924–1925, 1998, 2056, 2082, 2191c, 2193-2194, 2211 Absolute neutrophil count (ANC), 355, 929, 953 Absorption, 179, 1209 Abstinence, 1660 Acalculous cholecystitis, 1418, 1421 Acantholysis, 1846

Acarbose, 1505t Acceptance, stages of grief, 384 Accessory muscles, 477-479 Accidents, 1153 Acculturation, 93 Acebutolol, 698t, 873t Acetabular fractures, 1183 Acetaminophen, 2209t gerontologic considerations, 217 IV, 208 side effects, 208 Acetazolamide, 1373 Acetylcholinesterase inhibitor test, 2101 Achalasia, 1253–1253f Achilles reflex, 1982-1983 Achilles tendon, 1157 Achilles tendon, rupture of, 1157 Achlorhydria, 1272, 1278 Acid-base balance, regulation of, 1539 Acid–base disturbances, 258–259 blood gas analysis, 264 Acidosis metabolic, 259-261, 1570 respiratory, 262-263 Acinetobacter sp., 533, 1316, 2154 Acini, 1446 Acne treatment, 1787 Acne vulgaris, 1832–1834 assessment and diagnostic findings, 1832 clinical manifestations, 1832 medical management antibiotic agents, 1833 estrogen therapy, 1834 nutrition and hygiene therapy, 1832-1833 pharmacologic treatments, 1833 phototherapy, 1834 prevention of scarring, 1834 salicylic acid preparations, 1833 nursing management, 1834 pathophysiology, 1832 surgical management, 1834 Acoustic neuromas, 1957-1958, 2114 Acquired (adaptive) immunity, 989 Acquired bleeding disorders heparin-induced thrombocytopenia (HIT), 939-840 liver disease, 939 vitamin K deficiency, 939 Acquired immune deficiency syndrome (AIDS), 80, 534, 1007 epidemiology, 1008–1009 gerontologic considerations, 1009 Acrocyanosis, 844 Acromegaly, 1450 Acrosyndromes, 844 Actinic cheilitis, 1230t Active transport, 228 Activities of daily living (ADLs), 37, 143, 174 assessment of, 37 nursing process, 37-40

Acute abdomen appendicitis, 1298-1300 diverticular disease, 1300-1302 intestinal obstruction, 1302-1305 peritonitis, 1297-1298 Acute alcohol intoxication, 2205-2210 Acute bacterial rhinosinusitis (ABRS), 499 assessment and diagnostic findings, 499 clinical manifestations, 499 complications, 500 medical management, 500 nursing management, 500-501 symptoms of, 499 Acute compartment syndrome, 1162-1164, 1169 assessment and diagnostic findings, 1162-1163 medical management, 1163-1164 nursing management, 1164 Acute coronary syndrome (ACS), 726, 737 assessment and diagnostic findings, 738c ECG changes, 738-739 echocardiogram, 739 laboratory tests, 739-740 patient history, 738 cardiac rehabilitation, 741 clinical manifestations, 738 medical management emergent percutaneous coronary intervention, 740 inpatient management, 740-741 thrombolytic therapy, 740-741c nursing process, 742-745 pathophysiology, 737-738 Acute generalized exanthematous pustulosis (AGEP), 1058 Acute hemolytic reaction, 902 Acute/intermediate phase of burn, 1876 Acute intermittent peritoneal dialysis, 1587-1588 Acute kidney injury (AKI), 1564 assessment and diagnostic findings, 1567 categories, 1565 causes, 1566c classifications of, 1565 RIFLE, 1565t clinical manifestations, 1566 COVID-19 and, 1564-1565 medical management nutritional therapy, 1569 pharmacologic therapy, 1568–1569 nursing management, 1569-1570 in older adults, 1568 pathophysiology, 1565 phases, 1565-1566 prevention, 1567–1567c Acute liver failure (ALF), 1392-1393 Acute lung injury (ALI), 279, 282, 1876 Acute lymphocytic leukemia (ALL) clinical manifestations, 956-957 medical management, 957 nursing management, 957 nursing process, 959-962



Acute mastitis, 1711c Acute myeloid leukemia (AML), 951–955 assessment and diagnostic findings, 953 clinical manifestations, 953 complications of, 954-955 medical management, 953-954 nursing management, 955 Acute myocardial infarction assessment and diagnostic findings, 738c treatment guidelines, 740c Acute nephritic syndrome, 1558-1558f Acute otitis media (AOM), 1948-1949 Acute pain, 198 Acute pancreatitis affecting older adults, 1429 assessment and diagnostic findings, 1430 clinical manifestations, 1430 intensive care, 1431 medical management, 1431 placement of biliary drains, 1431 surgery, 1431 mortality rate, 1430c nursing management, 1432-1433 pain management, 1431 pathophysiology, 1429-1430 plan of nursing care, 1434c-1436c postacute management, 1431-1432 respiratory care, 1431 Acute pharyngitis assessment and diagnostic findings, 503-504 clinical manifestations, 503 medical management, 504 nursing management, 504 nutritional therapy, 504 pathophysiology, 503 signs and symptoms, 503 Acute pyelonephritis, 1610 Acute radiation syndrome (ARS), 2238-2239, 2239t Acute respiratory distress syndrome (ARDS), 262, 279, 279, 466, 466, 483, 542, 542, 571-573, 571f, 571t, 1876 among patients with COVID-19, 573-574 assessment and diagnostic findings, 572 clinical manifestations, 571-572 medical management nutritional support, 572 PEEP support, 572 pharmacologic treatment, 572 nursing management, 572-573 analgesia, 573 ventilator considerations, 572-573 pathophysiology, 571-571f risk factors, 571c Acute respiratory failure, 528f, 530-531, 556-571 clinical manifestations, 556 early signs, 556 medical management, 556 nursing management endotracheal intubation, 556-557 mechanical ventilation, 559-571 tracheotomy, 557-559 pathophysiology, 556 Acute rhinosinusitis, 499-501 Acute subdural hematoma (SDH), 2059 Acute strains, 1153 Acute tracheobronchitis clinical manifestations, 531 fungal infections, 530

medical management, 531 antibiotics, 531 antihistamines, 531 cool vapor therapy, 531 suctioning and bronchoscopy, 531 nursing management, 531 pathophysiology, 530-531 sputum culture, 530 viral infections, 530 Acute urticaria, 1059 Acute vaso-occlusive crisis, 920 Acute viral rhinosinusitis (AVRS) assessment and diagnostic findings, 499 clinical manifestations, 499 complications, 500 medical management, 500 nursing management, 500-501 pathogens associated with, 499 pathophysiology, 499 symptoms of, 499 ADA Amendments Act of 2008, 150 Adaptation, 98 Adaptive devices, 36 Addisonian crisis, 1477-1478, 1481 Addison's disease assessment and diagnostic findings, 1477 clinical manifestations, 1477 medical management, 1477 nursing management, 1477-1479 Adduction, 41c, 408, 1102f, 1130, 1130 A-delta fibers, 199, 201 Adenoiditis, 505-506 Adenoids, 463-464 Adenomatous polyposis gene (APC), 1325 Adenomyosis, 1694 Adenosine, 575, 677-678, 697, 703-704 Adenosine diphosphate receptor antagonists (P2Y₁₂), for angina, 735 Adenosine triphosphate (ATP), 106, 254, 274, 274, 1100, 1100–1101, 2033 Adherence, 57-58 definition, 57 factors affecting, 57-58 Adiposopathy, 1344 Adjunct medications for heart failure, 803 Adjuvant analgesic agents, 208 Adjuvant chemotherapy, 515, 1731-1732, 1732t Adjuvant hormonal therapy, 1733-1734, 1734t Adnexa, 1643 Adnexal palpation, 1652 Adolescents health promotion programs for, 66 nutritional assessment, 86 Adrenal cortex, 1474 Adrenalectomy, 1476, 1480-1481, 1483 Adrenal enzyme inhibitors, 1480 Adrenal functions, 231 Adrenal glands, 1474 Adrenaline, 1047, 1074, 1474 Adrenal medulla, 1474 Adrenergic agents, for allergic rhinitis, 1050-1051 Adrenocortical insufficiency. See Addison's disease Adrenocorticotropic hormone (ACTH), 100–101, 103, 105, 257, 1001, 1449-1451, 1474, 1477, 1479-1480, 2016, 2114 Adrenogenital syndrome, 1474

Adult children of African immigrants, cultural beliefs, perceptions, and practices of, 93c Adult-onset genetic conditions, testing and screening of, 127-128, 128t-129t nursing role in, 130 Adult (or Child) Protective Services, 186, 2212 Adults, health promotion programs for, 66-68, 67t Adult-type progressive TB, 547 Adult voiding dysfunction, 1611-1620 Advanced cardiovascular life support, 814 Advanced care planning, 375-376 Advance directives, 90-191, 278, 278 Advanced practice registered nurses (APRNs), 34 Adventitia, 818 Adventitious sounds, 482-483t Adverse drug effects, 1540 Advisory Committee on Immunization Practices (ACIP), 275, 1389, 1681-1682, 1752 Aerobacter aerogenes, 456 Aerosol delivery devices, 615t Aerosol masks, 614 Aerosols, 1820 Affordable Care Act (ACA), 132, 132, 150, 150, 151, 160, 160, 372, 372, 1641 Aflatoxin, 1405 Afrezza, 1500t African Americans, hypertension in, 866, 877c After-death care, 381 After-death rituals, 382-383, 385 Afterload, 656 Age/aging alcohol and drug misuse, 181 burn injury, 1867 cognitive aspects of, 178-179 coping patterns, 176 delirium and, 182 demographics of, 167 depression and, 181 with disability, 190 ethical and legal issues affecting, 190-191 gastrointestinal system and, 172-173 genitourinary system and, 172 health care costs of, 189-190 hospice and palliative care, 190 integumentary system and, 171-172 living arrangements, 176-178 musculoskeletal system and, 174 nervous system and, 174-175 nutritional health, 173 pharmacologic aspects of, 179-180 physical aspects of, 168-176 psychosocial aspects of, 176-178 reproductive system and, 172 respiratory system and, 171, 471t sensory system and, 175-176 sleep, 173-174 theories of, 168 Ageism, 176 Agency for Healthcare Research and Quality (AHRQ), 603 Age-related changes altered pharmacokinetics, 179, 180t cardiovascular changes, 169 cellular and extracellular changes, 168 gastric changes, 172-173 hearing loss, 175 mobility, 174 neurologic, 174-175



renal function, 172 respiratory efficiency, 171 risk of malnutrition, 173 senses of taste and smell, 172-173, 176 sexual activity, 172 skin changes, 171-172 sleep quality, 173 vision, 175 Age-related macular degeneration, 175, 1902, 1922-1923 Agglutination, 992 Agitation, reduction of, 185 Agnosia, 1982-1982t, 2033 Agonist-antagonist opioids, 209 Agonists, 209 Agranulocytes, 888f, 889 AIDS-related anorexia, 1025 AIDS-related lymphomas, 1023 Airborne bacteria, 422, 1588 Airborne precautions, 2151-2152c Air embolism, 267 Air pressure variances, 466 Air trapping, 616, 627 Airway clearance, 619-625 Airway edema, 633 Airway management, 420, 430, 507, 565, 2037 Airway obstruction, 2187–2189 assessment and diagnostic findings, 2187 clinical manifestations, 2187 management, 2187-2189 cricothyroidotomy, 2189 endotracheal intubation, 2188 establishing an airway, 2187–2189 maintaining ventilation, 2189 pathophysiology, 2187 signs and symptoms of, 2187 Airway pressure release ventilation (APRV), 562 Airway resistance, 466-466c Akathisia, 2129 Akinetic mutism, 1993 Alanine aminotransferase (ALT), 279, 1347, 1369 Alarm fatigue, 563-564, 675-677, 695 Alaryngeal communication, 517 Alberta Stroke Program Evaluation of Computed Tomography (ASPECT) score, 2036 Albuterol, 247, 297, 617t, 634, 635t-636t Alcohol abuse, 403 Alcohol consumption, diabetes and, 1496 Alcoholic cirrhosis, 1368, 1393 Alcoholics Anonymous, 1241, 1384, 1404, 1433 Alcohol withdrawal syndrome, 2210 Aldosterone, 230-231 Aldosterone antagonists, 800 Aldrete score, 442-443f Aldrete score form, 438, 442-443f Alefacept, for psoriasis, 1844 Alemtuzumab, 959 Alfentanil, 426t Alfuzosin, for BPH, 1754 Alginates, 1816-1817t calcium, 1818 Algorithm, use of, 9 Aliskiren, for hypertension, 874t Alkaline phosphatase (ALP), 1111, 1137, 1369, 1372, 1377, 1395, 1405-1406, 1791 Alkalizing agents, 261

Alkalosis, 243 metabolic, 244-245, 257-259, 261-262, 261-262 respiratory, 255, 263 Alkylating agents, 321t Alkylating agents, for multiple myeloma, 978t Alleles, 120, 123f Allergen desensitization, 1047 Allergen immunotherapy (AIT), 1052-1053 Allergens, 1039, 1069 Allergic disorders, 1045 allergic rhinitis, 1048-1054 anaphylaxis, 1046–1047 angioneurotic edema, 1059 assessment form, 1042-1044c atopic dermatitis, 1057 atopic diseases, 1045 cold urticaria, 1060–1061 contact dermatitis, 1056-1057 diagnostic evaluation, 1044 complete blood count with differential, 1044 eosinophil count, 1044 provocative testing, 1045 serum-specific IgE test, 1045 skin testing, 1044-1045, 1045f total serum IgE levels, 1044 drug hypersensitivity, 1057-1059 food allergy, 1061-1062 hereditary angioedema, 1060 latex allergy, 1062-1064 nonatopic disorders, 1045 urticaria, 1059-1060 Allergic reactions, during a transfusion, 903 Allergic rhinitis, 1048-1056 assessment and diagnostic findings, 1049 clinical manifestations, 1049 home care checklist, 1055c-1056c medical management, 1049-1052 avoidance therapy, 1049 immunotherapy, 1052-1054, 1053c pharmacologic therapy, 1049-1052, 1051t-1052t nursing process assessment, 1054 diagnosis, 1054 evaluation, 1055-1056 nursing interventions, 1054-1055 planning and goals, 1054 pathophysiology, 1049 Allergy, 998, 998, 1039, 1039 asthma and, 633 latex, 402, 405, 431, 431, 433, 643, 1062 - 1064to local anesthetics, 217 Alloantibodies, 926 Allodynia, 202 Allogeneic HSCT (AlloHSCT), 326, 326-327, 955, 957, 959, 963, 968, 977 Allogeneic vaccines, 331 Allograft, 779, 1147, 1156, 1164, 1164–1165 Allopurinol, 954, 1058, 1058–1059, 1090, 1622, 1848 Alogliptin, 1505t Alopecia, 318, 349, 978t, 1083, 1390, 1702, 1732-1733, 1800, 1811, 1811-1812 definition, 318, 327, 336 nursing interventions, 342c nursing management, 349 Alosetron, 1295

Alpha-adrenergic agonists, 1050 Alpha-adrenergic blockers for benign prostatic hyperplasia (BPH), 1753-1754 for pheochromocytoma, 1476 Alpha₁-antitrypsin deficiency, 603, 605, 607 Alpha cells, 1417, 1490, 1513 Alpha-fetoprotein (AFP), 928, 1217 in primary liver cancer, 1405 Alpha-glucosidase inhibitors, 1505t Alpha-interferon, in hepatitis B, 1389 Alphanate, 896 Alprostadil, 1749t, 1750 Alteplase (Activase, t-PA), 740 for venous thromboembolism, 849t Altered drug responses in older adults, 180t Altered level of consciousness (LOC) assessment and diagnostic findings, 1994 clinical manifestations, 1994 definition, 1993 description, 1994 management, 1994 nursing process, 1994-1999, 1996t pathophysiology, 1993-1994 Altered pharmacokinetics, 179 Altered skin integrity, 318 Altretamine, 321t Aluminum carbonate, 1473 Alveoli, 465 Alzheimer's disease (AD), 182–186 assessment and diagnostic findings, 184 balanced activity and rest, promotion of, 185-186 clinical manifestations, 183-184 cognitive function, improving, 184 communication in, improvement of, 185 community care, 186 death rate, 182 early-onset, 182 emotional support, 185 familial, 182-183 medical management, 184 nursing management, 184-186 nutrition, promotion of, 185 pathogenesis of, 183 physical safety in, promotion of, 185 prevalence of, 182 self-care activities in, promotion of, 185 socialization and intimacy needs, 185 transitional care, 186 Ambulation, 43–44 Ambulatory blood pressure measurement (ABPM), 869 Ambulatory electrocardiography, 675–676 Ambulatory surgeries, 397, 400, 410-411 Amenorrhea, 1657–1658 American Academy of Family Physicians (AAFP), 876 American Cancer Society (ACS), 1709 American College of Cardiology and American Heart Association (ACC/AHA) for ACE inhibitor, 802 classification of heart failure, 799t, 804 classification system for hypertension, 866-866t dosage of diuretic, 800 American College of Medical Genetics and Genomics, 132 American College of Obstetricians and Gynecologists (ACOG), 133



American College of Physicians (ACP), 876 American Geriatric Society (AGS), 218 American Joint Replacement Registry (AJRR), 1125 American Lung Association, 474 American Psychological Association (APA), 211 American Society for Pain Management Nursing (ASPMN), 378 American Society for Parenteral and Enteral Nutrition (ASPEN), 1246 American Society of Anesthesiologists (ASA), 407 Physical Classification System, 420 American Society of Clinical Oncology (ASCO), 320 Americans With Disabilities Act of 1990 (ADA), 142, 146, 148 Amine hormones, 1447 Aminoglycosides, 328 Amlodipine, 844 Ammonia conversion, 1366 Amoxicillin, 1269t Amphotericin B. 328 Amputation, 1193–1195 above-knee amputation (AKA), 1195 complications, 1195 home care checklist, 1201c level of, 1195 medical management, 1195-1196 nursing process, 1196-1202 rehabilitation, 1196 Amsler grid testing, 1902 Amylase, 1210 Amyloid precursor protein, 183 Amyotrophic lateral sclerosis, 2131-2132 Anabolic steroids, 2209t Anal fissure, 1334–1335 Anal fistula, 1334 Analgesic anticonvulsant therapy, 217 Analgesic medications co-analgesic agents, 216-218 dual-mechanism, 214 nonopioid, 208-209 opioid, 209-216 Anaphylactic shock, 296, 1046 medical management, 296-297 Anaphylactoid reaction, 1046 Anaphylaxis, 431, 1041, 1046–1047 clinical manifestations, 1046 common causes of, 1046c defining characteristics, 296 local or systemic reactions, 1046 medical management, 1047 nonallergenic, 1046 nursing management, 1047 pathophysiology, 1046 penicillin for, 1046 prevention, 1047 signs and symptoms of, 296 venom immunotherapy for, 1047 Anatomic stage group, 312 Ancestry of patients and families, genetic assessment, 132 Androgen deprivation therapy, 1760 Androgenic alopecia, 1811–1812 Androgens, 1474 Anemia, 802, 1570 aplastic, 916-917 assessment and diagnostic findings, 911 causes, 910-911, 911c

classification of, 910t clinical manifestations, 911 glucose-6-phosphate dehydrogenase (G-6-PD) deficiency, 926 hemolytic, 919 immune hemolytic, 926-927 of inflammation, 916 iron deficiency, 914–916 medical management, 911-912 gerontologic considerations, 911-912 megaloblastic, 917-919 nursing process, 912-914 assessment, 912 diagnosis, 912-913 evaluation, 913-914 nursing interventions, 913 planning and goals, 913 pathophysiology, 910-911 in renal disease, 916 severity of, 911 sickle cell, 919-925 symptoms, 911 thalassemias, 925-926 Anesthesia, 424 administration of, 426-428 approaches, 397 awareness, 430-431 complications associated with anaphylactic reaction, 431 hyperthermia, 432 hypothermia, 431-432 hypoxia, 431 nausea and vomiting, 431 epidural, 428-429 for eye, 1908 inhaled anesthetic agents, 425-426, 425t local, 430 multimodal, 428 peripheral nerve blocks (PNBs), 429 regional, 428 regional and local anesthetic agents, 429t spinal, 429 Anesthesiologist, 420 Aneuploidy, 124 Aneurysms, 825, 838-841 abdominal aortic, 840-841 artery, 841 etiologic classification of, 839c thoracic aortic, 839 Angina pectoris clinical manifestations, 733 gerontologic considerations, 733 home care, 737c intractable or refractory angina, 733c medical management antiplatelet medications, 735 beta-adrenergic blocking agents, 734 calcium channel blockers, 734-735 drugs, 733–734t nitroglycerin, 733 oxygen therapy, 735 nursing process, 735-737 pathophysiology, 732-733 silent ischemia, 733c stable angina, 733c unstable angina, 733c variant angina, 733c Angioedema, 1046, 1059 bradykinin-mediated, 1059–1060 hereditary, 1060

mast cell-mediated, 1059 regions involved in, 1059 Angiography, 825-826, 1902-1903 Angiomas, 1852 Angioneurotic edema, 1059 Angiotensin-converting enzyme (ACE) inhibitors, 472, 801, 1060, 2036 for hypertension, 871-872t Angiotensin receptor blockers (ARBs), 801 for hypertension, 871-872t Angiotensin receptor-neprilysin inhibitors (ARNIs), 802 Animal and human bites, 2200 Ankle-brachial index (ABI), 823 avoiding errors in, 824c range of pressure and ischemic manifestations, 824c Ankylosing spondylitis, 1088 Annuloplasty, 772 Anorectal abscess, 1334 Anorexia, 350, 1178 at end-of-life, 380-380t Anoscopy, 1224 Antagonists, 210 Anterior cord syndrome, 2071c Anterior cruciate ligament (ACL), 1156 Anterior pituitary gland, 1449–1450 Anthrax, 2232-2234 Antibacterial sulfonamides, 1058 Antibody, 990, 992 Anticentromere antibody (ACA), 1085 Anticholinergics, 634 Anticipatory grief, 384 Anti-citrullinated peptide antibody (ACPA), 1079, 1085 Anticoagulants, 803 for VTE, 847-849t Antidepressant co-analgesic medications, 217 Antidepressant therapy, for HIV infections, 1025 Antidiarrheal therapy, 1025 Antidiuretic hormone (ADH), 230, 232, 237, 241, 275, 1450, 1452, 1538 Anti-embolism stockings, 1186 Antigen, 990 Antigen-antibody binding, 992-993 Antigenic determinant, 992 Antigen-presenting cells (APCs), 308 Antigen recognition, 991-992 Antigens complete protein, 1039 functions of, 1039 low-molecular-weight substances, 1039 Antihistamine, 1040 for allergic rhinitis, 1051t Antihistamines, 903 for allergic rhinitis, 1049-1050 for anaphylactic reactions, 1047 for atopic dermatitis, 1057 Anti-infective medications, 1908–1909 Antimicrobial dressings, 1818 Antinuclear antibody (ANA), 1084 Antiphospholipid antibody syndrome, 946 Antiretroviral therapy (ART), 1007, 1010-1011, 1014, 1016-1018c agents, 1018t-1020t drug resistance, 1020-1021 Antithrombin deficiency, 945 Antithrombotic drugs, 700-701



Antithymocyte globulin (ATG), 963 Antithyroid medications (thionamides), 1463-1464 Anxiety, 441, 1177, 1268 at end-of-life, 380-381 in patients with HF, 807 Aortic dissection assessment and diagnostic findings, 842 clinical manifestations, 842 medical management, 842 nursing management, 842 pathophysiology, 841-842 Aortic regurgitation, 769 Aortic valve autografts, 774 Aortic valve stenosis, 769-770 Aortoiliac disease, 838 Aphasia, 2033 Apheresis, 895-896t Aphthous stomatitis, 1230t Aplastic anemia, 916-917 assessment and diagnostic findings, 916 clinical manifestations, 916 medical management, 916-917 nursing management, 917 pathophysiology, 916 Apoptosis, 304, 990 Appendicitis, 1298-1300 assessment and diagnostic findings, 1299 clinical manifestations, 1299 complications, 1299 gerontologic considerations, 1299 medical management, 1299-1300 nursing management, 1300 pathophysiology, 1299 Applied ethics, 25 Appraisal, 100 Apraxia, 2033 Area Agencies on Aging (AAAs), 189 Aromatase inhibitors, 1733 Aromatic antiepileptic drugs, 1058 Arrhythmias, 440-441, 691 adjunct modalities and management, 712-723 atrial, 697-704 conduction abnormalities, 708-710 junctional, 704-705 medications, 698t nursing process, 710-712 sinus node, 696-697 ventricular, 705-708 Arterial blood gas (ABG) studies, 487 Arterial disorders aneurysms, 838-841 aortic dissection, 841–842 aortoiliac disease, 838 arterial embolism and arterial thrombosis, 842-844 arteriosclerosis and atherosclerosis, 826-833 peripheral artery disease, 833-837 Raynaud phenomenon, 844 upper extremity arterial occlusive disease, 837-838 Arterial embolism, 842-844 Arterial pulses amplitude, 666-667 contour, 667 palpation of, 667 rate, 666 rhythm, 666 Arterial thrombosis, 842-844

Arterial ulcers, 855 Arteries, 818, 1970 Arterioles, 818 Arteriosclerosis, 826-833 Arteriovenous fistula (AVF), 1579 Arteriovenous graft, 1579-1580 Arteriovenous malformations, 2049 Arthritis psoriatic, 1088–1089 reactive, 1088 rheumatoid assessment and diagnostic findings, 1079 clinical manifestations, 1078-1079 medical management, 1079-1081 nursing management, 1081-1082 pathophysiology, 1078 septic, 1145 Arthrocentesis, 1111 Arthrography, 1110 of rotator cuff tears, 1154 Arthroplasty, 1124 total hip, 1126–1129c, 1130–1133 total knee, 1134 Arthropod-borne viruses, 2093 Arthroscopy, 1110–1111 Artificial larynx, 517 Arytenoid cartilages, 464 Ascites assessment and diagnostic findings, 1373 clinical manifestations, 1373 medical management, 1373-1374 bed rest, 1373 nutritional therapy, 1373 paracentesis, 1374 pharmacologic therapy, 1373 transjugular intrahepatic portosystemic shunt (TIPS), 1374 nursing management, 1374–1375 pathophysiology, 1372-1372f ASCVD Risk Estimator Plus, 870 Aspergillus, 328 Aspiration, 1244 fecal contamination and, 545 pathophysiology, 545 prevention, 545-546, 546c compensating for absent reflexes, 545-546 delayed emptying of stomach, 546 feeding tube placement, 546 prolonged ET intubation or tracheostomy, management of, 546 risk factors, 545c Aspiration pneumonia, 534, 545 Aspirin, 406, 735, 1217 Assessment of abdomen, 671-672 of allergy, 1042–1044c breast, 1709-1717 of cardiovascular system diseases, 665t health history, 657-664 physical assessment, 664-672 chest pain, 659t-660t chronic obstructive pulmonary disease (COPD), 607c comprehensive pain, 203–206 cultural, 91-94, 92c dermatologic disorders, 1802-1812 of ear, 1936-1943 of endocrine system, 1446-1449 of eye, 1897–1903

family history, 134 of female reproductive system, 1641-1652 findings in common respiratory disorders, 484t focused, 84 health history, 470-474 health of people with disability, 81c hematologic diagnosis, 891-892 of liver, 1365-1370 of lungs, 671 of male reproductive system, 1744-1747 mental status, 178c of nervous system, 1977-1984 of neutropenic fever in cancer patients, 356t nutritional, 85-91, 86t, 87c, 89t pain, 84 person's genetic and genomic health status, 134-136 preferred language for assessing goals of care, 375c preoperative, 402 pretransfusion, 900 psychosocial, 136-136c psychosocial factors related to respiratory function and disease, 474c of skin and extremities, 664-665 of stress, 104c symptoms at end-of-life, 376-377 in teaching-learning process, 61 Assisted living facilities, 177–178 Assisted reproductive technologies, 1667-1668 Assistive technology, 36 ambulating with, 44-45 nursing actions involved in using, 47t Association for Professionals in Infection Control and Epidemiology (APIC), 42.2 Association of Rehabilitation Nursing (ARN), 36 Asthma, 485t, 632 action plan, 640f acute exacerbations of, 633 allergy and, 633 assessment, 633-634 clinical manifestations, 633 complications, 634 continuing/transitional care, 641-642 deaths from, 632 diagnostic findings, 633-634 exacerbations, management of, 639 home care checklist, 641c immunoglobulin E (IgE), 633, 639 long-term medications for treatment, 635t-638t medical management, 634 long-acting control medications, 639 pharmacologic treatment, 634 quick-relief medications, 634-635t morbidity and mortality in, 633 nursing management, 641-642 pathophysiology, 632f, 633 peak flow monitoring, 639-641, 641c prevention, 634 promoting home/community-based/ transitional care, 641 quick-relief medications for treatment, 634-639, 635t smoking and, 633 stepwise approach for managing, 632f



Atelectasis, 466, 1178 acute, 527 assessment and diagnostic findings, 529 causes, 528 chronic, 527, 529 clinical manifestations, 529 consequences of, 528-529 goal of treatment, 530 management, 530 ICOUGHSM program, 530c SVN treatments with bronchodilator, 530 obstructive, 528 pathophysiology, 528-529, 528f in patients with chronic airway obstruction, 528 prevention, 529–530, 530c incentive spirometry, 529c Atheromas, 726 Atherosclerosis, 826–833 Atidiuretic hormone (ADH), 101 Atonic muscle, 1101 Atopic dermatitis, 1057 Atopic diseases, 1045 Atopic march, 1057 Atopy, 1039 Atrial fibrillation, 699-702 abnormal impulse formation, 699 assessment and diagnostic findings, 700 cardiac rhythm therapies, 702 characteristics, 700 classification system, 699c electrical cardioversion for, 701-702 left atrial appendage occlusion, 702-703 medical management antithrombotic drugs, 700-701 for cardioversion, 701 for controlling heart rate, 701 patterns, 699 Wolff-Parkinson-White (WPW) syndrome, 703 Atrial flutter characteristics, 703 medical management, 703-704 signs and symptoms, 703 Atrial natriuretic peptide (ANP), 232 Atrioventricular (AV) node, 653 Atrioventricular nodal reentry tachycardia, 704-705 Atrioventricular valves, 653 Atrophic vaginitis, 1678t Atrophy, 105, 1101 Atypical hyperplasia, 1719 Audiometry, 1941–1942 Auditory brain stem response (ABR) audiometry, 1942 Auditory changes, age-related, 175 Augmentation mammoplasty, 1739 Aural rehabilitation, 1958-1961 Auricle, 1936 Auscultation, 85, 1215-1216 Auscultation procedure, 670 Autografts, 774-775, 1164, 1882-1883 Autoimmune disorders, 998 Autoimmunity, 1068–1069 Autologous blood donation, 898 Autologous HSCT (AuHSCT), 977 Autolytic débridement, 1817 Autonomic nervous system, 1973 Autonomic neuropathies, 1524–1524 Autosomal dominant inheritance, 121-122, 122t Autosomal recessive inheritance, 122t, 123

Autosomes, 119 Avascular necrosis, 1124 Avascular necrosis of bone (AVN), 1165 Avoidance therapy, 1049 Avulsion, 1158f Axon, 1967 Azathioprine, 1308 Azotemia, 1559

В

Babinski reflex, 1984 Bacille Calmette-Guérin (BCG), 329, 1627 Bacillus anthracis, 2146 Baclofen, 2042, 2097 Bacteremia, 291, 536, 786, 1021, 1394, 1591, 2154, 2167 definition of, 2154 Bacteria carcinogenesis and, 304-305 gram-negative, 336 gram-positive, 336 Bacterial infection, biologic spectrum, 2149f Bacterial peritonitis, cirrhosis and, 1394 Bacterial vaginosis, 1678–1679, 1678t, 1685 clinical manifestations, 1679 medical management, 1679 risk factors, 1678 Bacteriuria, 1543t, 1548, 1599, 1606-1610 Bad breath. See Halitosis BAERs. See Brainstem auditory evoked responses BAHA. See Bone-anchored hearing aid BAL (bioartificial liver), 1393 Balanced suspension traction, 1174, 1174f Ball-and-socket joints, 1100 Balloon sign test, 1107f Balloon tamponade, for variceal bleeding, 1377–1379 Balloon valvuloplasty, 771, 771f, 772, 773, 775 Ballottement technique, 1107, 1107f Bandages. See also Dressings drainage-soaked, 446 sterile gauze, 452 Band cells, 889 Bargaining, stages of grief, 384 Bariatric surgery, 914, 917, 1136, 1354 and bile reflux, 1358 bowel/gastric outlet obstruction after, 1359 and dietary guidelines, 1358c dumping syndrome and, 1358-1359 and dysphagia, 1359 hemorrhage after, 1358 nursing process, 1355-1360 anastomotic leaks and, 1357 anxiety reduction, 1357 assessment, 1355 body image changes, 1357-1358 bowel habits maintenance, 1358 complications management, 1358-1359 continuing and transitional care, 1360 diagnosis, 1355 dietary restrictions, 1355 evaluation, 1360 fluid volume balance, 1357 infection prevention, 1355 nursing interventions, 1355-1360 nutritional status, 1357 pain relief, 1355 patient education, 1358 planning and goals, 1355

selection criteria for, 1354, 1354c type of procedures, 1354-1355, 1356f and venous thromboembolism, 1358 Baroreceptors, 232, 655 Barrel chest, 477, 606 Barrett esophagus (BE), 1257 assessment and diagnostic findings, 1257 clinical manifestations, 1257 Gastroesophageal reflux disease (GERD), 1257 management, 1257 Barthel Index, 37, 2047 Bartholin cyst, 1691 Bartholin glands, 1641, 1677, 1698 Basal cell carcinoma (BCC), 1852-1855, 1853f Basal ganglia, 1969, 1977, 2095-2096 Basal insulin, 1498, 1500 Basal metabolic rate, 107, 297, 749, 1451, 1453, 1474 Baseline body temperature, for older adults, 188 Basophils, 890, 989, 1039 Battery-powered pulse generator, 2125-2126 B cells. See B lymphocytes BCG Live, 1627 BE. See Barrett esophagus Beau lines, 1809 Beclomethasone, 1483t Beclomethasone dipropionate, 617t, 635t Bed rest in ascites, 1373 hepatitis A and, 1386-1387 Behavioral therapy, for urinary incontinence, 1613 Belatacept, 1598t Belimumab, for systemic lupus erythematosus, 1084 Bell palsy, 2107t, 2108 Below-knee amputation (BKA), 1195 Benazepril, for hypertension, 872t Beneficence, 25c Benign bone tumors, 1145-1146 Benign, definition of, 303, 304 Benign paroxysmal positional vertigo, 1954-1957 Benign proliferative breast disease, 1719 atypical hyperplasia, 1719 lobular carcinoma in situ, 1719 Benign prostatic hyperplasia (BPH), 1540, 1541t, 1753-1755. See also Prostate surgery assessment and diagnostic findings, 1754 clinical manifestations, 1754 medical management, 1754-1755 minimally invasive therapy, 1755 pathophysiology, 1753-1754 pharmacologic treatment, 1754 surgical resection of prostate gland, 1755 Benign skin tumors actinic keratoses, 1851-1852 angiomas, 1852 cysts, 1851 dermatofibroma, 1852 keloids, 1852 moles, 1852 seborrheic keratoses, 1851–1852 Von Recklinghausen disease, 1852 warts, 1852 Benson relaxation response, 65, 111, 112, 112c Benzodiazepines, 214, 281, 1381, 1382, 1733, 1884, 2017 for alcohol withdrawal syndrome, 2210 Benzphetamine, for obesity, 1350t



Bereavement definition of, 384, 385 loss and, 385 Beta-adrenergic blockers, 2095 Beta2-agonists, 616 long-acting, 616 short-acting, 616 Beta-blockers for heart failure, 799t, 800 for hypertension, 880 for hyperthyroidism, 1464t, 1465 for pheochromocytoma, 1476 for variceal bleeding, 1377 Beta cells, 1447 Beta-human chorionic gonadotropin (beta-hCG), 1771 Betamethasone, 1483t Beta-2 microglobulin, 975 Betaxolol, for hypertension, 873t Bethanechol for gastroesophageal reflux disease (GERD), 1258t for neurogenic bladder, 1617 Bicarbonate deficit, 1556t Bicarbonate excess, 1556t Biceps reflex, 1982 Bilateral pelvic lymphadenectomy, for cervical cancer, 1696c Bile, 1365 formation, 1366 Bile acid sequestrants, 731t Bile reflux bariatric surgery and, 1359 gastric surgery and, 1281 Bilevel positive airway pressure (BiPAP), 511 Biliary cirrhosis, 1399. See also Cirrhosis Biliary colic, gallstone and, 1420 Biliary disorders, 1416-1443 Biliopancreatic diversion with duodenal switch, 1354 Bilirubin, 1366 excretion of, 1366 Billroth I procedure, 1274t, 1278-1279 Billroth II procedure, 1275t, 1278–1279 Bimanual palpation, 1651 Binocular vision, 1917, 1924 Bioavailability, 1367 Biochemical assessment, 88 Biochemical mediators, 281, 290, 329 Biofeedback, 111, 1289, 1292 Biologic response modifier (BRM). See also Immunomodulators monoclonal antibodies, 330-331 nonspecific, 329-330 **Biologic** therapies for inflammatory bowel disease, 1305 for psoriasis, 1821 Biomarkers, cardiac, 672 Bioprostheses, 774 Biopsy bone, 1111 liver, 1369 lung, 492 skin, 1813 types of core needle aspiration, 313 excisional, 313 fine-needle aspiration, 313 incisional, 313 needle, 313 sentinel lymph node, 313

Biot's respiration patterns, 477, 479t Birds, reservoir for virus, 2174 Bisacodyl, 1290t Bismuth subsalicylate, for gastritis, 1269t Bisoprolol for heart failure, 800t for hypertension, 873t Bisphosphonates, in Paget disease, 1141 Bites animal, 2200 mosquito, 2200-2202 spiders, 2202 tick, 2202 Black widow spider bites, 2202 Bladder cancer, 1626-1627 assessment and diagnostic findings, 1626-1627 clinical manifestations, 1626 pharmacologic therapy, 1627 radiation therapy, 1627 risk factors, 1626c surgical management, 1627 Bladder compliance, 1540 Bladder distention, 454, 671-672 Bladder emptying, 1540 Bladder retraining, 1614c Bladder training, 1998, 2084 Bladder trauma, 1625–1626 Bladder ultrasonography, 1545, 1549 Blast cells, 889 Blast injury, explosive devices, types of, 2057 Bleeding, after liver transplantation, 1409–1410 Bleeding disorders, 930 clinical manifestations, 931, 931f medical management, 931 nursing management, 931-932 risk factors, 931c Bleomycin, 321t, 324 Blindness, 1903 Blistering diseases, 1846-1847 bullous pemphigoid, 1846 care of patient with, 1847-1848 dermatitis herpetiformis, 1847 pemphigus vulgaris, 1846 Stevens-Johnson syndrome, 1848–1851 toxic epidermal necrolysis, 1848-1851 Blood, 885-890 cells, 887-890 erythrocytes (red blood cells), 887 leukocytes (white blood cells), 889-890 platelets (thrombocytes), 890 exposure to, 432 function of, 889-890 plasma and plasma proteins, 890 Blood-brain barrier (BBR), 332, 424, 1050, 1393, 1971, 2012, 2089-2091, 2093, 2095, 2117 Blood donation, 897-898 autologous donation, 898 blood processing after, 899 complications of, 899 directed donations, 898 hemodilution, 898-899 intraoperative blood salvage, 898 standard donation, 898 Blood flow, 820 Blood gas analysis, 264 assessment of, 265c measurements, 607 Blood glucose monitoring, 1480

Blood pressure autoregulation of, 1539 intra-arterial monitoring, 684, 686-687 measurement of, 870 postural changes, 664 systemic arterial, 665 Blood transfusion. See Transfusion Blood urea nitrogen (BUN) hypovolemia and, 233 laboratory testing, 230 reference range, 673t Blunt trauma, 1625, 2193 assessment, 590 diagnostic findings, 590 medical management, 590 pathophysiology, 589-590 B lymphocytes, 885, 889, 930, 958, 992 role of, 1039 BMI. See Body mass index BNP. See Brain natriuretic peptide Body fluids amount of, 225-226 composition of, 225-226 exposure to, 423-424 gains and losses, routes of, 228-229, 228t regulation of, 226-227 status of, evaluation of, 229-230 Body mass index (BMI), 65, 71, 81, 86-88, 158, 177, 319, 400, 518, 696, 730, 1080, 1089, 1134, 1311, 1345, 1347t calculation of, 86t definition of, 71 nutritional assessment and, 85-86 Body temperature, maintenance of, 762 Boerhaave syndrome, 1255, 1256 Bolus feedings, 1245, 1247, 1885 Bone-anchored hearing aid (BAHA), 1960 Bone densitometry, 1110 Bone integrity, assessment of, 1106-1107 Bone marrow, 885-891, 894, 895f aspiration and biopsy, 894-895, 895f failure, 916 Bone mineral density (BMD), 130, 934, 1085 Bones, 1104 blood supply, 1124 cells, 1098 flat, 1098 formation, 1098 healing, 1099 irregular, 1097 long, 1097, 1097f maintenance, 1098-1099 periosteum, 1098 resorption, 1098 short, 1097 Bone scan, 1110 and blood studies, 1114c Bone tumors, 1145–1148, 1148c assessment and diagnostic findings, 1146-1147 benign, 1145-1146 clinical manifestations, 1146 malignant, 1146 medical management, 1147 metastatic, 1146 nursing management, 1147-1148 pathophysiology, 1146 Borderline tumors, 1701 Bortezomib, 977 Botulinum toxin injections in achalasia, 1254 in anal fissures, 1334-1335



Bowel function, promotion of, 454 Bowel habits, change in, 1214 Bowel preparation, preoperative, 398 Bowel training programs, 1292 Bowman capsule, 1536 Boxer's fracture, 1181 BPH. See Benign prostatic hyperplasia Braces, 1123, 1167-1168 home care checklist, 1170c immobilized lower extremity, 1171 immobilized upper extremity, 1170-1171 nursing management of patient, 1171 Brachial plexus block, 429 Brachioradialis reflex, 1983 Brachytherapy, 1697 for breast cancer, 1731 for cervical cancer, 1697 definition of, 317-318 delivery of, 317 high-dose radiation, 317 interstitial implants, 317 low-dose radiation, 317 for prostate cancer, 1756, 1760 for vaginal cancers, 1700 Bracketing, 12 Bradykinesia, 2123 Bradykinin, 1041 Bradypnea patterns, 479t Brain abscesses, 2091–2092 anatomy of, 1994, 2033 arterial blood supply, 1970 circulation, 1970-1971 protection of, 1969 Brain death definition of, 1977 description, 1977 Brain Injury Association of America, 2066 Brain natriuretic peptide (BNP), 232, 572, 921 Brain stem, 1957 Brainstem auditory evoked responses (BAERs), 1990 Brain tumors, 2113 classification of, 2113c sites, 2115f Branch retinal vein occlusion (BRVO), 1922 Bravo pH monitoring system, 1225 BRCA1 and BRCA2, 1720 Breakthrough pain (BTP), 198 Breast anatomy of, 1709, 1710f assessment, 1709-1712 health history, 1709 physical assessment, 1709-1712 diagnostic evaluation, 1712 breast self-examination, 1712-1713, 1714c contrast mammography, 1713 magnetic resonance imaging, 1715 mammography, 1713, 1715f ultrasonography, 1713–1715 female breast examination, 1709-1712 abnormal breast findings on inspection, 1710, 1711c inspection, 1710 palpation, 1710-1712 lymphatic drainage of, 1722f male breast examination, 1712-1713 obesity on, effect of, 1712 percutaneous biopsy, 1715, 1715t core needle biopsy, 1716 fine-needle aspiration, 1716

MRI-guided core biopsy, 1716 stereotactic core biopsy, 1716 ultrasound-guided core biopsy, 1716 prosthesis, 1737 reconstruction, 1735–1736 latissimus dorsi flap, 1736f nipple-areola reconstruction, 1737 with tissue expander, 1735, 1736f transverse rectus abdominal myocutaneous (TRAM) flap, 1736, 1736f surgical biopsy, 1716 excisional biopsy, 1716 incisional biopsy, 1716 nursing management, 1718 wire needle localization, 1716 tail of Spence, 1709, 1710f Tanner stages of development, 1709 Breast cancer, 122, 125, 129t, 1719 adjuvant chemotherapy for, 1731-1732 chemotherapy regimens, 1732 dose-dense chemotherapy, 1732 hematopoietic growth factors, selfadministration of, 1733c indications for, 1732t nursing management, 1732, 1732t side effects of, 1732 assessment and diagnostic findings, 1722 clinical manifestations, 1722 ductal carcinoma in situ, 1719 genetic testing, implications of, 1737 hormonal therapy for, 1733-1734 incidence of, 1719 invasive cancer, 1720 infiltrating ductal carcinoma, 1720 infiltrating lobular carcinoma, 1720 inflammatory carcinoma, 1720 medullary carcinoma, 1720 mucinous carcinoma, 1720 Paget disease, 1720 tubular ductal carcinoma, 1720 in men, 1739 nursing process, 1723-1725 assessment, 1725 body image, positive, 1726 diagnosis, 1725 evaluation, 1730 hematoma formation and, 1727-1728 infection and, 1728 lymphedema and, 1726-1727 pain management, 1725-1726 patient preparation, 1725 planning and goals, 1725 positive adjustment and coping, 1726 postoperative nursing interventions, 1726-1730 postoperative sensations and, 1726 preoperative nursing interventions, 1725 sexual function, improving, 1728 in older women, 1738 patient education drainage management at home, 1728c exercise after breast surgery, 1729c home care checklist, 1728c pregnancy and, 1727-1738 prevention strategies, 1721 chemoprevention, 1721 long-term surveillance, 1721 prophylactic mastectomy, 1722 prognosis, 1722–1723, 1723c protective factors, 1720

quality of life and survivorship, 1738 radiation therapy for, 1730-1731 breast-conservation treatment and, 1731c nursing management, 1731 side effects of, 1731 reconstructive surgery after mastectomy, 1737 recurrent and metastatic, treatment of, 1735 risk factors for, 1720, 1721t staging, 1722 surgical management, 1723, 1723t breast conservation treatment, 1723 modified radical mastectomy, 1723 sentinel lymph node biopsy, 1723 total mastectomy, 1723 targeted therapies for, 1734 women with disability and, 1738–1739 Breast conservation treatment, 1723 Breast disorders benign proliferative breast disease, 1719 atypical hyperplasia, 1719 lobular carcinoma in situ, 1719 breast masses, 1718t breast pain, 1718 cancer of breast, 1719-1739 (See also Breast cancer) cystosarcoma phyllodes, 1719 cvsts, 1718 fat necrosis, 1719 fibroadenomas, 1718t, 1719 fissure, 1717 intraductal papilloma, 1719 lactational abscess, 1717-1718 mastitis, 1717 nipple discharge, 1717 superficial thrombophlebitis of breast, 1719 Breast reconstruction surgery. See Mammoplasty Breast self-examination (BSE), 1712-1713, 1714c Breathing airway patency and, 1872 assessment of, 470-483 ataxic, 479t deep, 418 diaphragmatic, 409c exercises, 645 patterns, 477 retraining, 616 Breath sounds, 482, 482t Breath tests, 1217 Brentuximab vedotin, 974 Bristol Stool Form Scale (BSFS), 1294f Bromocriptine, 1667c Bronchi, 472 Bronchiectasis, 631 assessment/diagnostic findings, 631 clinical manifestations, 631 cystic fibrosis (CF), 603 medical management, 631 nursing management, 643 pathophysiology, 631 Bronchioles, 465 Bronchitis, 484t Bronchoconstriction, 565, 1872 Bronchodilators, 607, 614 Bronchophony, 482 Bronchoplastic resection, 581c Bronchopulmonary infections, 621c, 629 Bronchoscopic lung volume reduction therapies, 618 Bronchoscopy



complications of, 491 definition of, 490 endoscopic, 490, 490f nursing interventions, 490 procedure, 490-491 Bronchospasm, airway clearance, 614 Brown recluse spider bites, 2202 Brudzinski sign, 2089 Bruit, 820 Brush biopsy, 1552 Brushing, teeth, 1232 BRVO. See Branch retinal vein occlusion BSE. See Breast self-examination BSFS. See Bristol Stool Form Scale B-type natriuretic peptide (BNP), 795 Buck's extension traction, 1174-1175, 1174f Budd-Chiari syndrome, 1380 Budesonide, 500t, 617t, 635t, 637t Bulbar paralysis, 2105, 2107t Bullae, 1835, 1846 Bullectomy, 618 Bullous impetigo, 1835 Bullous pemphigoid, 1846-1847 Bumetanide, for hypertension, 873t BUN. See Blood urea nitrogen Bundle of His, 691, 692f Bundles, of care, 9 Bupivacaine, 207, 217, 429t Bupropion, 181, 608 Buried bumper syndrome, 1251 Burn care, 1873t Burn centers, 1868c Burns acute/intermediate phase, 1876 age, 1867 complications, 1888t depth of, 1867-1868 electrical, 1870c extent of, 1868-1869 first-degree, 1867-1868 fourth-degree, 1868, 1868f home care checklist, 1891c incidence, 1865-1866 infection prevention, 1876 management of, 1865-1892 memories of pain after, 1884 ocular, 1908 outpatient care, 1891 overview, 1865-1873 pain management, 1883-1884 pathophysiology, 1869-1873 prevention of, 1866-1867, 1866c rehabilitation, 1887 second-degree, 1867-1868 severity, 1867-1869 shock and, 1870 supporting patient and family processes, 1886 survival and recovery, outlook for, 1867 third-degree, 1868, 1868f topical antibacterial therapy for, 1880 wound cleaning, 1880 wound dressing, 1880-1881 Bursa, 1100 Bursitis, 1117 Busulfan, 321t, 324 Butane honey oil (BHO), 2205

С

CAGE (Cutting down, Annoyance by criticism, Guilty feeling, and Eye-openers), 80 Calcium alginates, 1818 Calcium channel blockers, 734-735, 844 for hypertension, 871–872t Calcium channel blocking anticonvulsants, 201 Calcium imbalances, 247-251, 248t hypercalcemia, 250-251 hypocalcemia, 248-250 Calcium level calculating corrected serum, 249c in kidney disease, 1570-1571 normal adult total serum, 247-248 normal ionized, 248 Calcium stones, 1622 Calculous cholecystitis, 1418 Calicivirus, 2165 Call for Action-Nurses Lead and Transform Palliative Care, 369 Callus, 1120 Caloric distribution carbohydrates, 1494 fats, 1494 fiber, 1494 protein, 1494 Caloric requirements, in diabetes, 1494 Campylobacter infections, 2165 Canavan disease, 133 Cancellous bone, 1097 Cancer alopecia and, 318, 349 assessment of neutropenic fever in patients, 356t bacteria and, 304 benign (noncancerous) and malignant (cancerous) cells, 303-303t biopsy methods excisional, 313 fine-needle aspiration (FNA), 313 incisional, 313 needle, 313 sentinel lymph node biopsy (SLNB), 313 of bladder, 1626-1627 body image, improvement of, 354 breast, 354c, 1720-1739 clinical manifestations, 1722 diagnosis, 1722 genetic testing, 1737 male, 1740 nursing management, 1723-1725, 1731-1733, 1735 pregnancy and, 1737-1738 prevention strategies, 1721-1722 prognosis, 1722–1723, 1723c radiation therapy, 1730-1731 staging, 1722 surgery, 1723, 1725-1730 systemic treatments, 1731-1735 types, 1719-1720 care in oncologic emergencies, 360-363, 360t-362t care trajectory, 302f of cervix assessment and diagnostic findings, 1696 clinical manifestations, 1695-1696 medical management, 1696-1697 chemotherapy, 319-326 chimeric antigen receptor (CAR) T-cell therapy, 332 complementary approaches to, 335 complications in

Calcitonin, 1453

infection, 355-357 septic shock, 357 thrombocytopenia, 357 COVID-19 considerations, 335–336, 2227 degree of anaplasia, 303-304 diagnostic evaluation, 309-312, 310t-311t DNA viruses and, 304 epidemiology of, 302-303 of esophagus assessment and diagnostic findings, 1261 clinical manifestations, 1260-1261 medical management, 1261 nursing management, 1261-1263 pathophysiology, 1260 of fallopian tubes, 1700 fatigue in, 352-352c gastric, 1277-1283 assessment and diagnostic findings, 1278 chemotherapy, 1279 clinical manifestations, 1278 complications in, 1279 gerontologic considerations, 1280 home care checklist, 1282 medical management, 1278-1280 nursing process, 1280-1283 pathophysiology, 1278 prognosis for patients with, 1278 radiation therapy, 1279-1280 risk factors, 1278 surgical management, 1278-1279 targeted therapies, 1279 uncertainty and care needs in, 1282c genetic mutations, 303 genetics concepts and oncologic disorders, 305c grief, assistance during, 354-355 health disparities, 303 hematopoietic stem cell transplantation for, 326-329 allogenic, 326-327 autologous, 328 care after treatment, 329 nursing management, 328-329 immune system and, 307-308 immunotherapy, 329-332, 996 incidence and death rates, 303 integrative health care, 335 of larynx, 514 assessment and diagnostic findings, 515 classification, 515 clinical manifestations, 515 goals of treatment, 515 medical management, 515-517 prognosis, 515 radiation therapy, 517 risk factors, 514c speech therapy, 517 surgical management, 515-517 of liver liver metastases, 1405-1407 primary liver tumors, 1404–1405 lung assessment and diagnostic findings, 579-580 chemotherapy, 587 classification and staging, 577-578 clinical manifestations, 579 complications, 587-588 immunotherapy, 587 medical management, 580 nursing management, 580-585, 588



Cancer (continued) palliative care, 587 pathophysiology, 577 radiation therapy, 585 risk factors, 578-579 surgical management, 580 nursing care of patients, 337c-350c nutrition and physical activity for prevention of, 309c nutrition management, 350-351 of oral cavity and pharynx assessment and diagnostic findings, 1236 clinical manifestations, 1235 HPV vaccine, 1236 medical management, 1236 nursing management, 1236 pathophysiology, 1235 of ovary, 1700-1702 assessment and diagnostic findings, 1701 clinical manifestations, 1701 epidemiology, 1700-1701 medical management, 1701-1702 nursing management, 1702 pathophysiology, 1701 pharmacologic therapy, 1701-1702 stages, 1701c pain in, 351-352, 352t of pancreas, 1438-1440 assessment and diagnostic findings, 1439 clinical manifestations, 1439 medical management, 1439-1440 nursing management, 1440 pathophysiology of, 303-308 of penis, 1775–1776 preparing patients for self-care, 357-358c prevalence in older adults, 358-359, 359t primary prevention, 308 of prostate clinical manifestations, 1755 diagnosis, 1755-1756 medical management, 1756-1769 psychosocial distress management, 355 radiation therapy, 315-319 brachytherapy, 317-318 dosage, 316-317 external, 317 GammaKnifeTM, 317 high-dose radiation (HDR), 317-318 image-guided (IGRT), 317 intensity-modulated (IMRT), 317 internal, 317-318 ionizing, 316 low-dose radiation (LDR), 317-318 nursing management, 318-319 protecting caregivers, 319 proton therapy, 317 systemic, 318 systemic side effects, 318 toxicity associated with, 318 renal, 1562-1564 risk evaluation, 308 role of genetics in, 308 secondary prevention, 308 sexuality-based issues, 354 skin, 1853c skin lesions in, 350 suppressor T lymphocytes, overexpression of. 308 surgical management, 312-315 mastectomy, 314 nursing management, 315

palliative, 314-315, 315t prophylactic or risk reduction, 314 reconstructive, 315 salvage, 313-314 survivorship, 359-360, 359t targeted therapies, 332-335 tertiary prevention, 309 testicular, 1771-1774 thyroid, 1467-1470 tissue integrity, maintaining, 336-350 by tissue of origin, 306t TNM classification system, 312c tumor-associated antigens (TAAs) and, 308 tumor staging and grading, 309-312 of uterus (endometrium), 1697-1698 of vagina, 1700 of vulva, 1698-1700 clinical manifestations, 1698 home, community-based, and transitional care, 1699-1700 medical management, 1698 nursing management, 1698-1700 postoperative care, 1698-1699 Cancer-related anorexia-cachexia syndrome (CACS), 350-351 Candida auris, 2155 Candida (yeast) infection, 328 Candidiasis, 1022, 1230t, 1678t clinical manifestations, 1677-1678 medical management, 1678 Cannabidiol (CBD), 80 Cannulated screw fixation, 1185f Capillaries, 819 Capillary filtration and reabsorption, 820 Capsule colonoscopy, 1223 Carbon dioxide transport, 470 Carbonic acid deficit, 263 Carbonic acid excess, 262-263 Carbon monoxide poisoning, 2203-2204 Carboplatin, 1701 Carboxyhemoglobin, 1872 Carbuncles, 1836 Carcinogenesis chemical agents, 305-306 etiology, 304-307 genetics/familial factors and, 306-307 hormonal agents, 307 life style factors, 307 molecular process, 304 during progression, 304 during promotion, 304 physical factors, 304-305 Carcinogens, 304 Cardiac action potential, 654 Cardiac arrest, 1047 clinical manifestations, 813 Cardiac autonomic nervous systems (CANS), 699 Cardiac biomarker analysis, 672 Cardiac catheterization, 681-683 left heart, 681-682 nursing responsibilities, 682-683 right heart, 681 self-management, 683c Cardiac conduction system, 653 Cardiac cycle, 655 Cardiac electrophysiology, 653-655 Cardiac hemodynamics, 655-656 Cardiac implantable electronic devices, 676 Cardiac muscle cells, 777

Cardiac output, 275, 759-760 heart rate, effect of, 655 stroke volume, effect of, 655–656 Cardiac rehabilitation, 741 Cardiac resynchronization therapy (CRT), 778, 804 Cardiac rhythm therapies, 702 Cardiac sphincter, 1252 Cardiac stress testing, 677-678 Cardiac surgery, 751t-752t care of patient after, 755–758 home care checklist, 763c intraoperative management, 753 nursing care, 755c-758c patient assessment, 754, 759 postoperative care, 753-763 adequate gas exchange, ensuring, 760 cardiac output, ensuring, 760 fluid and electrolyte balance, promotion, 760 monitoring of complications, 759-760 pain control, 761 risk of delirium, 760-761c self-care management, 762-763 tissue perfusion, maintenance, 761-762 Cardiac tamponade, 597, 811-812 Cardiogenic shock, 811 antiarrhythmic medications for, 289 assessment and diagnostic findings, 288 clinical manifestations, 287 diuretics for, 289 dobutamine therapy, 288 dopamine therapy, 289 fluid administration in, 288, 290 hemodynamic monitoring in, 288, 290 intra-aortic balloon counterpulsation in, maintaining, 289f, 290 IV nitroglycerin therapy, 289 mechanical assistive devices in, 289 medical management, 288 nursing management, 289-290 oxygenation in, 288 pain control, 288 pathophysiology, 287-287f safety and comfort in, 290 vasoactive agents for, 289 vasoactive medication therapy, 288 Cardiomyopathy arrhythmogenic right ventricular cardiomyopathy/dysplasia, 778 assessment and diagnostic findings, 778 congestive heart failure, 777f dilated, 776 home care checklist, 784 hypertrophic, 776-777 medical management, 778 nursing process, 782-784 pathophysiology, 775-778 restrictive, 777-778 surgical management, 778-782 heart transplantation, 779-780, 779f left ventricular outflow tract surgery, 779 total artificial hearts, 782 unclassified, 778 ventricular assist devices, 780-781 Cardiopulmonary bypass (CPB) system, 289, 749-750, 762 Cardiopulmonary resuscitation (CPR), 297, 813, 1047



follow-up monitoring and care, 815 medications used, 814t Cardiovascular alterations, in burn injury, 1870-1871 Cardiovascular disorders, 661c Cardiovascular effects of shock, 279 Cardiovascular status, in surgical intervention, 404-405 Cardiovascular system assessment health history, 657-664 physical, 664-672 diagnostic studies of conditions cardiac catheterization, 681-683 cardiac stress testing, 677-678 chest x-ray, 674 CT scanning, 679 echocardiography, 680-681 electrocardiography, 674-677 electrophysiology study (EPS), 683 fluoroscopy, 674 hemodynamic monitoring, 683-688 laboratory tests, 672-674 Magnetic resonance angiography, 679-680 radionuclide imaging, 678-679 Cardioversion, 712-713, 713c electrical, 713-714 Carpal tunnel syndrome, 1118 Carriers, 123 testing, 127t Cartilage, 1097 Cartilaginous rings, 464 Cascade screening, 126, 130 Case management, 35 Case managers, 35, 53 Casts, 1166 fiberglass, 1166-1167 hip spica, 1166 long arm, 1166 long leg, 1166 plaster, 1167 short arm, 1166 short leg, 1166 shoulder spica, 1166 walking, 1166 Cataracts assessment and diagnostic findings, 1915 clinical manifestations, 1915 medical management, 1915–1917 nursing management, 1917–1918 pathophysiology, 1914 risk factors, 1915c Catecholamines, 100 Catheter ablation therapy, 702 Catheter-associated urinary tract infections (CAUTI), 414, 1605-1606, 1618 Catheterization, 1617 Ceiling effect, 211 Celiac disease assessment and diagnostic findings, 1296 clinical manifestations, 1296 medical management, 1297 nursing management, 1297 pathophysiology, 1295-1296 Cell cycle, 316f, 319 Cell cycle-specific agents, 319 Cell division, 120 Cellular adaptation, 105-106

Cellular effects of shock, 274-275f Cellular healing, 109 Cellular immune response, 993 Cellular injury, 106-108 Cellular response to injury, 108-109 Cellulitis clinical manifestations, 861 medical management, 861 nursing management, 861-862 pathophysiology, 861 Centers for Disease Control and Prevention (CDC), 79, 159 Centers for Medicare and Medicaid Services (CMS), 399 Center to Advance Palliative Care (CAPC), 371 Central retinal artery occlusion, 1922 Central cord syndrome, 2071c Central cvanosis, 529 Central line-associated bloodstream infections (CLABSI), 283-284c, 414, 1315, 2155 Central retinal vein occlusions (CRVOs), 1921-1922 Central sensitization, 202 Central venous access devices (CVADs), 1314 Central venous pressure (CVP), 278, 283 Cerebellum, 1969 Cerebral angiography, 1987-1988 Cerebral circulation, 1970 Cerebral hypoxia, 2049 Cerebral metastases, 2118 Cerebrospinal fluid (CSF), 1970, 2004 Cerebrum, 1968-1969 Certified registered nurse anesthetist (CRNA), 399, 417, 420, 430, 438-439 Certolizumab, 1308 Cerumen impaction, 1946–1947 Cervical biopsy, 1653 Cervical cap, 1662 Cervical palpation, 1651 Cervicitis, 1678t Cetirizine, 500 Chancre, 1230t Cheilitis, 1834 Chelation therapy, 964-965 Chemical agents, 107 Chemical burns, 2204 of esophagus, 1256-1257 Chemical mediators, 1040 bradykinin, 1041 eosinophil chemotactic factor of anaphylaxis, 1041 histamine, 1040-1040t of hypersensitivity, 1040t leukotrienes, 1041 platelet-activating factor, 1041 prostaglandins, 1041 serotonin, 1041 Chemical weapons, 2234-2237 Chemoradiation (CRT), 1236 Chemoreceptors, 275 Chemotherapy, 319-326, 2117 administration of dosage, 320 extravasation range, 320 hypersensitivity reactions (HSRs), 320-322 for AIDS-related peripheral or systemic lymphoma, 1025 antineoplastic agents, 321t for bladder cancer, 1627

for breast cancer, 1731-1732, 1732t chemotherapeutic agents, 319-320 cognitive changes, management of, 326 fatigue, management of, 326 gastric cancer, 1279 for KS, 1025 liver cancer, 1405–1406 for lung cancer, 587 for multiple myeloma, 978t nursing management, 325-326 for ovarian cancer, 1701 protecting caregivers, 326 safety of healthcare providers, 327c toxicity associated with cardiopulmonary system, 323-324 cognitive impairment, 324 fatigue, 324 gastrointestinal system, 322-323 hematopoietic system, 323 neurologic system, 324 renal system, 323 reproductive system, 324 Chenodeoxycholic acid (chenodiol or CDCA), 1422 Chest auscultation, 483 configuration, 477 pain, 473, 477, 658 assessment, 659t-660t percussion, 626 trauma blunt trauma, 589-592 cardiac tamponade, 597 penetrating trauma, 592-593 pneumothorax, 593-597 subcutaneous emphysema, 597–598 tumors lung cancer (bronchogenic carcinoma), 577-588 tumors of mediastinum, 588-589 vibration, 627 x-rays, 488, 674 Chest drainage system, 595-597, 596f comparison, 595t dry suction water-seal systems, 597 dry suction with a one-way mechanical valve, 597 water seal system, 596 Chest physiotherapy (CPT), 529, 543, 552, 588, 624, 631, 2103 Chief complaint, 75 Childhood illnesses, 75 Chimeric antigen receptor (CAR) T-cell therapy, 332 Chlamydia, 1684 Chlamydia pneumoniae, 920 Chlamydia trachomatis, 2169 Chlorhexidine, 1172 Chloride channel activator, 1290t Chloride imbalance, 257t hyperchloremia, 258 hypochloremia, 257-258 Cholecystectomy, 1422 Cholecystitis, 1418 Cholecystokinin (CCK), 1345 Cholecystostomy laparoscopic, 1424-1425 percutaneous, 1425-1426 small-incision, 1425 surgical, 1425 Choledochostomy, 1425



Cholelithiasis, 1418-1426 assessment and diagnostic findings, 1420-1420t abdominal x-ray, 1421 cholescintigraphy, 1421 endoscopic retrograde cholangiopancreatography (ERCP), 1421-1422 oral cholecystography, 1421 percutaneous transhepatic cholangiography (PTC), 1422 radionuclide imaging, 1421 ultrasonography, 1421 clinical manifestations jaundice, 1420 pain and biliary colic, 1420 urine and stool color, changes in, 1420 vitamin deficiency, 1420 medical management, 1422 dissolving gallstones, 1423 extracorporeal shock wave lithotripsy (ESWL), 1424 intracorporeal lithotripsy, 1423-1424 nutritional and supportive therapy, 1422 pharmacologic therapy, 1422-1423 stone removal by instrumentation, 1423 pathophysiology cholesterol stones, 1419 pigment stones, 1419 risk factors, 1419c surgical intervention cholecystectomy, 1425 choledochostomy, 1425 gerontologic considerations, 1426 laparoscopic cholecystectomy, 1424–1425 nursing process, 1426-1428 percutaneous cholecystostomy, 1425-1426 preoperative measures, 1424 small-incision cholecystectomy, 1425 Cholescintigraphy, 1421 Cholesterol, 672 Chordae tendineae, 766 Chromosomal differences, 124 Chromosomes, 119 Chronic bronchitis, 484t, 603-604 Chronic diseases, 155 causes of, 157-159 course of, 160 deaths, 157-158 definition, 155, 157 effect on quality of life, 155-156 facts about multiple chronic conditions (MCC), 156c health care costs, 155, 160 health disparities and, 156-157 major behaviors as causes of, 158 management of, 157 misconceptions about, 158t nonmodifiable factors, 158 patient education to prevent, 159 prevalence of, 157-159 prevention of, 159 progression of, 160 psychological and emotional reactions of patients, 157 risk factors, 159 therapeutic regimens, 160 Chronic gastric ulcers, 1271 Chronic gastritis, 1267 Chronic glomerulonephritis, 1560–1561

Chronic illness collaborative process management of, 160 continuing and transitional care, 162-163 day-to-day management of, 160 definition, 155 development of, 160 ethical issues, 160 family life and, 160 implications of managing, 161 lifestyle factors causing, 158 living with uncertainty, 161 nursing care of patients with, 162-163 psychological and social issues, 159 self-management of, 160 Chronic invasive fungal sinusitis, 501 Chronic kidney disease (CKD), 1555–1556 assessment and diagnostic findings, 1557 clinical manifestations, 1557 medical management, 1557 in older adults, 1557 pathophysiology, 1556 stages of, 1556–1557, 1557c Chronic lymphocytic leukemia (CLL) clinical manifestations, 958 medical management, 959 nursing management, 959 pathophysiology, 958 veterans considerations, 957 Chronic multisymptom illness (CMI), 161 Chronic myeloid leukemia (CML) clinical manifestations, 955 medical management, 955-956 nursing management, 956 risk factors associated with lower adherence to oral therapy for, 956t Chronic obstructive pulmonary disease (COPD), 262, 474, 484t, 534, 796, 964, 999 age difference, 605 airflow limitation in, 603 airway clearance, achieving, 619, 624-627 arterial blood gas measurements in, 607 assessing patients with, 607c assessment and diagnostic findings, 606-607 breathing retraining, 627-628, 628c clinical manifestations, 606 complications, 608 deaths from, 603 exercise tolerance, improving, 628-629 genetic risk factors, 605 grades, 607-608t home, community-based, or transitional care, 629 inflammatory and structural changes, 603 lifestyle modifications, 608, 630 medical management, 608-619 exacerbations, 616-617 nutritional therapy, 618-619 oxygen therapy, 608-614, 610t-612t, 630c palliative care, 619 pharmacologic agents, 608, 614-616 pulmonary rehabilitation, 618-619 risk reduction, 608 smoking cessation, 608 surgical management, 617-618 monitoring and managing potential complications, 629 nursing management, 619-631, 620c-624c pathophysiology, 603-605

risk factors, 605-606 self-management, 628-631 systemic or extrapulmonary manifestations of, 606 Chronic or persistent pain, 198 Chronic pancreatitis, 1433–1436 assessment and diagnostic findings, 1437 clinical manifestations, 1436-1437 medical management nonsurgical approaches, 1437 surgical approaches, 1437-1438 Chronic pelvic pain, 1694 Chronic pharyngitis atrophic, 504 chronic granular, 504 clinical manifestations, 504-505 hypertrophic, 504 medical management, 505 nursing management, 505 Chronic pyelonephritis, 1610-1611 Chronic respiratory acidosis, 262-263 Chronic rhinosinusitis assessment and diagnostic findings, 501-502 clinical manifestations of, 501 complications, 502 medical management, 502 nursing management, 502-503 pathophysiology, 501 prevalence of, 501 surgical intervention, 502 Chronic subdural hematoma (SDH), 2059 Chronic sialadenitis, 1235 Chronic strains, 1153 Chyle leak, 1243 Chyme, 1210-1211 Cimetidine, 1269t C1 inhibitor (C1INH) deficiency, 1060 CircAid, 854 Circulating nurse (or circulator), 419-420 Circulatory impairment, 1175 Circulatory insufficiency, in vascular disease, 821 Circulatory needs of tissues, 819 Circumcision, 1777 Cisgender, 1781 Clarithromycin, 1269t Clavicle fractures, 1178-1179 Cleansing of colon, 1223 Clinical nurse leader (CNL), 35-36 Clone, 958 Clonus, 1108, 1983-1984 Closed fracture, 1157 Closed reduction, 1159-1160 Clostridium difficile (C. difficile) colitis, 1247 Clostridium difficile infection, 1308, 2154 Clotting, 269, 891 Clotting cascade, 274 Clubbing of the fingers, 475 Co-analgesic agents, 216-218 antidepressant, 217 for burn injuries, 217 gabapentin, 217 gerontologic considerations, 217-218 ketamine, 217 lidocaine patch, 216-217 liposomal formulations, 217 local anesthetics, 216-217 membrane stabilizer anticonvulsant medications, 217 pregabalin, 217 serotonin and norepinephrine reuptake inhibitors (SNRIs), 217



Codeine, 214 Cognitive appraisal, 100 Cognitive coping strategies, 410 Cognitive-motivational-relational theory, 100 Colds and cold sores, 498c Cold therapy, 1171 Cold urticaria, 1060-1061 Collaborative problems, 16 Collagen dressings, 1818 Colloid solutions, 227, 282 Colon cancer, 125 Colonic function, 1212 Colonic transit studies, 1221 Colonization, 2148 of GI tract, 1212 Colonoscopy, 1222–1223 Colony-stimulating factors, 995 Colorectal cancer, 1324 assessment and diagnostic findings, 1326 clinical manifestations, 1326 complications, 1326 gerontologic considerations, 1326 medical management, 1327-1329 adjuvant therapy, 1328–1329 surgery, 1327-1328 nursing process, 1330-1333 pathophysiology, 1325-1326 prevention, 1327 Colorectal tumors, 125 Color vision testing, 1902 Colposcopy, 1653 CoLyte, 1223 Coma, 1993 Comedones, 1834 Comfort-function goal, 204 Comminuted fracture, 1157-1158f Commissurotomy, 771-772 Communication techniques, therapeutic, 15t genetic and genomic information, 138 in palliative care, 373-374, 374t with people who have disabilities, 148c-149c Community, 56 Community-acquired pneumonia (CAP), 531-532 causes, 532 incidence rate, 532 need for hospitalization, 531 Community and transitional services, 2184 Community-based palliative care, 372 Compensatory processes, 104 Compensatory stage of shock, 276 Complementary and alternative medicine, 77-78 Complement system, 993-994 Complex genetic conditions, 124 Complex regional pain syndrome (CRPS), 1165-1166 Compliance, 466 Composite dressings, 1818 Comprehensive Addiction and Recovery Act of 2016, 212 Compression, 1158f Compression hip screw, 1185f Compression therapy, 853-855 Computed tomography (CT) scanning, 109, 488–489, 1109, 1655, 1985–1986 of abdomen, 825 of abdominal organs and structures, 1219-1220 cardiac, 679 of chest, 921 kidney and urinary tract, 1549

of lymphedematous arm or leg, 825 multidetector (MDCT), 825 of rotator cuff tears, 1154 Concentrated (fluorinated) corticosteroids, 1820 Concomitant hyperthyroidism, 1247 Concomitant lactose intolerance, 1247 Concussion, 2060 Conduction, 691 Conduction abnormalities, 708-710, 779 first-degree AV block, 708-708f medical management, 710 second-degree AV block, 709-709f third-degree AV block, 709-710, 710f Conductive keratoplasty, 1920 Cone biopsy, 1653 Confidentiality, 27-28, 147 Confidentiality of genetic and genomic information, 132 Confusion Assessment Method (CAM)-ICU, 281 Congestive heart failure, 797-798 Conjunctivitis allergic, 1928-1929 assessment and diagnostic findings, 1927 bacterial, 1927-1928 clinical manifestations, 1927 toxic, 1928-1929 viral, 1927–1929 Consolidation, 533 Constancy, 98 Constipation, 1178, 1248t assessment and diagnostic findings, 1288 clinical manifestations, 1288 complications, 1288 definition, 1287 gerontologic considerations, 1288-1289 medical management, 1289 nursing management, 1289 pathophysiology, 1287-1288 Contact dermatitis, 1056-1057, 1230t assessment and diagnostic findings, 1056-1057 clinical manifestations, 1056 symptoms of, 1056 types, testing, and treatment of, 1056t Contact layers, 1818 Continent ileostomy, 1310 Continuing and transitional care, 48-49 in Addison's disease, 1478-1479 of adults with hip fractures, 1186 after bariatric surgery, 1360 after cardiac surgery, 763 after gallbladder surgery, 1428 after gender reassignment surgery, 1792-1793 after ileal conduit surgery, 1630 after kidney surgery, 1595-1596 after kidney transplantation, 1600 after liver transplantation, 1412 after ostomy surgery, 1324 after surgery, 444, 458 after THA, 1133 after urinary diversion surgery, 1635 of angina patients, 736-737 assessment and diagnostic findings, 1479-1480 of asthma patients, 641-642 of bone tumor patient, 1148 of cancer patients, 358 chronic illness management, 162-163 of chronic liver disease patient, 1404

clinical manifestations, 1479 of colorectal cancer patient, 1333 of COPD patients, 631 corticosteroid therapy, 1484 of Cushing's syndrome patient, 1481–1482 detection of metastases, 1564 of diabetes patients, 1512, 1530 enteral feedings, 1249 eye prosthesis, 1932 of gastric cancer patient, 1283 of gastritis patient, 1270 of gastrostomy or jejunostomy patient, 1252 of HBV patient, 1390 of hepatic encephalopathy patient, 1383 home infusion therapies, 269-270 of hyperthyroidism patients, 1467 of hypothyroidism patients, 1460-1461 of kidney disease patient, 1577, 1583 of liver cancer patient, 1407 of lung abscess patients, 552 medical management, 1480 of multiple myeloma patients, 980-981 neobladder management, 1632 of oral cancer patient, 1238 of pancreatic cancer patients, 1440, 1442 parenteral nutrition support, 1318 of patients with chronic sophageal conditions, 1259 of patients with disability, 154-155 of patient undergoing neck dissection, 1244 of patient with a cast, 1170 of patient with anorectal disorders, 1336 of patient with ascites, 1375 of patient with spinal cord tumors, 2122 of peptic ulcer disease patient, 1277 in peritoneal dialysis, 1589-1590 in primary glomerular diseases, 1559-1560 of pulmonary embolism patients, 853 of rheumatoid arthritis patient, 1082 from shock and sepsis, 298 through community resources and referrals, 53 in uterine prolapse, 1690-1691 Continuing care retirement communities (CCRCs), 177-178 Continuous ambulatory peritoneal dialysis (CAPD), 1586, 1588, 1591 Continuous cardiac monitors, 676 Continuous central venous oximetry monitoring, 278 Continuous cyclic peritoneal dialysis (CCPD), 1588 Continuous ECG monitoring, 674-675 Continuous glucose monitoring (CGM) system, 1499-1500 Continuous passive motion devices (CPMs), 1134 Continuous positive airway pressure (CPAP), 662,804 Continuous renal replacement therapy, 1583-1584 Continuous venovenous hemodialysis (CVVHD), 1584 Continuous venovenous hemofiltration (CVVH), 1584 Contraception abstinence, 1660 coitus interruptus, 1663 contraindications, 1658 emergency, 1663-1664 fertility awareness-based methods, 1663



Contraception (continued) hormonal, 1660-1661 injectable contraceptives, 1661-1662 mechanical barriers cervical cap, 1662 diaphragm, 1662 female condom, 1662 male condom, 1662-1663 spermicides, 1662 nursing management, 1664 oral contraceptives, 1661 postcoital IUD insertion, 1664 sterilization, 1660 transdermal, 1661 vaginal, 1661 Contractility, 656 Contracture, 1107 Contracture of fingers and wrist, 1171 Contrast-induced nephropathy (CIN), 681, 1220 Contrast mammography, 1713 Contrast phlebography, 826 Contrast-sensitivity testing, 1904 Contusions, 1153 Coping enhancement, 111 Coping with stressful event, 100, 103 Core needle biopsy, 1716 Corn, 1120 Corneal dystrophies, 1918 Corneal surgeries, 1918-1919 Coronary arteries, 653 Coronary artery bypass graft (CABG) alternative technique, 750 complications, 750 major indications for, 748 nursing management, 750-763 patient eligibility, 748 traditional, 749-750 vein commonly used for, 748 Coronary artery disease (CAD), 726 age difference, 732 clinical manifestations, 727 gender difference, 732 pathophysiology, 726 prevention of cessation of tobacco use, 730-731 controlling cholesterol level, 728-730 diabetes control, 732 diet recommendations, 730 hypertension management, 731-732 medications, 730 physical activity, 730 risk factors, 727-728c symptoms and complications, 727 Coronary artery stent, 746-747 Coronary atherosclerosis, 726 development of, 729f Coronavirus disease 2019 (COVID-19) pandemic, 532, 2151-2152, 2155, . 2181, 2183–2184, 2186, 2220–2222, 2224, 2226-2227 ACE2 cellular surface receptors, 875-876 Acute kidney injury (AKI) and, 1564-1565 Acute respiratory distress syndrome (ARDS) in, 573–574 cancer and, 335-336 clinical manifestations, 540, 2172 complications, 542 contact dermatitis and, 1841–1842 delivery of enteral nutrition to patients, 1246 dermatologic manifestations, 1838

diabetes and, 1489 diagnosis of, 540 fatality rates, 542 hemodialysis (HD) and, 1580 kidney transplantation and, 1598-1599 medical management, 540-542, 2172-2173 nursing management, 2173 obesity as risk factor, 1352 palliative and end-of-life care and, 388 pathophysiology, 2172 personal protective equipment (PPE), 2153c, 2227-2229, 2228c relationship between vitamin D and, 1135 risk factors, 2172 stroke and, 2032 use of ACE inhibitors or ARBs, 875-876 vaccines for, 2173 venous thromboembolism (VTE) and, 845 viral transmission, 540 Corpus luteum, 1643 Cortical bone, 1097 Corticosteroid nasal sprays for allergic rhinitis, 1050 Corticosteroids, 1446 for allergic rhinitis, 1052 for anaphylactic reactions, 1047 for asthma, 639 for bronchial obstruction, 1484 for dermatologic disorders, 1484 dosage, 1484 in eye infections, 1484 for inflammatory bowel disease (IBD), 1308 nursing management of, 1484-1485f for polymyositis, 1087 for septic shock, 1484 side effects, 1483 for systemic lupus erythematosus (SLE), 1084 tapering of dosage, 1484 therapeutic uses of, 1483-1484 topical, 1820 Cosmetic procedures, 1860 Cough, 471-473, 671 CPR team, 814 Crackles, 671 Cranial nerve disorders, 2106-2110 Cranial nerves, 1972–1972t C-reactive protein, 674, 1710 C-reactive protein (CRP), 728 Creams, 1819-1820 Creatinine, 1539 Crepitus, 1106, 1159 CREST syndrome, 1086 Creutzfeldt-Jakob disease assessment and diagnostic findings, 2094 clinical manifestations, 2094 medical management, 2094 nursing management, 2094 pathophysiology, 2093-2094 Cricoid cartilage, 464 Cricothyroidotomy, 2189 Critical-care nurses, moral distress in, 26c Critical-care nursing, 36 Critical incident stress management (CISM), 2183 Critical thinkers, 11 Critical thinking, 10-12 components of, 11-12 decision making and, 12 in nursing process, 12 rationality and insight, 11

Crohn's disease, 1309, 1334 assessment and diagnostic findings, 1307 clinical manifestations, 1306-1307 comparison with ulcerative colitis, 1306t complications, 1307 pathophysiology, 1305 Cruciate ligament injury, 1156 Crush injuries, 2195 Crutch gaits, 46c Cryosurgery, 1854 Cryotherapy, 1653 Cryptococcal meningitis, 1024-1025 Cryptococcus neoformans, 1024 Crystallized intelligence, 179 Crystalloid solutions, 227, 282 CT pulmonary angiography (CTPA), 489 C-type natriuretic peptide (CNP), 232 Cultural assessment, 91-94, 92c Cultural diversity, 73 surgery and, 418-419 Cultural diversity, in health care and nursing, 7 Culturally competent care, 73 Culturally sensitive care, at end-of-life, 382-383, 383c Culture competence, 73 deaf, 1941 definition, 72 ethnic, 72 views and beliefs, menstruation, 1656 Cultures (screening), 488 Cushing's disease, 1451 Cushing's syndrome, 1450 nursing process, 1480-1482 Cyanosis, 475-476, 1804 CyberKnifeTM, 317 Cyclo-oxygenase (COX), 199, 201 Cyclosporine, 1308 Cystic fibrosis (CF), 123 assessment and diagnostic findings, 644 chronic respiratory inflammation and infections of, 644 medical management of bacterial infections, 644 CFTR modulators, 645 of chronic infections, 644 nebulized and IV antibiotics, 645 oral antibiotic therapies, 644 nonpulmonary manifestations, 644 nursing management, 645 pathophysiology, 643-644 pulmonary manifestations, 644 Cystic fibrosis transmembrane conductance regulator (CFTR), 643-645 Cystine stones, 1622 Cystitis, 1605 Cystocele, 1687 Cystography, 1551 Cystosarcoma phyllodes, 1719 Cvsts breast, 1712, 1718 of skin, 1851 Cytochrome P450 (CYP) genes, 131 Cytokine release syndrome (CRS), 322 Cytokines, 274, 308, 1099 of innate and adaptive immunity, 994t stress reduction and effect on inflammatory, 1001c - 1002cCytologic test for cancer (pap smear), 1652-1653 Cytomegalovirus (CMV), 532, 959, 1021




Cytomegalovirus retinitis, 1025, 1932–1933 Cytoreductive therapy, 966 Cytosine (C), 119–119f Cytotoxic hypersensitivity, 1041 Cytotoxic T cells (killer T cells), 993

D

Dabigatran, 849t, 851 Dacarbazine, 321t Dactinomycin, 321t Dalteparin, 661 Danazol, 927 Dandruff, 421 Dantrolene, 2084 Dapagliflozin, 1506t Dapoxetine, 1752 Dapsone for acne vulgaris, 1832 for dermatitis herpetiformis, 1847 Daratumumab, 977 Darbepoetin, 1733 Darunavir (DRV), 1019t Dasatinib, 955 Daughter cells, 120 Daunorubicin, 321t, 953 Dawn phenomenon, 1502 Deafness, 1944 Débridement, 856 autolytic, 856 biologic, 856 chemical, 856 definition of, 856 description of, 856 enzymatic, 856 surgical, 856 ultrasonic, 856 Debulking, 313 Decerebration, 2001 Decitabine, 963 Decompression, 1249 Decongestants, 1050 Decontamination, 229 Decortications, 2001 Deep breathing, 408 Deep inferior epigastric perforator flap (DIEP), 1737 Defecography, 1225 Defibrillation, definition of, 707 Defibrillator, 712 Degenerative disorders, 2122-2126 Degenerative joint disease, 1233. See also Osteoarthritis (OA) Degradation, 1069 Dehiscence, definition of, 456 Dehvdration, 681 Delayed complications, 1164-1165 Delayed union, 1164 Delirium, 1985 Delirium tremens, 2210 Dementia, 2017 Demyelination, 2094 Dengue fever, 2229t Denosumab, 1138t Dental plaque and caries, 1229 contributing factors, 1229 prevention of, 1232 diet, 1232 fluoridation, 1232 mouth care, 1232 pit and fissure sealants, 1232 treatment for, 1232

Dentition, preoperative assessments, 403 Denture care, 1215c Deontologic/formalist theory, 25 Deoxyribonucleic acid (DNA), 119 definition of, 119 structure of, 119f Department of Health and Human Service (HHS), 2219 Department of Homeland Security, 2219 Depolarization, 654 Depressed skull fractures, 2056 Depression, 663 Dermabrasion, 1860 Dermagraft, 857 Dermatitis, definition of, 1819 Dermatitis herpetiformis, 1296 Dermatofibroma, 1852 Dermatologic problems, 1691 Dermatomyositis, 1086 Dermatophyte infections, 1813 Dermatosis, 1821 Dermis, skin, 1800 Desaturate, 614 Desflurane, 425t Desipramine, 217 Desloratadine, 1051t Desmopressin, 935 Desquamation, 1237 Desquamative inflammatory vaginitis, 1679 Destination therapy, 804 Detrusor hyperactivity, 188 Developmental disabilities, 142 Dexamethasone, 957 Dexlansoprazole, for gastroesophageal reflux disease (GERD), 1258t Dexrazoxane, 324 Diabetes, 1488 clinical manifestations, 1523 complications of, 1523 diabetic neuropathy, 1523 foot and leg problems, 1525-1526 hyperglycemic hyperosmolar syndrome, 1491, 1516–1519 long-term, 1519 macrovascular complications, 1519 microvascular, 1520 home, community-based, and transitional care, 1522 cystic fibrosis (CF)-related, 644 patient education, 1522 nutritional therapy, 1494 caloric distribution, 1494 caloric requirements, 1494 dietary concerns, 1496 food classification systems, 1494-1495 food exchange system, 1494 Diabetes Control and Complications Trial Research Group (DCCT), 1492 Diabetes insipidus (DI) assessment and diagnostic findings, 1451 clinical manifestations, 1451 medical management, 1452 nursing management, 1452 Diabetes patient education programs, 1507 Diabetes Prevention Program Outcomes Study, 1491 Diabetic dermopathy, 1812 Diabetic diarrhea, 1525 Diabetic ketoacidosis (DKA), 1490-1491 assessment and diagnostic findings, 1492 clinical features of, 1483

and hyperglycemic hyperosmolar syndrome, 1516 and hypokalemia, 1518 management of, 1485 electrolyte balance, 1518 reversing acidosis, 1516 Diabetic neuropathy, 1523 Diabetic osteomyelitis, 1142 Diabetic retinopathy, 1520 Diagnosis, in nursing process, 16 choosing nursing diagnosis, 16 collaborative problems, 16 nursing diagnoses, 16 Diagnostic peritoneal lavage (DPL), 2194 Dialysate, 1578 magnesium-free, 254 Dialysis, 1583 Dialyzer, 1578 Diaphragm, 1662 Diaphragmatic breathing, 409c Diaphragmatic excursion, 481 Diaphysis, 1097 Diarrhea, 1289 acute, 1289 assessment and diagnostic findings, 1291 chronic, 1289 clinical manifestations, 1291 complications, 1291 exudative, 1291 infectious, 1291 malabsorptive, 1291 medical management, 1291 nursing management, 1291-1292 osmotic, 1291 pathophysiology, 1290-1291 persistent, 1289 secretory, 1291 Diarthrosis joints, 1099–1100 Diastole, 691 Diastolic blood pressure (DBP), 731 Diastolic heart failure, 796. See also Heart failure (HF) Diazepam (Valium), 426t DIC. See Disseminated intravascular coagulation Diclofenac, 208 Diclofenac sodium gel, 1080 Dicloxacillin, 1835 Dicyclomine, 1295 Didanosine (ddl), 1018t Dietary Approaches to Stop Hypertension (DASH) diet, 871t Diethylpropion, for obesity, 1350t Diethyltoluamide (DEET), 2093 Differentiation, stem cells, 885 Diffuse connective tissue disease, 1078 Diffuse esophageal spasm (DES), 1253-1254 Digestion, 1210 Digestive enzymes and secretions, 1211t Digitalis, for heart failure, 800t Digital mammography, for breast screening, 1713 Digital rectal examination (DRE), 1545 Digoxin, for heart failure, 800t Dihydrotestosterone (DHT), 1753 Dilated cardiomyopathy (DCM), 775 Dilation and curettage (D&C), 1653 Diltiazem, for angina, 734t Dimenhydrinate, 441t Dipeptidyl peptidase-4 (DPP-4) inhibitors, 1505t Diphenhydramine, 215





Diplopia, 1915 Dipyridamole, 677 Direct-acting oral anticoagulants, for atrial fibrillation, 701 Dirty bomb, 2231 Disability, 141-163 categories of, 142 disabling disorders versus, 144-145 federal legislation, 146-149 models of, 144 prevalence of, 142 types of, 142-144 Disarticulation, 1195 Disaster Medical Assistance Teams (DMAT), 2219 Disaster Mortuary Operational Response Teams (DMORT), 2220t Disease Activity Score-28, 1079 Disease, definition of, 97 Disease-modifying antirheumatic drugs (DMARDs), 1069 Disease transmission, prevention of, 2094 Dislocation, 1191 Dissection, 829 Disseminated intravascular coagulation (DIC), 280 Dissolution therapy, for gallstones, 1416 Distal interphalangeal (DIP) joint, 1123 Distributive justice, 25 Distributive shock, 291 Disuse syndrome, 1169 Diuresis, 1538 Diverticular disease, 1300-1302 Diverticulitis, 1287 Diverticulosis, 1300 Diverticulum, 1300 DKA. See Diabetic ketoacidosis DMARDs. See Disease-modifying antirheumatic drugs DNP. See D-type natriuretic peptide Dobutamine, 678 Docetaxel, 321t Docusate, 1290t Dofetilide, for atrial fibrillation, 701 Dolutegravir (DTG), 1020t Dominant genetic disorders, 122f Doppler techniques, 680 Dornase alfa, 645 Dorsal recumbent position, 434 Dorsiflexion, 41c Dose-dense chemotherapy, 1732 Double-cuffed tube, 558f Double effect, 25 Douche, 1679 Doxazosin, 874t Doxorubicin, 321t Doxycycline, 1334 Dromotropy, 691 Dronabinol, 1026 Drone, 2205 Droplet precautions, 2151 Drug abuse, 2205 Drug-induced hepatitis, 1392 Drug interactions, surgical issues, 406t Drug metabolism, in liver, 1367 Drug overdose, emergency management in, 2206t-2209t Drug use, preoperative assessments, 402 Dry bites, 2200 Dry eye, 1926 Dryness of mouth. See Xerostomia

Dry powder inhaler, 615t Dry suction water seal systems, 595t d-Tubocurarin, 427t D-type natriuretic peptide (DNP), 232 Dual-energy x-ray absorptiometry (DEXA), 1110 Dubin-Johnson syndrome, 1372 Duchenne muscular dystrophy, 2132 Ductal carcinoma in situ (DCIS), 1719 Dulaglutide, 1505t Duloxetine, 217 Dumping syndrome, 1358 Duodenal ulcers, 1225 Duodenum, 1171 Duplex ultrasonography, 840 Dupuytren disease, 1118 Dutasteride, for benign prostatic hyperplasia (BPH), 1754 DVT. See Deep vein thrombosis Dwarfism, 1450 Dysarthria, 2033 Dyschezia, 1693 Dysfunctional uterine bleeding, 1658 Dyskinesias, 2124 Guillain-Barré syndrome and, 2103 Parkinson disease, 2124 Dyslipidemia, 780 Dysmenorrhea assessment and diagnostic findings, 1657 management, 1657 primary, 1657 secondary, 1657 Dyspareunia, 1658 Dyspepsia, 1213 Dysphagia, 2101 Dysphonia, 2101 definition of, 2101 Dysplasia, 1257 Dyspnea on exertion (DOE), 796 Dysuria, 1542

E

Ear anatomy, 1936–1937 function of balance and equilibrium, 1938 hearing, 1938 sound conduction, 1938 Eastern equine, 2093 encephalitis, 2093 fungal, 2093 herpes simplex virus, 2092 La Crosse, 2093 St. Louis, 2093 West Nile virus, 2093 Ebola virus, 2146t EBPs. See Evidence-based practices EBRT. See External-beam radiation therapy Ecchymoses, 1809 Eccrine sweat glands, 1801 Echocardiography, 678 nursing interventions, 680 procedure, 680 stress testing, 677 transesophageal, 680 transthoracic, 680 Ecstasy. See 3,4-methylenedioxymethamphetamine (MDMA) Ectopic pregnancy, 1669-1671 assessment and diagnostic findings, 1669-1670

causes of, 1669 clinical manifestations, 1669 incidence of, 1669 nursing process, 1670–1671 assessment, 1670 complications management, 1670-1671 diagnosis, 1670 evaluation, 1671 grieving process, supporting, 1670 nursing interventions, 1670-1671 pain relief, 1670 patient education, 1671 planning and goals, 1670 pharmacologic therapy, 1670 risk factors for, 1669 sites of, 1669f surgical management, 1670 Ectropion, 1901 Eczema. See Contact dermatitis Edatrexatefludarabine, 321t Edema, 661 airway, 655 cirrhosis and, 1407 and ecchymosis, localized, 1159 interstitial pulmonary, 693 liver dysfunction and, 1397 patient education, 264 peripheral, 686 right-sided heart failure, 643 and total knee arthroplasty, 1155 Edrophonium chloride, 2101 Edwards Lifesciences Vigileo monitoring system, 687 EEG. See Electroencephalogram Efavirenz (EFV), 1018t Effector T cells, 993 Effluent, 1587 Effort thrombosis, 846 Effusion, 1107 EGFR. See Epidermal growth factor receptor Egophony, 462 EHR. See Electronic health record Ejaculation, disorders of, 1751 Ejaculatory duct, 1744 Ejection fraction (EF), 662, 680 ELAD (extracorporeal liver assist devices), 1393 Elbow, 1180 Elder abuse, 166 Elective replacement indicator (ERI), 715 Electrical burns, 1869 Electrical cardioversion, for arrhythmia, 713 Electrocardiogram (ECG) and arrhythmia components of, 693 electrode placement., 693f electrophysiology study, 693 hardwire monitoring, 692 Holter monitor, 693 interpretation of, 695 PP interval, 694 PR interval, 694 P wave, 693 QRS complex, 694 QT interval, 694 RR interval, 694 standard 12-lead, 693 ST segment, 694 TP interval, 694 T wave, 694 U wave, 694 Electrocautery, for genital warts, 1681



Electroconvulsive therapy, 181 Electrode placement, 675 Electroencephalography, 2092 Electrohydraulic lithotripsy, 1624 Electrolyte balance, 760. See also Body fluids Electrolyte imbalance, 237 calcium imbalance, 247-248 Electrolyte solutions, 235t Electron beam CT (EBCT), 679 Electronic health record (EHR), 72 Electronic Health Record (EHR) Incentive Program, 8 Electronic nicotine delivery systems (ENDS), 474 Electrophysiology study (EPS), 683 Electrosurgery, 1852 Elephantiasis, 860 Elimination, 1247 Eltrombopag, 906c Eluxadoline, 1295 Elvitegravir (EVG), 1020t Embryonic stem cells, 995 Emergency contraception, 1663 emergency contraceptive pills, 1663-1664 nursing management, 1664 postcoital intrauterine device insertion, 1664 Emergency department (ED), 2035 Emergency management, 2073-2074 Emergency medical services (EMS), 2222 Emergency Medical Treatment and Active Labor Act (EMTALA), 2180 Emergency Nurses Association (ENA), 2180 Emergency nursing and the continuum of care community and transitional services, 2184 discharge planning, 2184 gerontologic considerations, 2184 obesity considerations, 2185 Emergency personnel, caring for, 2183 Emergency preparedness plan (EOP), 2221-2222 components of, 2221 initiating, 2222-2224 communicating with media and family, 2223–2224, 2224c critical incident stress management, 2226-2227 identifying patients and documenting patient information, 2222 managing internal problems, 2223 nurse's role in disaster response plans, 2224-2226 triage, 2222-2223, 2223t Emergency Severity Index (ESI), 2185 Emergency surgery, 400 Emerging infectious diseases, 2171-2176 Emesis, 2213 EMG. See Electromyogram EMLA (eutectic mixture or emulsion of local anesthetics), 207 Emmetropia, 1903 Empagliflozin, 1506t Empathetic listening, 961 Emphysema, 598 Empyema, 527 Emtricitabine (FTC), 1018t Enalapril, 800t for heart failure, 800t for hypertension, 800t Encephalitis, arthropod-borne virus, 2093 Enchondroma, 1146 Endocardium, 651

Endocervicitis, 1684 Endocrine, definition of, 1416 Endocrine function, preoperative assessments, 405 Endocrine system, 1446 Endolymph, 1937 Endolymphatic hydrops, 1953 Endolymphatic sac decompression, 1954 Endometrial ablation, 1654 Endometrial biopsy, 1653 Endometrial hyperplasia, 1695 Endometriosis assessment and diagnostic findings, 1693 clinical manifestations, 1693 medical management, 1693 pharmacologic therapy, 1694 surgical management, 1694 nursing management, 1694 pathophysiology, 1693 risk factors, 1693 transplantation theory, 1693 Endometriosis Association, 1694 Endometrium, 1654 Endophthalmitis, 1914 Endoscopic bronchoscopy, 490f Endoscopic myotomy, 1253 Endoscopic retrograde cholangiopancreatography (ERCP), 1221 Endoscopic sclerotherapy, for variceal bleeding, 1378 Endoscopic thoracoscopy, 491f Endoscopic ultrasonography (EUS), 1218 Endoscopic variceal ligation (EVL), 1378 Endosteum, 1098 Endotracheal intubation, 556 preventing complications, 558c during surgery, 420 Endourologic methods of stone removal, 1622 Endourology, 1551-1552 Endovascular grafting, of abdominal aortic aneurysms, 840 Endovascular therapy, 2036 End-stage kidney disease (ESKD), 1555 assessment and diagnostic findings acidosis, 1570 anemia, 1570 calcium and phosphorus imbalance, 1570-1571 glomerular filtration rate, 1570 sodium and water retention, 1570 cardiovascular disease and, 1557 clinical manifestations, 1557 complications of, 1559 medical management, 1559 dialysis, 1559 nutritional therapy, 1569 pharmacologic therapy, 1571-1572 nursing management, 1559 continuing and transitional care, 1559-1560 patient education, 1559 in older patients, 1559 pathophysiology, 1557 End-stage liver disease (ESLD) with cirrhosis, 1395 and liver transplantation, 1407 Enflurane, 425t Enfuvirtide, 1020t Enoxaparin, 661 Entamoebahistolytica, 1412

Entecavir (ETV), in hepatitis B, 1389 Enteral feedings, in acute pancreatitis, 1431 Enteral nutrition, 1431 Enteric, 1244 Enterocele, 1687 Enteroclysis, 1219 Enterocutaneous fistula, 1307 Enterohepatic circulation, 1366 Enteroviruses, 2089 Entropion, 1901 Enucleation, 1925 Enuresis, 1543t Envenomation, 2200 Environmental emergencies animal and human bites, 2200 snakebites, 2200 clinical manifestations, 2200-2201 management, 2201-2202 spider bites, 2202 tick bites, 2202 Environmental Protection Agency (EPA), 2165 Envoy esteem, 1960. See also Implanted hearing devices Enzymatic débridement, 856 Enzyme immunoassay (EIA), 1007 Enzyme-linked immunosorbent assay (ELISA), 1007 Eosinophil chemotactic factor of anaphylaxis, 1041 Eosinophils, 889 Epicardium, 561 Epicondylitis, 1154 Epicutaneous immunotherapy (EPIT), 1053 Epicutaneous tests, 1044 Epidermal growth factor receptor (EGFR), 304 Epidermis, skin, 1799 Epidermopoiesis, 1843 Epididymectomy, 1770 Epididymitis, 1770 Epidural anesthesia, 428 advantages of, 428 Epidural hematomas (EDHs) symptoms, 2059 Epidural infusions, 448 Epidural monitor, 2002 Epigastric area, 668 Epigastric distress, 1420 Epigenetics, 117 Epiglottis, 463 Epinephrine, 820 Epiphyseal plate, 1097 Epiphyses, 1097 Epirubicin, 321t Epistaxis, 494 Epitopes, 987 Eplerenone, 1483 for hypertension, 890t Epoetinalfa, 1125 Epoprostenol, 575 Eprosartan, for hypertension, 872t Epstein-Barr virus (EBV), cancer and, 304 Eptifibatide, 661 Epzicom (3TC/ABC), 1018t Equianalgesia, 211 Equilibrium radionuclide angiocardiography (ERNA), 679 ERCP. See Endoscopic retrograde cholangiopancreatography Erectile dysfunction, 1747



Erlotinib in pancreatic carcinoma, 1439 Erosion, 1807t Erythema, 1039 Erythrocytapheresis, 896t Erythrocytes, 896. See also Red blood cells (RBCs) Erythrocyte sedimentation rate (ESR), 970 Erythroderma. See Generalized exfoliative dermatitis Erythroid cells, 916 Erythroid-stimulating agents, 963 Erythromelalgia, 965 Erythroplakia, 1230t Erythropoiesis, 887-888 Erythropoietin (EPO), 323 Eschar, 1817 Escharotomy, 1871 Escherichia coli, 1605 ESKD. See End-stage kidney disease Esmolol, 2210 Esomeprazole, 1135 Esophageal adenocarcinoma (EAC), 1257 Esophageal banding therapy. See Endoscopic variceal ligation (EVL) Esophageal cancer, 1260 adenocarcinoma, 1260 assessment and diagnostic findings, 1261 clinical manifestations, 1261 medical management, 1261 palliative treatment, 1261 surgical resection of esophagus, 1261 transhiatalesophagectomy, 1262f nursing management, 1268 squamous cell carcinoma, 1260 stages of, 1260 Esophageal candidiasis, HIV infection and, 1008 Esophageal Doppler probes, 688 Esophageal manometry, 1244 Esophageal spasm, 1253-1254 Esophageal speech, 517 Esophageal sphincter lower, 1210, 1224 upper, 1224 Esophageal varices, 1375-1380 Esophagogastroduodenoscopy (EGD), 1221 Esophagojejunostomy, 1278 Esophagomyotomy, 1253 Esophagus, 1252 Esophagus, disorders of, 1212 Essential hypertension. See Primary hypertension Essential thrombocythemia (ET), 967-968 assessment and diagnostic findings, 967 clinical manifestations, 967 complications, 967 medical management, 967–968 nursing management, 968 Estradiol, 1643 Estrogen, 1643 Etanercept, 1073t Ethacrynic acid, 935c Ethics committees, 26 Ethnicity, definition of, 72 Ethylenediaminetetraacetic acid (EDTA), 932 Etomidate, 427t Etoposide, 321t Etravirine (ETR), 1019t Eupnea, 477 Euthanasia, Assisted Suicide and Aid in Dying, 387

Euthyroid, 1453 Everolimus, 1598t Evidence-based practices (EBPs), 9–10 bundles, 9 Evisceration, 1931 EVL. See Endoscopic variceal ligation Exacerbations, 1083 Exchange lists, for meal planning, 1494 Excision, 1876 Excisional biopsy, 313 of breast, 1716 Exemestane 1734 External-beam radiation therapy (EBRT), 1279–1280 Ezetimibe, 672, 732t

F

Family violence, abuse, and neglect assessment and diagnostic findings, 2211 clinical manifestations, 2211 management, 2211-2212 Fatigue acute, 352 cancer-related, 352 management of, 352-354 sources of, 352c Fats in diabetic diet, 1494 metabolism, role of liver in, 1366 wound healing and, 404t Fear, preoperative, 410 Fecal incontinence, 1286-1287 assessment and diagnostic findings, 1288 clinical manifestations, 1288 medical management, 1289 nursing management, 1289 pathophysiology, 1290-1291 Federal, state, and local responses to emergencies federal agencies, 2219-2220 incident command system, 2220-2221 state and local agencies, 2220 Female physiologic processes. See also Women's health diagnostic studies for, 1652 colposcopy and cervical biopsy, 1653 computed tomography, 1655 cryotherapy, 1653 dilation and curettage, 1653 endometrial biopsy, 1653 endoscopic examinations, 1653-1654 hysterosalpingography, 1655 hysteroscopy, 1654 laparoscopy, 1653-1654 laser therapy, 1653 loop electrosurgical excision procedure, 1653 magnetic resonance imaging, 1655 Pap smear, 1652 ultrasonography, 1655 genetic factors and, 1646c management of, 1655-1656 abortion, 1664-1666 contraception, 1658-1663 dyspareunia, 1658 ectopic pregnancy, 1669-1671 infertility, 1666–1668 menopause, 1671-1673 menstrual disorders, 1656-1658 menstruation, 1656 perimenopause, 1671 preconception/periconception health care, 1668-1679

Female reproductive system, 1641 age-related changes in, 1644t anatomy of, 1641 external genitalia, 1641-1642 ovaries, 1643 uterus, 1642-1643 vagina, 1642 function of menopausal period, 1644 menstrual cycle, 1643-1644 ovulation, 1643 Fentanyl, 213 characteristics of, 231t equianalgesic dose chart for, 211 Fiberglass, 1166 casts, 1166 Fibrocystic breast changes, 1718 Fibroid tumors, 1692 Fine-needle aspiration (FNA), 1716 for thyroid masses, 1455 First-intention healing definition of, 437 postsurgical, 449 Fissure, 1286 Fistula, 1286 anal, 1334 vagina, 1686–1687 Fitz-Hugh-Curtis syndrome, 1684 Flaccidity, 2076 Flaccid muscle, 2236 Flecainide, for atrial fibrillation, 701 Flucytosine, 1025 Fludarabine, 954, 959 Fluid balance burn injuries, 1884 prevention of infections, 1884 5-Fluorouracil, 321t Flutter valve, 627f FNA. See Fine-needle aspiration Foam dressings, 1818 Focused assessment, 84 Focused assessment with sonography for trauma (FAST), 2194 Folate deficiency, 887 metabolism, 887 Food allergy, 1061-1062 assessment and diagnostic findings, 1061 clinical manifestations, 1061 medical management, 1061 nursing management, 1062 Food poisoning, 2205 assessment, 2205 Foot and leg problems diabetes and, 1525 foot care tips, 1525 management, 1525 neuropathic ulcers, 1525f neuropathy and, 1524 peripheral vascular disease and, 1525 Foot problems, 1119–1121 callus, 1120 causes of, 1120 corn, 1120 hallux valgus, 1121 hammer toe, 1120 ingrown toenail, 1120 Morton neuroma, 1121 nursing management, 1122 pes cavus, 1121



pes planus, 1121 plantar fasciitis, 1121 Forced end expiratory flow, 486f Forced expiratory flow, 486f Forced expiratory volume, 486f Forced midexpiratory flow, 486f Forced vital capacity (FVC), 486f Foreign bodies ear and, 1946 in esophagus, 1256 ocular, 1924-1926 Fracture, 1159 clinical manifestation, 1159 closed, 1159 comminuted, 1159 emergency management, 1159 greenstick, 1157 healing, 1099 healing and complications, 1161 intra-articular, 1159 medical management, 1159-1160 nursing management, 1160-1161 open, 1159 reduction, 1152 types of, 1159 Fracture Risk Assessment Tool (FRAX), 1104 Frank-Starling law, 656 Frey syndrome, 1235 Frostbite assessment and diagnostic findings, 2197 management, 2197-2198 FSH. See Follicle-stimulating hormone Fulminant hepatic failure treatment, 1393 viral hepatitis and, 1393 Fusion inhibitor, 1020t

G

Gabapentin, 217, 1091, 1166, 1346c, 1524, 1837, 2023t, 2043, 2110 in chronic low back pain, 1115 in neuropathic pain, 217, 922 in trigeminal neuralgia, 2108 Gait assessment of, 1106 crutch, 46c staggering, 2114, 2116 waddling, 1140, 1141 Gallbladder, 1365, 1365f anatomy of, 1417 bile in, storage of, 1366, 1417 disorders of, 1418 cholecystitis, 1418 cholelithiasis, 1418-1426 functions of, 1417 surgery and nursing process, 1426-1428 assessment, 1426 complications management, 1427 continuing and transitional care, 1428 diagnosis, 1426 evaluation, 1428 goals, 1426 interventions, 1426-1428 nutritional status, 1427 pain relief, 1426-1427 patient education, 1427-1428, 1428c skin integrity and promoting biliary drainage, 1427 ventilation, adequate, 1427 Gallium scans, lung, 490 Gallop sounds, heart, 669

Gallstone, 1418-1419, 1419f. See also Cholelithiasis; Gallbladder Gamete intrafallopian transfer (GIFT), 1668 Gamma-aminobutyric acid (GHB), 1967t, 2097 Gamma-glutamyl transferase (GGT), 1369 Gamma-glutamyl transpeptidase (GGTP). See Gamma-glutamyl transferase (GGT) Gamma-hydroxybutyrate, 2206t, 2213 Gamma knife radiosurgery, 2109 Gamma rays, 316, 317, 678, 1455, 1987 Ganciclovir, 1025, 1909, 1933 Ganglion, 1118 Gardnerella-associated bacterial vaginosis, 1678t GAS. See General adaptation syndrome Gas exchange, 463. See also Respiration; Respiratory system impaired, after cardiac surgery, 756c, 759 oxygen transport, effects of pressure on, 469 oxyhemoglobin dissociation curve, 469-470, 469c partial pressure of gases, 467-469 and respiratory failure, 556 Gastrectomy, for gastric cancer, 1278-1279 Gastric acid stimulation test, 1225 Gastric analysis, 1225 Gastric banding, 1354-1355, 1356f Gastric cancer, 1277-1283 advanced disease, 1278 assessment and diagnostic findings, 1278 chemotherapy for, 1279 clinical manifestations, 1278 diet as risk factor for, 1278 early-stage disease, 1278 gerontologic considerations, 1280 H. pylori infection and, 1278 incidence of, 1277-1278 inherited cancer predisposition syndromes and, 1278 medical management, 1278-1280 nursing process, 1280-1283 anxiety reduction, 1281 assessment, 1280-1281 continuing and transitional care, 1283 evaluation, 1283 home care checklist, 1282c nursing diagnosis, 1281 nursing interventions, 1281-1283 nutritional status, 1281 pain relief, 1281 patient and family education, 1281 planning and goals, 1281 psychosocial support, 1281 pathophysiology, 1278 population at risk, 1277-1278 prognosis, 1278 radiation therapy for, 1279 risk factor for, 1278 screening programs, 1278 surgical management, 1278-1279 complications of, 1279 esophagojejunostomy, 1278 gastric resection, 1279 palliative procedures, 1279 proximal partial (subtotal) gastrectomy, 1279 radical partial (subtotal) gastrectomy, 1278-1279 total gastrectomy, 1278 targeted therapies for, 1279

uncertainty and care needs in patients with, 1282cGastric function, 1226-1227 Gastric residual volumes (GRVs), 284, 1246 Gastric ulcer, 1080, 1225, 1271-1272, 1580 Gastrinomas, 1271 Gastritis, 1267-1270 acute, 1267 assessment and diagnostic findings, 1268 chronic, 1267 clinical manifestations, 1268, 1268t erosive, 1267, 1267f H. pylori infection and, 1267 medical management, 1268 nursing management anxiety reduction, 1268 continuing and transitional care, 1270 fluid balance, 1270 home care checklist, 1270c nutrition, 1268, 1270 pain relief, 1270 patient education, 1270 pathophysiology, 1267-1268 pharmacotherapy for, 1269t stress-related, 1267 Gastrocolic reflex, 1286, 1289 Gastroduodenal manometry, 1224 Gastroesophageal reflux disease (GERD), 545, 1213, 1228, 1257, 1271, 1293 diagnostic testing, 1257 management of, 1257 pyrosis and regurgitation in, 1257 Gastroesophageal sphincter, 1249, 1252 Gastrointestinal (GI) system, 1209 age-related changes in, 1212, 1213t anatomic and physiologic overview, 1209-1212 blood supply., 1209, 1210f functions of GI tract, 1210-1212 innervation, 1209-1210 organs and associated structures., 1209, 1209f assessment of, 1212 health history, 1213–1215 physical examination, 1215-1216 diagnostic evaluation, 1216 abdominal ultrasonography, 1217-1218 breath tests, 1217 computed tomography, 1220 endoscopic procedures, 1221-1224 gastric acid stimulation test, 1225 gastric analysis, 1225 gastrointestinal motility studies, 1221 genetic testing, 1218-1219, 1218c imaging studies, 1219-1221 laparoscopy (peritoneoscopy), 1225 lower GI tract study, 1219-1220 magnetic resonance imaging, 1220 manometry and electrophysiologic studies, 1224-1225 nursing interventions for, 1217-1220 pH monitoring, 1225 positron emission tomography, 1220-1221 scintigraphy, 1221 serum laboratory studies, 1217 stool tests, 1217 upper GI study, 1219 gerontologic considerations, 1212, 1213t Gastrointestinal varice, 1394 Gastroparesis, 1249



Gastrostomy, 1249-1259 GATA2 deficiency, 1006t Gatorade, 543, 1323, 1514 GBS. See Guillain-Barré syndrome GCS. See Glasgow Coma Scale GDS. See Geriatric Depression Scale Gemcitabine, 321t, 324, 1439 Gemfibrozil, 731t, 828 General adaptation syndrome (GAS), 100-101 General anesthesia, 424-425 inhalation, 425–426 intravenous administration, 426-427t, 426-428 stages, 424 Generalized exfoliative dermatitis, 1845 General pruritus, 1829-1830 gerontologic considerations, 1829 medical management, 1830 nursing management, 1830 pathophysiology, 1829-1830 pharmacologic therapy, 1830 systemic disorders associated with, 1829c Genes, 117, 118 cell division, 120 and chromosomes, 119-120 human variation, role in, 118-121 mutations, 120-121, 121f structure and function, 119 Genetic counseling, 136-138 across lifespan, 137c communicating information to patients, 138 components of, 137c follow-up, 138 patient preparation for genetics evaluation, 137 support throughout, 138 Genetic imprinting, 124 Genetic Information Nondiscrimination Act (GINA), 117, 132 Genetics, 117 adult-onset conditions, testing and screening for, 127-128, 128-129t nursing role in, 130 chromosomal differences and genetic conditions, 124 ethical concerns, 131-132 in health assessment, 134-135 family history assessment, 134, 135c physical assessment, 135 psychosocial assessment, 136, 136c in health care, application of, 117 future perspective, 138 inheritance patterns, 121, 122t autosomal dominant inheritance, 121-122, 122f, 122t autosomal recessive inheritance, 122t, 123.123f mitochondrial inheritance, 123-124 multifactorial genetic conditions, 124, 12.4f nontraditional inheritance, 124 X-linked inheritance, 123, 124f in nursing practice, understanding of, 117-118, 134 Precision Medicine Initiative, 117 referral, 135c social and cultural concerns, 133-134 Genetic screening, 126 applications for, 127t population screening, 127 of pregnant women, 126

prenatal, 126 types of, 127t Genetic services, 136-137 Genetic specialists, 136-138 Genetic testing, 125-126, 138 approaches to, 125 genotypic methods, 125 phenotypic methods, 125 for diagnosis of inherited conditions, 125 examples of current uses, 125t nurses role in, 126 predictive, 126c prenatal, 125 use of, 125 The Genetic Testing Registry, 125 Genetic variations, 121 Genital herpes, 1682-1684 clinical manifestations, 1682 HSV-2 infection, 1682 medical management, 1682 nursing process anxiety reduction, 1683 assessment, 1682 diagnosis, 1683 evaluation, 1683-1684 infection prevention, 1683 nursing interventions, 1683-1684 patient education, 1683 planning and goals, 1683 strategies for relieving pain, 1683c pathophysiology, 1682 Genitourinary system, 172 age-related changes in, 170t and disorders, 172 Genomics definition of, 117 framework for nursing practice, 117-118, 118c. 134 in health assessment, 134-135 personalized genomic treatments, 130 Genomic testing, 128, 130 Genotype, 119 Gentamicin, 1567, 1954, 2155 GERD. See Gastroesophageal reflux disease Geriatric Depression Scale (GDS), 181, 182c Geriatric syndromes, 166, 186–189 atypical responses, 188 dizziness, 187 emotional impact, altered, 188 falls and falling, 187 mobility, impaired, 187 susceptibility to infection, 188 systemic response, altered, 188-189 urinary incontinence, 187-188 Geriatric triad, 187 GH. See Growth hormone Giant cell arteritis (GCA), 1087 Gilbert syndrome, 1372 GINA. See Genetic Information Nondiscrimination Act Gingivitis, 1228, 1229, 1231t Glare testing, 1904 Glasgow Coma Scale (GCS), 1994, 2004, 2062, 2062c, 2064 level of consciousness, 2064 severe head injury, 2064 Glaucoma, 1909-1914 assessment and diagnostic findings, 1912 classification, 1911, 1912t clinical manifestations, 1911-1912 continuing and transitional care, 1914

medical management, 1912–1913 narrow-angle, 1911, 1912t nursing management, 1914 optic nerve, changes in, 1912 pathophysiology, 1911 patient education, 1914, 1914c pharmacologic therapy, 1913, 1913t physiology, 1910-1911, 1911f primary, 1911 risk factors for, 1911c secondary, 1911 silent thief of sight, 1911 surgical management, 1913-1914 visual changes caused by, 1912f wide-angle, 1911, 1912t Glomerulonephritis, 1555, 1558 acute, 1558-1560 assessment and diagnostic findings, 1559 care in hospital, 1559 clinical manifestations, 1559 complications, 1559 dialysis in, 1559 medical management, 1559 pathophysiology, 1558-1559, 1558f chronic, 1560-1561 assessment and diagnostic findings, 1560 medical management, 1560 nursing management, 1560-1561 pathophysiology, 1560 symptoms of, 1560 continuing and transitional care, 1559, 1561 patient education, 1559, 1561 Glucose metabolism, 1490 abnormalities of, 1384 glucocorticoids and, 1474 insulinomas and, 1442 role of liver in, 1366 Glycated hemoglobin, 1499 Goiter, 1445, 1453 endemic (iodine-deficient), 1467 iodine deficiency and, 1453 nodular, 1467 Goodpasture syndrome, 1560 Gout, 1089–1091 clinical manifestations, 1090 comorbid conditions with, 1089 hyperuricemia in, 1089 incidence of, 1089 medical management, 1090 nursing management, 1091 pathophysiology, 1089-1090 pharmacologic therapy, 1090t tophi in, 1090 Graft-versus-host disease (GVHD), 301, 328, 899, 905c Greenstick fractures, 1157, 1158f Grief, 367 after death, 384-385 anticipatory, 384, 384t complicated, 386 definition, 384 stages of, 384 types of, 384t Growth hormone (GH), 1418, 1446, 1514 insufficient secretion of, 1450 oversecretion of, 1450 skeletal growth and remodeling, effect on, 1099 GRVs. See Gastric residual volumes Guillain-Barré syndrome (GBS), 2103-2106 annual incidence of, 2103



assessment and diagnostic findings, 2104 clinical manifestations, 2103-2104 home care checklist, 2106c medical management, 2104 Miller-Fisher variant, 2103, 2104 nursing process anxiety reduction, 2105 assessment, 2104 complications monitoring, 2105 continuing and transitional care, 2106 diagnosis, 2104 fatigue reduction, 2105 nursing interventions, 2104 nutrition, 2105 patient education, 2105-2106 physical mobility enhancement, 2105 planning and goals, 2104 respiratory function, 2104-2105 pathophysiology, 2103 subtypes of, 2103 GVHD. See Graft-versus-host disease Gynecomastia, 1368, 1708, 1712, 1739-1740, 1754, 1761

Н

Habit retraining, 1614c Habit training, 1293 Habitual abortion, 1664-1665 Hair assessment of color and texture, 1811 distribution, 1811 loss. 1811-1812 color, 1800 of eyes, 1800 follicles, 1800 functions, 1800 growth, 1800 male pattern baldness, 1800, 1811-1812 of skin, 1800 Halitosis, 506, 522, 1255, 1261, 1268 Hallux valgus, 1121, 1121f Haloperidol, 381, 707, 760, 2210, 2214 for alcohol withdrawal syndrome, 2210 delirium management, 760 for patients who are overactive, 2214 Halothane (Fluorothane), 425t, 425t, 432, 1392 Hammer toe, 1120 Hand, 1181 Hand hygiene, 2150-2151 mothods, 2150c HAP. See Hospital-acquired pneumonia (HAP) Haptens, 1039 Hardwire cardiac monitoring, 675-676 Hartmann procedure, 1302, 1302f Hashimoto thyroiditis, 1267, 1454–1455 Haversian system, 1098 Hay fever. See Allergic rhinitis HCC. See Hepatocellular carcinoma (HCC) HD. See Hemodialysis (HD) Headache assessment and diagnostic findings, 2027-2028 manifestations, 2027 medical management, 2028-2029 nursing management, 2029 pathophysiology, 2026-2027 post-lumbar puncture, 1988, 1990 prevention, 2028 Head injuries

assessment and diagnostic findings, 2057 clinical manifestations, 2057 gerontologic considerations, 2057 medical management, 2057-2058 in older adults, 2058, 2058c pathophysiology, 2056-2057, 2057f prevention, 2056 veteran considerations, 2057 Head-tilt/chin-lift maneuver, 813 Health and Human Services (HHS), 306, 1016, 1570, 2157 Health assessment family history, 134 genetics, 77, 136 physical, 135 psychosocial, 136 role of nurse conducting, 72-73 Health belief model, 64 Health care, 7 Health care-associated infections (HAIs), 1410, 1928, 2144 Health care-associated methicillin-resistant Staphylococcus aureus (HA-MRSA) infection, 2154 Health care-associated pneumonia (HCAP), 531, 531c Health care delivery system, 5 influences on health problems, changes in, 7-8 interprofessional collaborative practice, 9-10 population demographics, 7 quality, safety, and evidence-based practice, 9 technology and genetics, advances in, 8-9 nursing practice in, 10-12 Healthcare Information Management Systems Society (HIMSS), 8 Health education health promotion and, 56-58 informed decision-making and, 57 purposes of, 56-58 Health histories, 14, 73-83 components of biographical information, 74-75 chief complaint, 75 family history, 75-76 past history, 75 patient profiles, 76-83 present health concern or illness, 75 review of systems, 76 informant, 74 people with disability, 81 Health informatics, 8 Health information technology (HIT), 8 Health literacy, 58 Health promotion, 6 after myocardial infarction and acute coronary syndromes, 745c in cancer, 309c cognitive function, 179c components of, 65 definition, 63-64 health education and, 56-58 models, 64 nursing implications, 68 strategies, 66-68 Healthy People 2030, 8, 63 Hearing aid, 1958-1961 care of, 1959 implanted devices, 1960-1961

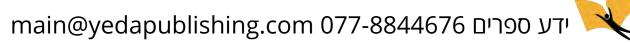
options and features of, 1959 problems, 1958 types, 1960t Hearing disorders, genetics of, 1943 Hearing guide dogs, 1961 Hearing loss, 1943-1946 acoustic trauma, 1945 assessment, 1944 clinical manifestations, 1944 communicating with people have, 1946c gerontologic considerations, 1945 medical management, 1945 noise-induced, 1945 nursing management, 1945–1946 prevention, 1944-1945 risk factors, 1945 Heart anatomy, 651-653 chambers, 651-653 functions of, 653-656 hemodynamics, 655-656 left catheterization, 681-682 of older adults, 656 refractory periods, 654-655 right catheterization, 681 structure, 652f valves, 653 Heart auscultation, 668–671 Heart failure (HF) ACC/AHA classification of, 799t acute decompensated, 798 adjunct therapies for management of sleep disorders, 804 nutritional therapy, 803 oxygen therapy, 803 procedural and surgical interventions, 804 in African Americans and Hispanics, 794 assessment and diagnostic findings, 796c, 798-799 causes of, 794 clinical manifestations, 796-798 congestive, 797-798 continuing and transitional care, 810-811 diastolic, 796 ejection fraction, assessment of, 798 fluid volume overload in, 795 in fulminant myocarditis, 787 home care checklist, 810c incidence of, 794 in infective endocarditis, 786 laboratory studies, 798-799 left-sided, 796-797 management goals, 799 with midrange ejection fraction (HFmrEF), 798 neurohormonal compensatory mechanisms in, 794–795 New York Heart Association (NYHA) classification of, 798t nursing process activity tolerance, promoting, 806 anxiety management, 807 assessment, 805 complications management, 808-809 diagnosis, 805 evaluation, 811 facts about dietary sodium, 807c fluid volume management, 806-807 health history, 805 nursing interventions, 806-811 physical activity for, 806c



Heart failure (continued) physical examination, 805 planning and goals, 805–806 older adults and, 804 pathophysiology, 794-796, 795f pharmacologic therapy, 799-803, 800t adjunct medications, 800t, 803 angiotensin system blockers, 800t, 801-802 beta-blockers, 800t, 802 digitalis, 800t, 802 diuretics, 800-801, 800t, 801c hydralazine and isosorbide dinitrate, 800t, 802 ivabradine, 800t, 802 IV inotropes, 800t, 802-803 with preserved ejection fraction, 798 with reduced Ejection Fraction, 795 with reduced ejection fraction, 798 right-sided, 797 systolic, 795 Heart murmurs, 85, 656, 671c, 680, 710 Heat-induced illnesses, 296-297 Helicobacter pylori (H. pylori), 1267 Helper T cells, 993 Hemarthrosis, 1110-1111, 1156, 1180 Hematemesis, 1270, 1272 Hematochezia, 1268, 1326, 1367 Hematocrit, 673t, 892 Hematologic disorders assessment health history, 891, 893t physical assessment, 892, 893t diagnostic evaluation bone marrow aspiration and biopsy, 894 hematologic studies, 892-894 ethnicity and, 891 genetics, 892c infection and bleeding in, risk of, 905c therapeutic approaches to blood component therapy, 896-897, 897t hematopoietic stem cell transplantation, 895-896 phlebotomy, 896 splenectomy, 895 Hematologic system blood, 885-890, 886f cells, 887t erythrocytes (red blood cells), 887-888 leukocytes (white blood cells), 889-890 plasma and plasma proteins, 890 platelets (thrombocytes), 890 bone marrow, 885, 886f reticuloendothelial system (RES), 890 Hematomas, 664, 717, 840, 931, 936 Hematopoietic stem cell transplantation (HSCT), 312, 922, 926, 954 for acute lymphocytic leukemia, 956 for acute myeloid leukemia (AML), 954 allogeneic, 326-327, 954, 957, 959, 963 autologous, 326, 328, 974, 977, 979 cancer risk and, 320 for chronic myeloid leukemia (CML), 955 for hematologic disorders, 895-896 mveloablative, 326 nonmyeloablative, 326 nursing management, 328-329 for primary immune deficiency diseases, 1005 for primary myelofibrosis, 968 for sickle cell disease, 916 syngeneic, 326

Hematopoietic system, 323 Hemodialysis (HD), 1523, 1577-1578, 1578f complications, 1580 COVID-19 considerations, 1580 dialyzers, 1578 nursing management continuing and transitional care, 1583 home hemodialysis, 1583 nutritional and fluid therapy, 1581 patient education, 1582 pharmacologic therapy, 1580–1581 psychosocial needs, 1581-1582 risk factor for developing sleep disturbances, 1580 vascular access arteriovenous fistula, 1579 arteriovenous graft, 1579-1580 devices, 1579 Hemodilution, 898-899 Hemodynamic monitoring, 412, 509, 655, 683-688 Hemofilter, 1568, 1584 Hemoglobin, 673t, 887 Hemolysis, 910 Hemolytic anemias, 910, 911c Glucose-6-Phosphate Dehydrogenase (G-6-PD), 926 immune, 926-928 sickle cell disease, 919-926 Hemolytic jaundice, 1371 Hemophilia classification of, 936 clinical manifestations, 936 medical management, 936-937 nursing management, 937 older adults and, 937-938 Hemophilic arthropathy, 936, 936f Hemoptysis, 455, 470, 473-474 Hemorrhage, 440, 440t internal, 2194 management of external hemorrhage, 2189–2190 fluid replacement, 2189 internal hemorrhage, 2190 pressure points for, 2190f Hemorrhagic blebs, 2198 Hemorrhagic cystitis, 323, 328, 978t Hemorrhagic stroke, 1970, 2031, 2048 assessment and diagnostic findings, 2049 clinical manifestations, 2049 complications, 2049-2050 home care checklist, 2053c medical management, 2050-2051 nursing process, 2051-2053 in older adults, 2053 pathophysiology, 2048-2049 prevention, 2049 Hemorrhoids, 1216, 1288, 1333, 1334f, 1335 Hemosiderin, 928 staining, 853 Hemothorax, 466, 529, 2231 Hemovac drains, 452 Heparin, 735 for angina, 734t for venous thromboembolism, 848t Heparin-induced thrombocytopenia (HIT), 735, 939-940 Hepatic artery port, 1407 Hepatic cirrhosis assessment and diagnostic findings, 1395 clinical manifestations, 1393-1395

medical management, 1395 nursing management, 1395, 1403-1404 pathophysiology, 1393 types, 1393 Hepatic disorders ascites, 1372-1375 esophageal varices, 1375-1380 genetics, 1368c hepatic encephalopathy and coma, 1380-1384 jaundice, 1371–1372 liver cancer, 1404-1407 manifestations of hepatic dysfunction edema and bleeding, 1384 pruritus and other skin changes, 1384 vitamin deficiency, 1384 nonviral hepatitis, 1391-1392 portal hypertension, 1372 viral hepatitis, 1384–1391 Hepatic encephalopathy, 1371, 1373, 1375, 1380-1384 assessment and diagnostic findings, 1382 clinical manifestations, 1381-1382 continuing and transitional care, 1383-1384 medical management, 1382-1383 nursing management, 1383-1384 nutritional management of, 1382c pathophysiology, 1381 patient education, 1383 stages of, 1383t subclinical/minimal, 1381 Hepatic sinusoidal obstructive syndrome (HSOS), 327 Hepatic vein, 1209, 1365, 1366f, 1369, 1374, 1374f, 1376, 1380, 1392 Hepatic venous pressure gradient (HVPG), 1376 Hepatitis nonviral, 1391–1392 viral, 1384–1391 Hepatitis A assessment and diagnostic findings, 1386 clinical manifestations, 1386 dietary management, 1387c incubation period of virus, 1386 medical management, 1386-1387 nursing management, 1387 prevention of, 1386, 1387c transmission of, 1385 Hepatitis B assessment and diagnostic findings, 1388 clinical manifestations, 1388 continuing and transitional care, 1390 incubation period of virus, 1387 medical management, 1389-1390 mortality rate, 1388 nursing management, 1390 in older adults, 1388 prevention, 1388-1389 active immunization, 1389 passive immunity, 1389 preventing transmission, 1389 risk factors, 1388c self-care, 1390 Hepatitis B immune globulin (HBIG), 1389 Hepatitis C, 1390-1391 risk factors, 1390, 1391c treatment for, 1391 Hepatitis D virus (HDV), 1391 Hepatitis E virus (HEV), 1391 Hepatitis G virus (HGV)/GB virus-C (GBV-C), 1391



Hepatocellular carcinoma (HCC), 928, 1217, 1388 Hepatocellular jaundice, 1371 Hepatocytes, 1365-1368, 1393, 1405, 1417, 1421 Hepatojugular reflux, 671 Hereditary angioedema, 1060 Hereditary hemochromatosis, 927–928 Hereditary hyperbilirubinemia, 1372 HER-2/neu protein, 1734 Hernia, 1257, 1302, 1303t, 1304, 1323, 1373, 1587, 1628, 1630, 1744, 1746, 1774 Herniation, 1300, 1545, 1925, 1970 Herpes labialis, 498c Herpes simplex, 532, 998, 1024, 1838 Herpes simplex virus-1, 498c, 1230t Herpes simplex virus 2 (HSV-2), 1682 Herpes simplex virus 2 (HSV2) infection, 1682 Herpes zoster, 1024, 1809f, 1836-1838, 1837f Herpes zoster ophthalmicus, 1837 Herpetic gingivostomatitis, 1231t Heterotopic ossification, 1130, 1161, 1166, 1183, 2081 HHS. See Health and Human Services (HHS); Hyperglycemic hyperosmolar syndrome (HHS) Hiatal hernia, 188, 1252, 1254-1255 assessment and diagnostic findings, 1254 clinical manifestations, 1254 management, 1254-1255 paraesophageal, 1254 sliding, 1254 HICS. See Hospital Incident Command System (HICS) Hidradenitis suppurativa (HS), 1831 Hierarchy of Pain Measures, 204, 205c High cholesterol, 67, 127, 658, 672, 1497 High-density lipoprotein (HDL), 656, 727, 1488c High-efficiency particulate air (HEPA) filter, 422, 960, 1049 High-flux dialysis, 1578 High linear energy transfer (LET), 317 High sensitivity CRP (hs-CRP) test, 674, 728 Hilus, 464 HIMSS. See Healthcare Information Management Systems Society Hinduism, 90c Hinge joints, 1100 Hip, prevention of External Rotation of the Hip, 41, 2077 Hip fracture, 1183–1186 clinical manifestations, 1184 community-based or transitional care, 1186 extracapsular, 1184 gerontologic considerations, 1184 intracapsular, 1184 medical management, 1184-1185 nursing management, 1185-1186 older adult patient with, 1187-1191 periprosthetic, 1184 Hip prosthesis, 1126. See also Total hip arthroplasty (THA) preventing dislocation of, 1130, 1130f Hip spica casts, 1171 Hirschsprung disease, 1287 Hirsutism, 1479, 1598, 1692, 1800, 1812 Histamine, 108, 1211t, 1225, 1829, 1872, 2028 Histiocytes, 890, 989 Histoplasma capsulatum, 2146t

HIT. See Health information technology (HIT) HIV/AIDS Prevention Research Synthesis Project, 1010 HIV encephalopathy, 1023-1024 HIV-1 nucleic acid tests, 1015 HIV wasting syndrome, 1022 HMG-CoA reductase inhibitors (statins), 701, 731t, 828, 935c Hodgkin lymphoma, 969-972 assessment and diagnostic findings, 971 clinical manifestations, 970-971 lymphocyte-depleted type, 970 lymphocyte-rich type, 970 medical management, 971-972 mixed cellularity type, 970 nodular lymphocytes predominant (NLPHL), 970 nodular sclerosis type, 970 nursing management, 972 pathophysiology, 970 Holidays, observance of, 94 Holter monitors, 676 Homan sign, 847 Home care, 190, 381, 629 routine, 373 self-care, 154-155 targeted therapies, 333 Home care assistance, 2131 Home care setting, 2158c Home health care, 49-53 cleanliness of a patient's home, 50 home environment, assessment of, 51, 52c home visits assessment need for, 53c documentation of, 52-53 end of, 52 initial, 51-52 need and frequency of future visits, 52 personal safety precautions, 51, 51c preparation for, 51 infection control, 50 medical management, 49c nurse-patient relationship, 50 settings and, 50 telehealth, 8, 50 Homeless population, 7 Homeostasis, 98, 104-105, 112, 169, 174, 188, 225 constancy and, 98 definition, 98 mechanisms, 230-233 Home ventilator care, 567c Homocysteine, 674 Homografts, 774, 1859, 1883 Hope fostering of, 382 hindering categories, 382 nursing interventions to support, 382 terminal illnesses and, 382 Hormonal contraceptives benefits and risks of, 1661c injectable contraceptives, 1661-1662 oral contraceptives, 1661 transdermal contraceptives, 1661 vaginal contraceptives, 1661 Hormones amine, 1447 autocrine action, 1447 classification and action of, 1446-1447 definition, 1446 by endocrine glands, 1446

function and regulation of, 1446 by GI mucosa, 1446 by kidney, 1446 paracrine action, 1447 peptide, 1447 protein, 1447 steroid, 1447 Hormone therapy (HT), 656, 732, 1709 for menopause-related symptoms, 1672-1673 methods of administration, 1672-1673 risks and benefits, 1673 Hospice and Palliative Nurses Association (HPNA), 369 Hospice care, 363, 369, 371-373 eligibility criteria for, 373c federal rules for, 373 four levels of, 373 Medicare-certified, 373 palliative care and, 190, 587, 619 in the United States, 372 use of, 372-373 Hospital-acquired infections, 533, 677, 1605, 1866 Hospital-acquired pneumonia (HAP), 531-533, 531c Hospital Incident Command System (HICS), 222 Hot flashes, 221, 1671-1672, 1672c, 1693-1694, 1734c alternative treatments for, 1673 HPNA. See Hospice and Palliative Nurses Association (HPNA) HPV2, 331 HPV4, 331 HPV9, 331 HPV16, 331 Hrsutism, 1800 HS. See Hidradenitis suppurativa (HS) HSG. See Hysterosalpingography (HSG) HSOS. See Hepatic sinusoidal obstructive syndrome (HSOS) HT. See Hormone therapy (HT) Human chorionic gonadotropin (hCG) levels, 1669 Human Genome Project, 117–118 Human immune deficiency virus (HIV), 1007-1008, 1686 assessment and diagnostic findings in, 1014–1016 follow-up testing, 1015 implication of test results, 1015c screening blood tests, 1015t depressive manifestations, 1024 epidemiology, 1008-1009 gastrointestinal manifestations, 1022 gynecologic manifestations, 1024 infection prevention, 1034c infection stages, 1008t, 1013-1014 life cycle, 1014f medical management, 1024-1025 neurologic manifestations, 1023-1024 nursing process diagnosis, 1031 evaluation, 1034 nursing assessment, 1026, 1031 nursing interventions, 1032-1034 planning and goals, 1031 older adults and, 1009 oncologic manifestations, 1022-1023 pathophysiology, 1012-1013



Human immune deficiency virus (continued) prevention of condoms, correct use of, 1010c in LGBT youth, 1011 post-exposure prophylaxis (PEP), 1011–1012, 1012c preexposure prophylaxis (PrEP), 1010 recommendations for standard precautions, 1012c reproductive education, 1011 vaccination, 1012 protecting against, 1009-1011, 1010c respiratory manifestations, 1021-1022 risk factors, 1008c supportive care for, 1026 transmission, 1009 treatment, 1016-1021 antidepressant therapy, 1025 antidiarrheal therapy, 1025 burden, 1033c chemotherapy, 1025 complementary, alternative, and integrative therapies, 1026 emotional and ethical concerns, 1034-1035 nutrition therapy, 1025–1026 of opportunistic infections and coinfection with hepatitis C, 1024-1025 Human immune deficiency virus type 1 (HIV-1), 1009, 1013, 1015t Human insulins, 1500 Human leukocyte antigen (HLA), 327, 904, 954, 1068, 1295, 1490, 1596 Human papillomavirus (HPV), 1024, 1235 medical management, 1681 pathophysiology, 1681 prevention, 1236, 1681-1682 risk factors, 1681 Human trafficking, 2213–2214 Humate-P, 896 Humeral neck, 1179, 1179f Humeral shaft, 1179-1180, 1180f Humoral immune response, 991c antibodies, role of, 992 antigen-antibody binding, 992-993 antigen recognition, 991–992 Humoral (antibody-mediated) immunity tests, 1002c Huntington disease, 84, 120, 128, 128t, 2112, 2129-2131, 2130c Huntington gene (HTT), 2129 Hybridomas, 330, 330f Hydralazine, 768, 801, 839, 874t, 946, 1082, 2050 Hydralazine-isosorbide dinitrate, 800t, 802 Hydration, 172, 185, 230, 386, 508, 520, 539-540, 570, 626, 632, 642, 645, 679, 682, 760, 777, 922-923, 980, 1057, 1143, 1148, 1178, 1215, 1234, 1248, 1300, 1336, 1471, 1610, 1809, 1817t, 2003, 2049 Hydrocele, 1774 Hydrocephalus, 2052 Hydrochloric acid, 107, 257, 1210, 1211t, 1267 Hydrochlorothiazide, 406t, 800t, 872t, 1473, 1954 Hydrocodone, 208-209, 211t, 213, 832 Hydrocolloids, 1324, 1816, 1818 Hydrogels, 1818 Hypercalcemia, 1556t

assessment and diagnostic findings, 250-251 clinical signs and symptoms, 250 medical management, 251 nursing management, 251 pathophysiology, 250 Hyperchloremia, 258 Hyperglycemia, 242, 265, 274, 286, 297, 405, 732, 1248t, 1279, 1316, 1317t, 1430, 1475, 1479, 1488, 1490-1491, 1490f, 1493, 1498 in diabetic ketoacidosis, 1514 effects of, 1525 hemorrhagic stroke and, 2050 during hospitalization, 1528 morning, 1502-1503, 1503c neurologic outcomes, 2039 nursing management of, 1507 during pregnancy, 1491 Hyperglycemic hyperosmolar syndrome (HHS), 1516-1517 Hyperinsulinism, 1442 Hyperkalemia, 245-246, 1556t, 1560 assessment and diagnostic findings, 246 clinical signs and symptoms, 246 emergency pharmacologic therapy, 247 medical management, 246-247 nursing management, 247 pathophysiology, 246 Hypermagnesemia, 253-254, 1556t Hypernatremia, 241-243, 1556t assessment and diagnostic findings, 242 clinical manifestations, 242 correction of, 243 medical management, 242 nursing management, 242 pathophysiology, 242 prevention of, 243 Hyperphosphatemia, 256-257 Hypertension, 440-441, 865, 2050 assessment and diagnostic findings, 869-870 laboratory tests, 870 blood pressure classification and, 866, 866t, 869c causes, 867c classification system for, 866 clinical manifestations, 868-869 control rates in women, 866 coronavirus disease 2019 (COVID-19) pandemic and, 875-876 DASH (Dietary Approaches to Stop Hypertension) Diet, 871t medical management, 870-877 pharmacologic agents, 871, 872t-875t medication adherence among African Americans with, 877c nursing process assessment, 877 diagnosis, 877-878 evaluation, 879 nursing interventions, 878-879 planning and goals, 878 older adults and, 868, 876 pathophysiology, 867-868 prevalence of, 866 primary, 867 resistant, 870 risk factors, 867c secondary, 867 signs of, 870 Hypertensive crisis, 879-880 Hypertensive emergency, 880

Hypertensive encephalopathy, 1559 Hypertensive urgency, 880 Hyperthermia, 107, 171, 292, 295, 453, 1876, 2196, 2197, 2210 laser, 1406 malignant, 432 Hyperthyroidism, 1461-1467 adjunctive therapy, 1464 antithyroid medications, 1463-1464 cardiac effects and, 1462 Graves disease and, 1462 home care checklist, 1466-1467 nursing process, 1465-1467 assessment, 1465 continuing and transitional care, 1467 coping measures, enhancing, 1465-1466 evaluation, 1467 normal body temperature, 1466 nursing diagnoses, 1465 nursing interventions, 1465-1466 nutritional status, improving, 1465 patient education, 1466-1467 planning and goals, 1465 self-esteem, improving, 1466 in older adults, 1464-1465 pharmacotherapy, 1462 radioactive iodine therapy, 1462-1463 surgical management, 1464 Hypertonic fluids, 266 Hypervolemia, 236–238 assessment and diagnostic findings, 237 clinical manifestations, 237 detecting and controlling of, 238 dietary restriction, 237-238 hemodialysis or peritoneal dialysis, 237 medical management, 237-238 nursing management, 238 pathophysiology, 237 patient education of edema, 238 prevention of, 238 Hypoalbuminemia, 249, 896, 1307, 1556t, 1560, 1561, 1591, 1845 Hypocalcemia, 1556t assessment and diagnostic findings, 249 clinical manifestation, 248-249 medical management, 249-250 nursing management, 250 pathophysiology, 248 Hypochloremia assessment and diagnostic findings, 258 medical management, 258 nursing management, 258 pathophysiology, 257 signs and symptoms of, 257–258 Hypochromia, 925 Hypoglycemia during hospitalization, 1528 Hypokalemia, 1556t assessment and diagnostic findings, 244-245 burn injuries and, 1871 clinical manifestations, 244 medical management, 245 nursing management, 245 pathophysiology, 243-244 Hypomagnesemia, 252-253, 1556t Hyponatremia, 1556t, 2052 assessment and diagnostic findings, 240 clinical manifestations, 240 early detection and treatment, 241 medical management, 240-241 nursing management, 241 pathophysiology, 239-240



pharmacologic therapy, 241 water restriction in, 240-241 Hypophosphatemia, 1556t assessment and diagnostic findings, 255 clinical manifestations, 255 medical management, 255-256 nursing management, 256 pathophysiology, 254-255 Hypotension, 440 Hypothalamic-pituitary-thyroid axis, 1453, 1453f Hypothermia, 431–432 Hypothyroidism, 1455 causes, 1456c clinical manifestations, 1456-1457, 1456f home, community-based, and transitional care, 1460–1461 medical management cardiac dysfunction, prevention of, 1457 medication interactions, prevention of, 1457 supportive therapy, 1457 nursing care plan, 1458c-1460c nursing management, 1457-1461 signs and symptoms in older adults, 1461 Hypotonic fluids, 266 Hypovolemia, 233-236 assessment and diagnostic findings, 233-234 clinical manifestations, 233 correction of, 236 medical management, 234-236 nursing management, 236 pathophysiology, 233 prevention of, 236 Hypovolemic shock, 286, 287, 296, 590, 896, 1303, 1429, 1433, 1595, 1670, 1870, 2012, 2167, 2168, 2190, 2204 fluid and blood replacement, 286-287 fluid replacement, 286, 286t complications, 287 medical management, 285-286 nursing management, 287 pathophysiology, 285 risk factors, 285c Hypoxemia, 279-280, 287, 289, 430, 438, 471, 491, 511, 529, 540, 556, 559, 571-575, 590-592, 594-595, 604-605, 608-609, 614, 617, 631, 633, 639, 642-643, 645, 656, 696, 705, 760, 813, 851-852, 903-907, 1021, 1147, 1162, 1184, 1431, 2019, 2060, 2074 cerebral, 1971 nonfatal drowning and, 2199 refractory, 483 risk for, 447 subacute, 447 Hypoxia, 104, 106, 240, 274, 277, 279, 298, 332, 381, 430, 440, 442, 467, 470, 475-476, 491, 510, 513, 520, 557, 563, 570, 608-609, 614, 705, 759-760, 794, 803, 813, 904, 919-920, 922-923, 1162, 1395, 1430, 1702, 1872, 1886, 2004, 2008t Hysterectomy, 1658, 1672, 1690, 1692-1697, 1701 laparoscopically assisted approach, 1702 nursing process assessment, 1702-1703 body image, improving, 1703 diagnosis, 1703 evaluation, 1704 nursing interventions, 1703

pain relief, 1703 patient education, 1703–1704 planning and goals, 1703 postoperative management, 1702 preoperative management, 1702 robot-assisted, 1702 total, 1702 Hysterosalpingography (HSG), 1655 Hysteroscopy, 1654

Idarubicin, 321t Ifosfamide, 321t IGRT. See Image-guided radiation therapy Ileal conduit complications, 1608 nursing management, 1611-1613 fluid intake and relieving anxiety, 1629 home, community-based, and transitional care, 1629-1630 ostomy appliance, selection of, 1629 stoma and skin care, 1629 urine testing and caring for ostomy, 1629 patient education, 1630c Ileostomy, 1286 home care checklist, 1325c nursing care plan, 1319c-1321c in older adults, 1324 postoperative care, 1321-1323 changing appliance, 1323 complications prevention, 1324 continuing and transitional care, 1324 dietary and fluid needs, 1323 drainage from ileostomy, 1322 emotional support, 1322 irrigating colostomy, 1322 Nasogastric (NG) suction, 1322 patient education, 1324 skin and stoma care, 1323 preoperative care, 1321 Immune function, preoperative assessments, 405 Immune hemolytic anemias, 926-927 assessment and diagnostic findings, 926 clinical manifestations, 926 medical management, 926 nursing management, 926 Immune response, 987 acquired, 988 cellular, 988 chemical barriers and, 988 complement-mediated, 988f humoral, 991–993 natural, 988 physical surface barriers and, 989 regulation of, 989 stages of, 989 effector stage, 991 proliferation stage, 991 recognition stage, 991 response stage, 991 Immune system, 987 anatomy of, 987-988 bone marrow, 987 lymphoid tissues, 987 assessment of, 996 allergies, 998 disorders and diseases, 998 gender, 996 health history, 996–1000 immunization, 998 infection, 998

lifestyle factors, 1000 medications and blood transfusions, 1000 nutrition, 997-998 older adults, 996-997 physical assessment, 1001 psychoneuroimmunologic factors, 1001 function of, 989 acquired immunity, 989 age-related changes in, 996t cellular response, 992-994 complement System, 993 gender and, 996 humoral response, 988-990 immunomodulators, 994 natural immunity, 988 response to invasion, 989 nursing management, 1001-1002 Immune thrombocytopenic purpura (ITP), 933-934 assessment and diagnostic findings, 933 clinical manifestations, 933 medical management, 932-933 nursing management, 933 pathophysiology, 933 primary, 933 Immunotherapy for allergic disorders, 1052-1053 epicutaneous, 1053 indications and contraindications, 1053c subcutaneous, 1053 sublingual, 1053 Induced abortion, 1665c dilation and evacuation, 1665c labor induction, 1665c medical abortion, 1665c medical management, 1665–1666 nursing management, 1666 patient education, 1666 psychological support, 1666 types of, 1665c vacuum aspiration, 1665c Infections after liver transplantation, 1410 cultures, 488 local signs of, 456 surgical site, 455 Infertility, 1666 definition of, 1666 diagnostic findings, 1666 male factors in, 1666 medical management, 1667-1668 artificial insemination, 1667 assisted reproductive technologies, 1667 pharmacologic therapy, 1667 nursing management, 1668 ovarian and ovulation factors in, 1667 primary, 1666 secondary, 1666 tubal and uterine factors in, 1667 Infiltration assessment of, 268c and extravasation, 268 Inflammation, 1068 cellular injury in, 108-109 chemical mediators of, 108 healing, 109 regeneration, 109 replacement, 109 responses to, 108f systemic response to, 108-109 types of, 109



Inflammatory bowel disease (IBD), 1286 Crohn's disease, 1305 (See also Crohn's disease) home care checklist, 1312c medical management, 1308-1310 nutritional therapy, 1308-1309 pharmacologic therapy, 1308 nursing process, 1310–1312 anxiety reduction, 1311 assessment, 1310 complications management, 1311 continuing and transitional care, 1312-1313 coping measures, 1311 diagnosis, 1310 elimination patterns, 1310 evaluation, 1313 fluid intake, 1311 nursing interventions, 1316-1317 nutrition therapy, 1311 patient education, 1312 planning and goals, 1316 rest promotion, 1311 skin breakdown prevention, 1311 prevalence of, 1304 surgical management, 1309-1310 continent ileostomy, 1310 indications for, 1309 restorative proctocolectomy with IPAA, 1309 total colectomy with ileostomy, 1309 ulcerative colitis, 1305 (See also Ulcerative colitis) Informed consent definition of, 401c valid, 401c Inheritance patterns, 121-124 autosomal dominant inheritance, 121-122 autosomal recessive inheritance, 123 complex genetic conditions, 124 multifactorial inheritance, 124 nontraditional inheritance, 124 x-linked inheritance, 123 Insulin, 1499 complications, 1502 intermediate-acting, 1500 lipodystrophy, 1502 local allergic reaction, 1502 preparations, 1501t rapid-acting, 1501t regimens, 1502 conventional, 1502 intensive, 1502 resistance, 1502 and self-monitoring of blood glucose, 1497 short-acting, 1500 skin preparation, 1502 Somogyi effect, 1502 syringes, 1502 systemic allergic reactions, 1502 type 1 diabetes and, 1500 type 2 diabetes and, 1499 waning, 1502 withdrawing, 1502 Intestinal obstruction, 1302 causes of, 1302 functional/paralytic obstruction, 1302 large bowel obstruction, 1304 mechanical causes of, 1303t mechanical obstruction, 1302 small bowel obstruction, 1303-1304

Intra-abdominal injuries assessment and diagnostic findings, 2195 genitourinary injury, 2195 internal bleeding, 2195 intraperitoneal injury, 2195 management, 2195 Intra-articular fractures, 1159 Intracranial pressure (ICP), 2056 increased, 1996-2009 assessment, 2001 complications, 2001 management, 2001-2004 manifestations, 2000 monitoring of, 2001 nursing process, 2004-2008 pathophysiology, 2000 Intracranial surgery home care check list, 2015c nursing process, 2012–2016 postoperative management, 2011 preoperative management, 2011 Intraoperative phase, 397 nursing activities in, 398c timing of, 397 Intrauterine device (IUD), 1660 hormonal, 1660 nonhormonal, 1660 Intravenous (IV) solutions therapy air embolism and, 267 blood clots and, 269 and bloodstream infections, 267 complications of, 267-269 hypertonic solutions, 266 hypotonic solutions, 266 isotonic solutions, 264-266 nursing management of patient, 266-269 patient education, 269 self-care, 269 transitional care, 269 types of, 264-266 Ionizing radiation carcinogenesis and, 304-305 types of, 304 Irinotecan, 321t IRIS. See Integrated Risk Information System Iron, 886 absorption, 887 overload, 903 stores and metabolism, 887 supplementation, 914 Iron deficiency anemia, 914 assessment and diagnostic findings, 914 causes of, 914 clinical manifestations, 914 medical management, 914-915 nursing management, 915-916 Irritable bowel syndrome (IBS), 1286 abdominal pain and, 1294 assessment and diagnostic findings, 1293-1294 clinical manifestations, 1293 medical management, 1294-1295 nursing management, 1295 pathophysiology, 1293 Ischemic stroke assessment, 2035-2036 clinical manifestations, 2033 medical management, 2036 pathophysiology, 2032-2033 risk factors, 2035c self care, 2029

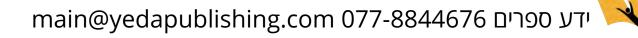
IV ibutilide, for atrial fibrillation, 701 Ixabepilone, 321t Ixazomib, 977, 979t

J

Jackson-Pratt drains, 1360, 1628 Janus Kinase (JAK) inhibitors, 1072t, 1080 Jaundice, 912 gallbladder, 1371 hemolytic, 1371 hepatocellular, 1371 obstructive, 1371-1372 Jaw disorders, 1234 Jejunostomy, 1249 Jejunum, 1209, 1212 Jet injectors, 1503 Job syndrome. See Hyper-immunoglobulin E syndrome (HIES) Joint, 1099–1100 age-related changes, 174 amphiarthrosis, 1099 capsule, 1100 diarthrosis, 1100 dislocations, 1154 effusion, 1107 function, assessment of, 1107 internal derangement of, 1233 space, 1122 synarthrosis, 1099 Joint arthroplasty, 1124, 1147 Joint Commission, 28 on anesthesia, 424-425 Joint Commission National Patient Safety Goals, 2154 Joint instability, 1888t J point, 738 Judaism, 90c Jugular venous distention (JVD), 797 Junctional arrhythmias, 704-705 atrioventricular nodal reentry tachycardia, 704–705, 705f junctional rhythm, 704 nonparoxysmal junctional tachycardia, 704 premature junctional complex, 704 Junctional rhythm, 704 Juxtaglomerular apparatus, 1536

Κ

Kaposi sarcoma, 1022 Kegel exercises, 1614c Keloids, 1852 Keratin, 1799 Keratinocytes, 1799 Keratoconus, 1918 Keratolytic ointment, 1120 Keratoprosthesis, 1919 Kernig sign, 2089, 2089f Kerotoconjunctivitis sicca, 1085 Ketamine, 217 Ketoconazole, 1477 Ketone bodies, 1366, 1490 Ketones, 1497 Ketorolac, 208 Kidney and urinary systems, 1535, 1537, 1541 diagnostic evaluation biopsy, 1552 computed tomography, 1549-1550 cystography, 1551 intravenous pyelography, 1551 kidneys, ureters, and bladder (KUB) x-ray, 1549



magnetic resonance imaging, 1549 MAG3 renogram, 1551 nuclear scans, 1550 nursing care plan, 1547 osmolality, 1538 renal angiography, 1551 renal function tests, 1549, 1549t retrograde pyelography, 1551 specific gravity, 1548 ultrasonography, 1549 urinalysis and urine culture, 1546 urologic endoscopic procedures, 1551 voiding cystourethrography, 1551 function of acid-base balance, regulation of, 1539 antidiuretic hormone, 1538 bladder emptying, 1540 blood pressure, autoregulation of, 1539 electrolyte excretion, regulation of, 1538 older adults and, 1540 osmolarity and osmolality, 1538 prostaglandin secretion, 1539 red blood cell production, regulation of, 1539 renal clearance, 1539 urine formation, 1537 urine storage, 1540 vitamin D synthesis, 1539 waste products, excretion of, 1539 water excretion, regulation of, 1538 health history, 1541 kidnevs blood supply to, 1535 functions of, 1535c nephrons, 1536 physical assessment bladder, percussion of, 1545 costovertebral angle, 1544f kidneys, palpation of, 1543 vulva, urethral meatus, and vagina examination, 1545 ureters, 1536-1537 urethra, 1536-1537 urinary bladder, 1536-1537 Kidney biopsy, 1552 Kidney disorders acute kidney injury, 1564–1570 chronic kidney disease, 1555-1557 end-stage kidney disease, 1570-1577 fluid and electrolyte disturbances in, 1555 nephrosclerosis, 1557-1558 polycystic kidney disease, 1562 primary glomerular diseases, 1558-1562 renal cancer, 1562-1564 and urinary disorders, 1544c risk factors for, 1541t Kidneys burn injuries and, 1866 chemotherapy-related effects, 323 functions, 230 urine volume, 229 Kidney surgery nursing care plan, 1593c–1594c nursing management complications management, 1595 home, community-based, and transitional care, 1595-1596 immediate postoperative care, 1592 perioperative concerns, 1592 postoperative management, 1592 preoperative considerations, 1591-1592

Kidney transplantation, 1596–1600 acute rejection, 1598 contraindications to, 1596 hyperacute rejection, 1598 kidney donation, 1597 postoperative management, 1597-1600 complications management, 1600 home, community-based, and transitional care, 1600 immunosuppressive agents, 1598 infection prevention, 1599 psychological concerns, addressing of, 1599-1600 transplant rejection, assessment for, 1599 urinary function, monitoring of, 1599 preoperative management, 1596-1597 medical management, 1596-1597 nursing management, 1597 psychosocial evaluation, 1597 Killer T cells, 993 King Tube, 2188, 2188f Kirsten ras (KRAS), 304 Klebsiella pneumoniae, 356 Knowledge, skills, and attitudes (KSAs), 9 Kock pouch, 1310 Kupffer cells, 1365 Kyphoscoliosis, 477, 672 Kyphosis, 1096, 1105

L

Labetalol, for hypertension, 874t Labia majora, 1641 Labia minora, 1641 Labor induction, 1665c Labyrinthitis, 1957 Lactational abscess, 1717-1718 Lactobacillus acidophilus, 1677 Lactose intolerance, 1032, 1136, 1295c, 1296t Lactulose, in hepatic encephalopathy, 1382 Lamellae, 1098 Laminar airflow units, 422 Lamivudine (3TC), 1018t Langerhans cells, 1799 Language, "people-first," 145c Lanreotide, 1451 Lansoprazole for gastritis, 1269t for gastroesophageal reflux disease (GERD), 1258t Laparoscopes, 420 Laparoscopic cholecystectomy, 1421, 1422, 1424 Laparoscopic cryomyolysis, 1693 Laparoscopic myolysis, 1693 Laparoscopic myomectomy, 1693 Laparoscopic radical prostatectomy, 1756, 1762 Laparoscopy, 1225, 1653-1654, 1654f Large bowel obstruction, 1304 assessment and diagnostic findings, 1305 clinical manifestations, 1304-1305 medical management, 1305 nursing management, 1305 pathophysiology, 1304 Large intestine, 1209 anatomy and blood supply of, 1210f Larvngeal cancer, 514c Laryngeal mask airway (LMA), 420

Laryngeal obstruction, 513–514 Laryngectomy, 494, 515 Laryngitis, 497, 507-509 Larynx, anatomy, 464 Laser ablation, 859 Laser-assisted in situ keratomileusis, 1920, 1920f Laser hyperthermia, for hepatic metastases, 1406 Lasers, risks of, 423 Laser therapy, 580, 859 L-asparaginase, 322 Latent autoimmune diabetes of adults (LADA), 1488, 1491 Latent reservoir, 1013 Lateral collateral ligament (LCL), 1156 injury, 1156 Lateral epicondylitis, 1155 Late-stage illness, 389 Latex allergy, 1062-1064 assessment and diagnostic findings, 1063 clinical manifestations, 1062–1063 medical management, 1063 nursing management, 1064 Latex condom, 1662 Lavage, 1223, 1256 Laxatives, 1336 Leading Health Care Indicators (LHIs), 8 Leaflet repair, 772, 773f Learning definition of, 58 readiness, 59-60 Ledipasvir-sofosbuvir, 1391 Leflunomide, 1072t Left atrial appendage occlusion (LAAO), 700, 702-703 Left-sided heart failure, 472, 484t, 796 Left ventricular failure. See Left-sided heart failure Legal issues, end-of-life care and, 190 Legg-Calve-Perthes disease, 1126 Legionella pneumophila, 2175 Legionnaires disease, 2175 Leg ulcers, 854-858 arterial ulcers, 855 assessment and diagnostic findings, 855 clinical manifestations, 854-855 compression therapy, 855 débridement, 855-856 hyperbaric oxygenation, 857 negative pressure wound therapy, 857 nursing process, 857-858 pathophysiology, 854 pharmacologic therapy, 855 stimulated healing, 856-857 topical therapy, 856 venous ulcers, 855 wound dressings, 856 Leiomyoma, 1692 Lenalidomide, 963 Lepirudin, for venous thromboembolism, 849r Leptin, 1345 Lesbian, gay, bisexual, transgender, and queer (LGBTQ), 1011, 1649-1650, 1781 Letrozole, 1734, 1734t Leukapheresis, 896t Leukemia, 951 acute, 951 lymphocytic leukemia, 956–957 myeloid leukemia, 955-956



Leukemia (continued) chronic, 957 lymphocytic leukemia, 957–959 myeloid leukemia, 955–956 nursing process, 959–962 assessment, 959 diagnosis, 960 evaluation, 962 nursing interventions, 960-962 planning and goals, 960 Leukemia cutis, 953f Leukocyte adhesion deficiency (LAD), 1006t Leukocytes. See White blood cells (WBCs) Leukocytosis, 951 Leukopenia, 891, 1025, 1084 Leukoplakia, 1230t Leukopoor, 899 Leukotriene modifiers, 637t Leukotrienes, 633, 1041 Leuprolide, 1135, 1693 Levalbuterol, 634 Levator ani, 1642 Level of consciousness (LOC), 1218, 1222 Levin tube, 1063t Levocetirizine, 1051t Levodopa, 2124 Levofloxacin in impetigo, 1835 for urinary tract infections, 1608t Levothyroxine, 406t, 1457 Leydig cell tumors, 1771 LGBTQ. See Lesbian, gay, bisexual, transgender, and queer Lice infestation, 1838-1840 Lichenification, 1808t definition of, 1819 Lichen planus, 1231t Licox catheter system, 2003 Lidocaine, 180t, 698t Lidocaine patches, 1166 Li-Fraumeni syndrome, 129t Ligaments, 464, 1100 Ligation and stripping, 859 Lightning injuries, 1870c Liniments, 1819 Lipase, 1210, 1217 Lipid profiles, 1734 Lipoatrophy, 1016, 1021f, 1502 Lipohypertrophy, 1016, 1502 Lipoproteins, 672 atherosclerosis development and, 729f high-density, 727 low-density, 727 Liposomal therapy, for ovarian cancer, 1702 Liposomes, 1702 Lipotropin, 1450 Lips, 1215 Liraglutide, 1350t Lisinopril for heart failure, 800t for hypertension, 872t Lithotomy position, 435 Lithotripsy, 1235, 1421, 1422 Liver age-related changes in, 1457 anatomy of, 1365-1366, 1365f assessment of, 1365-1369 health history, 1367 physical assessment, 1368-1369 cancer of, 1404-1407 dysfunction, 1404 (See specific diseases)

enlargement, 1394 functions of, 1366-1367 ammonia conversion, 1366 bile formation, 1366 bilirubin excretion, 1366 drug metabolism, 1367 fat metabolism, 1366 glucose metabolism, 1366 protein metabolism, 1366 vitamin and iron storage, 1366 laboratory tests to assess function of, 1370t palpation of, 1394 tenderness of, 1369 Liver abscesses, 1412-1413 amebic, 1412 assessment and diagnostic findings, 1413 clinical manifestations, 1413 medical management, 1413 nursing management, 1413 pathophysiology, 1412 pyogenic, 1412 Liver biopsy, 1369 Liver disease, 939 Liver metastases, 1405-1407 assessment and diagnostic findings, 1405 clinical manifestations, 1405 medical management, 1405 chemotherapy, 1405-1406 immunotherapy, 1406 laser hyperthermia, 1406 percutaneous biliary drainage, 1406 radiation therapy, 1405 transcatheter arterial embolization, 1406 nursing management, 1407 continuing and transitional care, 1407 patient education, 1407 surgical management, 1406-1407 liver transplantation, 1406–1407 lobectomy, 1406 local ablation, 1406 Liver transplantation, 1407-1412 biliary anastomoses, 1408 complications, 1409 bleeding, 1409-1410 infection, 1410 Living donor liver transplantation (LDLT) procedure, 1410 rejection, 1410 end-stage liver disease and, 1408 ethical issues related to, 1408 immunosuppressive agents after, 1408 indications for, 1408 living donor, 1409 Milan criteria, 1406 Model for end-stage liver disease (MELD) score, 1408 nursing management, 1410 continuing and transitional care, 1412 patient education, 1411-1412 postoperative, 1411 preoperative, 1411 split-liver transplant, 1409 surgical procedure, 1408-1412 triple therapy, 1408 Living arrangements, 176–178 Living donor liver transplantation (LDLT), 1409 Living ligature, 1642 Living will, 29 LMM. See Lentigo maligna melanoma

Lobectomy, 581c Lobular carcinoma in situ (LCIS), 1719 Lobules, liver, 1365 Local adaptation syndrome, 101 Local anesthesia, 313 Local conduction blocks, 424, 429 Locked-in syndrome, 1993 Long-acting beta-2 adrenergic agonists (LABA), 616 Long-acting muscarinic antagonists (LAMA), 616 Long-acting reversible contraception (LARC), 1660 intrauterine device, 1660 implant, 1660 Long-term care facilities, older adults and, 172 Look Good Feel Better programs, 1241 Loop diuretics, for hypertension, 872t Loop electrocautery excision procedure (LEEP), 1696 Loose bodies, 1117 Loperamide, 1291 Lopinavir + ritonavir (LPV/r), 1019t Loratadine, 1051t Lorazepam, 381 Lorcaserin, for obesity, 1350t Lordosis, 1105, 1106f Losartan for heart failure, 800t for hypertension, 872t Lotions, wound treatment, 1819-1820 Low back pain, 1113-1117 assessment and diagnostic findings, 1114 causes of, 1113 clinical manifestations, 1114 diagnostic procedures for, 1114c medical management, 1114-1115 nursing management, 1115-1117 pathophysiology of, 1114 preventing acute, 1116c Low-density lipoprotein (LDL), 727 in coronary artery disease (CAD), 727 Lower airway injuries, burn-related, 1872 Lower motor neuron, 1976 Lower respiratory tract disorders atelectasis, 527-530 chest trauma, 589-598 chest tumors, 577-589 pneumoconiosis, 576-577 respiratory infections, 495 Low-molecular-weight heparin (LMWHs), 847 for venous thromboembolism, 848t Low-profile gastrostomy devices (LPGDs), 1250 Lubiprostone, 1290t, 1295 Lumbar disc excision, 2138 Lumbar disc herniations, 2136 Lumbar puncture cerebrospinal fluid analysis and, 1990 headache following, 1990 Lumbar spine vertebrae, 2126f Lumbar support belts, in low back pain, 1115 Lumen, 1219, 1244 Lund and Browder method, 1868-1869 Lung abscess, 551-552 assessment, 552 clinical manifestations, 552 medical management, 552 nursing management, 552 pathophysiology, 551 prevention, 552



Lung cancer, 577-588 metastasis, 579f radiation therapy, 585–588 survival rates, 578t Lungs airway resistance, 466 anatomy, 464-465 capacity, 466 compliance, 466 lobes of, 464, 478c mechanoreceptors in, 470 positioning, 464 reduction, 581c volume, 466 Lung scans, 490 Lung transplantation, 618 Lupus nephritis, 1083 Luteal phase, 1644 Luteinizing hormone (LH), 1449, 1643 Luteinizing hormone-releasing hormone (LHRH) agonists, 1761 Lyme disease, 708 stages of, 2202 Lymph, 818, 820 Lymphadenitis, 860 Lymphadenopathy, 953 Lymphangitis, 860 Lymphatic disorders, 860-861 Lymphatic system, 818 Lymphatic vessels, 819 Lymphedema, 860-861 Lymph node biopsy, 492 Lymph nodes, 993, 996 Lymphocytes, 916, 917, 930 Lymphoid, 951 Lymphoid stem cells, 889, 951 Lymphoid tissues, 987 Lymphokines, 993 Lymphomas, 251 AIDS-related, 1023 classification of, 306t Hodgkin, 969-972 non-Hodgkin, 972-974 Lymphopenia, 930 Lymphoscintigraphy, 826 Lynch syndrome, 125, 1219. See also Colorectal cancer Lyric, 1959, 1960 Lysergic acid diethylamide (LSD), 2214 Lysis, 323

Μ

Macrophages, 633, 726 Macule, 1296 Magic mouthwash, 1237 Magnesium deficit, 252t excess, 252t Magnesium-based antacids, 253 Magnesium-free dialysate, 254 Magnesium hydroxide, 1290t Magnesium imbalance, 251-254 hypermagnesemia, 253-254 hypomagnesemia, 252-253 Magnesium sulfate, in cardiopulmonary resuscitation, 814t Magnetic resonance angiography (MRA), 826 Magnetic resonance-guided focused ultrasound surgery (MRgFUS), 1693 Magnetic resonance imaging-guided core biopsy, of breast, 1715t

Malabsorption, 350 Malaria, 2176 Male artificial urinary sphincter, 1615f Male breast, diseases of, 1739-1740 Male condom, 1662 Male reproductive system, 1744-1777 age-related changes in, 1745t assessment BETTER model, 1746 digital rectal examination, 1746 health history, 1745-1746 physical examination, 1746 PLISSIT model, 1746 testicular self-examination, 1772c diagnostic evaluation, 1747 prostate fluid or tissue analysis, 1747 prostate-specific antigen test, 1747 tests of male sexual function, 1747 ultrasonography, 1747 disorders of, 1751-1752 circumcision, 1775 ejaculation, disorders of, 1751–1752 epididymitis, 1770 erectile dysfunction, 1747-1751 genetic factors in, 1751c hydrocele, 1774 orchitis, 1769-1770 penile cancer, 1775-1776 Peyronie's disease, 1777 phimosis, 1775 priapism, 1776 prostatic disorders, 1752-1769 sexually transmitted infections, 1752 testicular cancer, 1771-1774 testicular torsion, 1770-1771 urethral stricture, 1777 varicocele, 1774 structures of, 1744f Male sterilization. See Vasectomy Malignant bone tumors, 1146 Malignant cells, characteristics of, 308 Malignant, definition of, 303 Malignant hyperthermia, 432-435 Malignant Hyperthermia Association of the United States (MHAUS), 432 Malignant skin tumors, 1852 basal cell carcinoma, 1852 melanoma, 1855–1859 squamous cell carcinoma, 1852 Malunion, 1164 Mammography, 1713 Mammoplasty augmentation, 1739 mastopexy, 1739 reduction, 1739 Mandibular fractures, 1234 Manual traction, 1159, 1175 Maraviroc (MVC), 1020t Marburg virus, 2147t Marshall-Bonney maneuver, 1546 Marsupialization, 1691 Masks, 421 Maslow hierarchy of needs, 6 Mass casualty incident (MCI), 2219 triage categories, 2223t MAST. See Michigan Alcohol Screening Test Mastalgia (breast pain), 1718 Mast cells, 108, 296 Mast cell stabilizers, for allergic rhinitis, 1051-1052 Mastectomy, 1722

Mastitis, 1717 Mastoidectomy, 1950 Mastopexy, 1739 Material safety data sheet (MSDS), 2227 Maximal voluntary ventilation, 486t MDS. See Myelodysplastic syndromes Mean arterial pressure (MAP), 275 Measles, mumps and rubella (MMR) vaccine, 2156 Measures Application Partnership (MAP), 275 Mechanical ventilation, 559-563 classification, 559-561 indications, 559, 560c troubleshooting problems, 564t ventilator modes, 561-562 Medial collateral ligament (MCL), injury to, 1156 Medial epicondylitis, 1154, 1155 Mediastinal tumors, 588, 589 Mediastinoscopy, 492, 493 Mediastinum, 465 Mediating process, 99 Medicaid older adults and, 189 reimbursement by, 52 Medical abortion, 1665, 1666 Medical nutrition therapy (MNT), 1493 Medical-surgical nursing, 24 Medicare, 371, 372 Medicare Hospice Benefit, definition of, 373 Medications analgesic, 208–218 to control postoperative nausea and vomiting, 441t drug interactions, 549t intravenous, 426t ocular, 1907-1909 over-the-counter, 658 preanesthetic, 413 prescriptions, 76 Mediterranean Diet, 730 MedPAC. See Medicare Payment Advisory Commission Medroxyprogesterone, 1135 Medullary depression, 424 Megacolon, 1307 Megakaryocytes, 890 Megaloblastic anemia, 917–919 clinical manifestations, 918 folic acid deficiency and, 917 medical management, 918 nursing management, 918–919 vitamin B₁₂ deficiency and, 917-918 Megaloblasts, 888 Megestrol acetate, 1025 MEI. See Middle ear implantation Meiosis, 120 Melanin, 1799 Melanocytes, 1799 Melanocyte-stimulating hormone, 1799 Melanomas, 1855 Melena, 912 Melphalan, 321t Membranous labyrinth, 1937 Memory, 178 Memory cells, 993 Menarche, 1655 Ménière disease definition of, 1953 dietary guidelines, 1954c Meningeal infections, 2089



Meningeal irritation, 2089, 2089f Meninges, 1969 arachnoid, 1969, 1969f, 1970 dura mater, 1969-1970, 1969f pia mater, 1969, 1969f, 1970 Meningiomas, 2114 Meningitis cerebrospinal fluid values diagnostic, 2090t clinical manifestations, 2089 gonococcal, 2171 pathophysiology, 2089 Meningococcus, vaccination, 2151 Meniscal injuries, 1157 Menisci, 1154 injuries to, 1154-1157 Menopause, 1671-1673 clinical manifestations, 1671-1672 definition of, 1671 health promotion strategies, 1672c medical management, 1672 behavioral strategies, 1673 bone health, 1673 cardiovascular health, 1673 hormone therapy, 1672-1673 hot flashes and, 1673 nutritional therapy, 1673 nursing management, 1673 postmenopausal bleeding, 1671 psychological considerations, 1672 Menorrhagia, 1658 Menotropins, 1667c Menstrual cycle, 1643-1644 hormonal changes during, 1644t Menstruation cultural considerations, 1656 psychosocial considerations, 1655-1656 Mental health, 142, 143 of older adults, 180-186 Mental health disabilities, communicating with people having, 149c Mental status, 664 Meperidine, 214 Mephedrone, 2205 Mercaptans, 1381 6-Mercaptopurine, 321t Merkel cells, 1799 Meshed graft, split-thickness, 1882f Metabolic acidosis, end-stage kidney disease and, 1570 Metabolic bone disorders, 1134-1142 osteomalacia, 1140-1141 osteoporosis, 1134–1140 Paget disease, 1141-1142 Metabolic syndrome, 727 ¹³¹I-metaiodobenzylguanidine (MIBG) scintigraphy, 1475 Metanephrine (MN), 1475 Metaplasia, definition of, 97 Metaproterenol sulfate, 635t Metastasis, definition of, 303 Metastatic bone disease, 1146 Metastatic skin tumors, 1859 Metformin, 1692 Metformin with glyburide, 1505t Methadone, 214 Methicillin-resistant Staphylococcus aureus (MRSA), 533, 1126 description of, 2154-2155 Methimazole, 1463 for hyperthyroidism, 1464t Methohexital sodium, 427t

Methotrexate, 320, 321t Methylcellulose, 1290t Methyldopa for hypertension, 874t 3,4-methylenedioxymethamphetamine (MDMA), 2205 3,4-methylenedioxypyrovalerone (MDPV), 2205 Methylprednisolone, 635t Methyl tertiary butyl ether, 1423 Methylxanthines, 935c Metoclopramide, 441t for gastroesophageal reflux disease (GERD), 1258t Metocurine, 427t Metolazone for heart failure, 800t for hypertension, 872t Metoprolol, 698t for angina, 734t for hypertension, 873t Metoprolol, 698t Metronidazole. for bacterial vaginosis, 1679 for gastritis, 1269t Metropolitan Medical Response Teams Systems, 2220 Metrorrhagia, 1658 MEWS. See Modified Early Warning System Michigan Quality Improvement Consortium (MQIC), 1115 Miconazole, for candidiasis, 1678 Microalbuminuria, 1522 Microbicides, 1011 Microbiome, 1212 Microbiota, 1212 Micrographia, 2124 Microhemagglutination test for Treponema pallidum (MHA-TP), 2169 Micropapillary invasive ductal carcinoma, 1720 Micturition, 1537 Midazolam, 427t Middle ear anatomy of, 1937 conditions of, 1948-1952 endoscopy, 1943 masses of, 1939 Middle ear implant (MEI), 1960 Mifepristone for abortion, 1665c for fibroids, 1693 Miglitol, 1505t Migraine, 2026 headache, 2027 phases, 2027 types, 2027 Milk thistle (Silybum marianum), 1395 Miller-Fisher variant, 2103 Milrinone, 803 Mineralocorticoids, 1474 Mineral oil, 1290t Minimally conscious state, 1993 Minimally invasive surgery, 396 Mini-Mental State Examination (MMSE), 178 Minocycline, 1058 Minorities, 73, 76 Minoxidil, for hypertension, 874t Minute ventilation, 485 Mirtazapine, 181 Misoprostol for abortion, 1665c for gastritis, 1269t

Mithramycin, 251 Mitomycin, 323, 324 Mitomycin C, 324 Mitosis, 120 Mitotic spindle inhibitors, 321t Mitoxantrone, 2097 Mitral (apical) area, 668f Mitral valve prolapse, 766-767 regurgitation, 767-768 stenosis, 768 Mitral valve prolapse, 766-767 assessment of, 767 clinical manifestations of, 767 diagnostic findings of, 767 medical management of, 767 nursing management of, 767 pathophysiology of, 767 Mitrofanoff umbilical appendicovesicostomy, 1620 Mivacurium, 426t Mixed pain, 199t Mixed urinary incontinence, 1612. See also Urinary incontinence MLM. See Mucosal lentiginous melanoma Model for End-Stage Liver Disease (MELD) classification, 1408 Moderate sedation, 429 description of, 429 patient monitoring in, 429-430 Modified Early Warning System (MEWS), 295 Modified radical mastectomy, 1723 MODS. See Multiple organ dysfunction syndrome Moexipril, for hypertension, 872t Mohs micrographic surgery, 1853, 1854 Moisture retentive dressings, 1817-1818 skin, 1816 Moisture-retentive dressings, 1817-1818 calcium alginates, 1818 foam dressings, 1818 hydrocolloids, 1818 hydrogels, 1818 Molecular adsorbent recirculating system (MARS), 1393 Moles, 1852 Molluscum contagiosum, 1024 Molotov cocktail, 2231 Mondor disease, 1719 Moniliasis, 1230t Monitored anesthesia care (MAC), 416, 430 Monoclonal antibodies (MoAbs), 330-331 cancer vaccines, 331-332 chimeric, 332 cytokines, 332 human, 330 hybridomas, 330, 330f production of, 330 Monoclonal gammopathy of undetermined significance (MGUS), 957, 975 Monoclonal protein, 974 Monocytes, 884, 889 Mononuclear leukocytes. See Monocytes Monotherapy, 645 Monro-Kellie hypothesis, 1993, 2000 Montelukast, 1052, 1052t Moral dilemmas, 25 Moral distress, 25 Moral integrity, 28 Moral problems, 25



Moral uncertainty, 25 Morbidity and Mortality Weekly Report (MMWR), 2149 Morning hyperglycemia, 1502 Morphine, 211t, 212 characteristics of, 213t Morphine-3-glucuronide (M3G), 213 Morphine-6-glucuronide (M6G), 213 Morphine sulfate (MS), 426t Morton neuroma, 1121 Motion sickness, 1953 Motivation, 58 Motor dysfunction, 269, 2033 Motor pathways, 1975-1977 Motor system, examination of, 1980-1981 Mourning after death, 384–385 anticipatory, 384-385 assessment of, 383c complicated, 384 definition of, 384 loss and, 385 six processes of, 385 Mouth care, 1232, 1236 MRI. See Magnetic Resonance Imaging MRSA. See Methicillin-resistant Staphylococcus aureus MSDS. See Material safety data sheets Mucositis, 318 chemotherapy agents and, 320 definition of, 318 Mucus hypersecretion, 633 Multidetector-computed tomography (MDCT), 825 Multidetector CT (MDCT), 679 Multidisciplinary action plans (MAPs), 9 Multidrug-resistant organisms (MDROs), 1005 Multifactorial inheritance, 124 Multimodal analgesia, 197, 206-218 Multiple chronic conditions (MCC), 141, 155-156 Multiple endocrine neoplasia, 129t Multiple myeloma, 974–981 assessment and diagnostic findings, 975-976 clinical manifestations, 975 complications management, 977-979 CRAB features, 975 medical management, 976-977 nursing management, 980-981 older adults and, 980 pathophysiology, 974-975 and peripheral neuropathy, 980 Multiple organ dysfunction syndrome (MODS), 297-298 burn injuries and, 1874 clinical manifestations of, 297-298 medical management, 298 nursing management, 298 pathophysiology of, 297 Multiple sclerosis (MS), 2094 home care checklist, 2100c predictors of fatigue, 2098 signs and symptoms of, 2095 Multiple-test dipstick, 1548, 1607 Multiple trauma, 2192–2193 assessment and diagnostic findings, 2192 causes of, 2192 management, 2192-2193 Mupirocin in impetigo, 1835

Murmurs, 670 characteristics of, 671c Muscle, 1118 actions, 1101 antagonists, 1101 atrophy, 1097 contraction, 1101 cramps, 1104 exercise and disuse, 1191c hypertrophy, 574 skeletal, 1100 strength and size, 1108 synergists, 1101 tone, 1101 Muscle relaxants depolarizing, 426t nondepolarizing, 426t–427t Muscle setting exercises, 1169, 1169c Muscular dystrophies, 2132-2133 Musculoskeletal disorders, 1113-1148 bone tumors, 1145-1148 foot problems, 1119-1122 low back pain, 1113-1117 metabolic bone disorders, 1134-1142 musculoskeletal infections, 1142-1145 upper extremity disorders, 1117-1119 Musculoskeletal infections, 1142-1144 osteomyelitis, 1142-1143 septic (infectious) arthritis, 1145 Musculoskeletal sports injuries, 1194t Musculoskeletal system, 1097-1112 age-related changes of, 1103t assessment, 1101 diagnostic evaluation arthrocentesis, 1111 arthrography, 1110 arthroscopy, 1110-1111 biopsy, 1111 bone densitometry, 1110 bone scan, 1110 computed tomography, 1109 electromyography, 1111 laboratory studies, 1111-1112 magnetic resonance imaging, 1109–1110 x-rays studies, 1108 health history, 1104 altered sensations, 1104 common symptoms, 1104-1105 pain, 1104 past health, social, and family history, 1104 physical assessment, 1105-1108 bone integrity, 1106-1107 gait, 1106 joint function, 1107-1108 muscle strength and size, 1108 neurovascular status, 1108 posture, 1105-1106 skin, 1108 structure and function of, articular system, 1099–1100 skeletal muscle system, 1100-1101 skeletal system, 1097-1098 Musculoskeletal trauma amputation, 1193-1195 clavicle, 1178-1179 contusions, strains, and sprains, 1153 elbow, 1180 femoral shaft, 1186, 1191 fibula, 1192 fractures, 1178-1186 hand, 1181

hip, 1183-1184 humeral neck, 1179 humeral shaft, 1179-1180 joint dislocations, 1154 ligaments, injury to, 1154-1157 menisci, injury to, 1154-1157 occupation-related, 1193 pelvis, 1181-1183 radial and ulnar shafts, 1181 radial head, 1180 rib, 1192 sports-related, 1193 tendons, injury to, 1154-1157 thoracolumbar spine, 1193 tibia, 1192 wrist, 1181 Myasthenia gravis, 1968, 2100–2103 Mycobacterium avium complex (MAC) disease, 1021 Mycophenolate mofetil, 1408, 1598 Mycophenolic acid, 1598t Mycoplasma pneumoniae, 537t Mycotic aneurysms, 838 Mydriatics, 1908, 1908t Myelin, 2103 Myelodysplastic syndromes (MDS), 962-965 assessment and diagnostic findings, 963 clinical manifestations, 963 medical management, 963-964 nursing management, 964-965 Myelofibrosis, 965, 966, 966t Myelogram, for low back pain, 1114c Myeloid, 885 Myeloid stem cells, 885, 887 Myelomas, classification of, 306t Myelopoiesis, 889 Myeloproliferative neoplasms essential thrombocythemia, 967-968 polycythemia vera, 965-967 primary myelofibrosis, 968-969 Myelosuppression, 323 Myocardial infarction (MI), 737-745 assessment of, 738-740 cardiac rehabilitation, 741 clinical manifestations, 738 definition of, 737 diagnosis of, 738-740 electrocardiogram, 738-739 evaluation, 745 health promotion, 745c medical management, 740-741 nursing care, 743c-744c nursing interventions, 742–745 pathophysiology, 737–738 Myocardial perfusion, 653, 678 Myocarditis, 787–788 Myofascial pain, 1233 Myoglobin, 739-740 Myoglobulin, 1101 Myomas, 1692 Myomectomy, 1693 Myopia, 1903f Myotonic muscular dystrophy type 1, 128t MyPlate Food Guide, 1495 Myringotomy, 1949 Myxedema, 1460

Ν

Nabothian (retention) cysts, 1651 N-acetylcysteine, 1392



Nadir, definition of, 355 Nadolol for hypertension, 873t for variceal bleeding, 1380t Nafarelin acetate, 1667c Nails, 1800 clubbing of, 1809 cuticle, 1800 growth, 1800 inspection, 1809 Nalbuphine, 215 Naltrexone/bupropion, for obesity, 1350t NANDA International (NANDA-I), 15 Nanoparticle albumin-bound paclitaxel, 1439 Nasal cavity, 464f Nasal corticosteroids, 500t Nasal endotracheal catheter, 425f Nasal fractures, 513 Nasal obstruction, 512-513 Nasoduodenal tube, 1246 Nasoenteric tube, 1245f Nasogastric (NG) tube, 1241, 1245 Nasojejunal tube, 1246, 2046 NASPE-BPEG code. See North American Society of Pacing and Electrophysiology and the British Pacing and Electrophysiology Group code Nateglinide, 1505t National Association of Orthopaedic Nurses (NAON), 1193 National Center for Complementary and Integrative Health (NCCIH), 77, 335 National Center for Health Statistics (NCHS), 157 National Cholesterol Education Program (NCEP), 730 National Comprehensive Cancer Network (NCCN), 308 National Consensus Project for Quality Palliative Care, 368 National Disaster Medical System, 2220t National Health and Nutrition Examination Survey (NHANES), 866 National Health Security Strategy, 2219 National Heart, Lung, and Blood Institute (NHLBI), 719 National HIV/AIDS Strategy for the United States: Updated to 2020, 1008 National Hospice and Palliative Care Organization (NHPCO), 369 National Human Trafficking Hotline, 2213 National Incident Management System (NIMS), 2219 National Institute for Occupational Safety and Health (NIOSH), 306, 1944 National Institute of Health (NIH), 117 National Institute of Neurological Disorders and Stroke (NINDS), 1165 National Institute on Deafness and Other Communication Disorders (NIDCD), 1944 National Institute on Drug Abuse, 212 National Institutes of Health Stroke Scale (NIHSS), 2036 National Medical Response Teams for Weapons of Mass Destruction (NMRT), 2220t National Patient Safety Goals (NPSGs), 399, 411 National Sexual Assault Hotline, 2212, 2213

National Terrorism Advisory System (NTAS), 2219 Natriuretic peptides, 232 Natural disasters, 2180, 2183, 2229-2230 preparedness and response, 2227 Natural immunity, 988 Natural killer (NK) cells, 889 Nausea and vomiting intraoperative period, 431 NCCIH. See National Center for Complementary and Integrative Health NCCN. See National Comprehensive Cancer Network Nebivolol, for hypertension, 873t Neck dissection, 1238-1244 and chyle fistula, 1240 and hemorrhage, 1242-1243 lymphatic drainage of head and neck, 1239f and nerve injury, 1243 nursing process airway clearance, 1240 assessment, 1239 communication methods, 1241 complications management, 1242-1243 continuing and transitional care, 1244 diagnosis, 1239-1240 evaluation, 1244 home care checklist, 1243c nursing interventions, 1240-1244 nutritional status, 1240-1241 pain relief, 1240 patient education, 1243 physical mobility, 1242 planning and goals, 1240 postoperative care, 1240 preoperative patient education, 1240 rehabilitation exercises, 1242f supporting patient and caregivers, 1241 wound care, 1240 radical, 1238 reconstructive techniques, 1239 selective, 1239 Neck immobility, 2089 Necrotizing gingivitis, 1231t Necrotizing pancreatitis, 1429. See also Pancreatitis Needle biopsy, 313 Negative feedback, 97 definition of, 104 Negative-pressure (vacuum) devices, 1749t, 1751 Negative pressure wound therapy, 857 Neglect, elder, 189 Neisseria gonorrhoeae, 2169 Neisseria meningitidis, 2088 Nelfinavir (NFV), 1020t Neomycin, in hepatic encephalopathy, 1382 Neoplasia, definition of, 302 Neoplastic disease, 998–999 Neovascularization, 1922 Nephrectomy, 1563 Nephritic syndrome, acute, 1558-1560 Nephritis, 1083 Nephrolithiasis, 1620–1625 assessment and diagnostic findings, 1621 clinical manifestations, 1621 interventional procedures, 1622-1624 medical management, 1621-1624 nutritional therapy, 1622 nursing process, 1624-1625

assessment, 1624 diagnosis, 1624 evaluation, 1625 home, community-based, and transitional care, 1625 nursing interventions, 1624 planning and goals, 1624 pathophysiology, 1620–1621 predisposing factors, 1621 surgical management, 1624 Nephrons, 1535 Nephropathy, 1522-1523 assessment and diagnostic findings, 1522-1523 clinical manifestations, 1522 diabetes and, 1522 management, 1523 Nephrosclerosis, 1555, 1557-1558 benign, 1558 treatment of, 1558 Nephrotic syndrome, 1555, 1561-1562 assessment and diagnostic findings, 1561-1562 clinical manifestations, 1561 complications, 1562 and edema, 1561 medical management, 1562 nursing management, 1562 pathophysiology, 1561, 1561f Nephrotoxic, 1566 Nerve agents, 2236 clinical manifestations of, 2236 treatment of, 2236 Neuraxial analgesia, 207 Neurodegenerative, 1023, 2122 Neuroendocrine tumors (NETs), 1442 Neurofibromatosis, 1852 Neurogenic bladder flaccid bladder, 1617 spastic bladder, 1617 Neurogenic shock description of, 296 medical management, 296 nursing management, 296 risk factors, 292c Neuroimaging, 2091, 2092 Neurologic assessment alerts, 2092 Neurologic disorders critical care flowsheet, 2006f genetics of, 1979c symptoms of, 1977–1978 Neuromodulation, 1614c Neuromuscular blockers, 424 Neuromuscular respiratory failure, 2102 Neuropathic pain, 201-202 classification of, 199t definition of, 198 mechanisms, 202 pathways, 200f Neuropathy, 1493 Neuropeptide Y (NPY), 1345 Neuroplasticity, 197, 202 Neurotransmitters, 1967, 1967t Neurovascular status, 1108 Neutropenia, 929-930 causes of, 929c clinical manifestations, 929 definition of, 302 medical management, 930 nursing management, 930 Neutrophils, 989 Nevirapine (NVP), 1019t



NHL. See Non-Hodgkin lymphomas NHPCO. See National Hospice and Palliative Care Organization NIC. See Nursing Interventions Classification Nicardipine for hypertension, 872t for pheochromocytoma, 1476 Nicotine stomatitis, 1231t NIDCD. See National Institute on Deafness and Other Communication Disorders Nifedipine long acting for hypertension, 872t Nightingale, Florence, 5 NIH. See National Institute of Health Nikolsky's sign, 1867 Nilotinib, 955 NIOSH. See National Institute for Occupational Safety and Health Nipple discharge, 1717 Nipple inversion, 1710, 1711c Nisoldipine, for hypertension, 872t Nissen fundoplication, 1257 Nitrates, for angina, 734t Nitrofurantoin, for urinary tract infections, 1608t Nitrogen mustard, 321t Nitroprusside, 285t Nitrosoureas, 321t Nitrous oxide, 425t Nivolumab, 1856 Nizatidine, for gastritis, 1269t NM. See Nodular melanoma N-methyl-D-aspartate (NMDA) receptor antagonist, 201 NOC. See Nursing Outcomes Classification Nociception modulation of, 200f perception of, 200f transduction of, 200f transmission of, 200f Nociceptive pain, 198-201 classification of, 199t description of, 198-199 transduction of, 199-201 transmission of, 201 Nociceptors, 199 Nocturia, 661 Nocturnal penile tumescence tests, 1747, 1748 Nodular goiter, 1467 Nodule, 1746 Nonalcoholic fatty liver disease (NAFLD), 1368 Nonalcoholic steatohepatitis (NASH), 1368 Nonbullous impetigo, 1835 Noncompensatory pause, 688 Noncompliance, 798 Nondepressed skull fractures, 2057 Nondisjunction, 120 Nonfatal drowning, 2199-2200 management, 2199-2200 Nongerminal tumors, 1771 Non-Hodgkin lymphomas (NHL), 972-974 assessment and diagnostic findings, 973 classification system, 973 clinical manifestations, 973 extranodal location, 972f medical management, 973-974 nursing management, 974 Nonmaleficence, 25c Non-nucleoside reverse transcriptase inhibitors, 1016, 1019t Nonnutritive sweeteners, 1496

Nonopioid analgesics, 199 administration of, 208 adverse effects of, 208-209 in skeletal traction, 1176 Nonparoxysmal junctional tachycardia, 704 Nonrebreathing mask, 613 Nonselective débridement, 856 Nonseminoma testicular cancers, 1771 Non-sulfonylurea insulin secretagogues, 1505t Nontraditional inheritance, 124 Nontreponemal or reagin tests, 2169 Nonunion, 1152, 1164 Norepinephrine, 795 in cardiopulmonary resuscitation, 814t Norethindrone acetate, 1694 Normal flora, 2148 Normal heart sounds, 650, 668 Normal saline (NS), in diabetic ketoacidosis, 1515 Normochromic, normocytic anemia, 916 North American Society of Pacing and Electrophysiology and the British Pacing and Electrophysiology Group code (NASPE-BPEG code), 716c Nortriptyline, 217 Nose anatomy of, 463 physical assessment, 476 Nosebleed. See Epistaxis Nothing-by-mouth (NPO), 535t NPH insulin, 1500 NPSGs. See National Patient Safety Goals NSAID-induced kidney disease, 1567 NSAIDs. See Nonsteroidal anti-inflammatory drugs Nuchal rigidity, 494, 501 Nuclear radiation exposure, 2237-2239 acute radiation syndrome, 2238-2239 decontamination, 2238 exposure, 2238 measurement and detection, 2237-2238 radiation, types of, 2237 survival, 2239 Nucleated RBCs, 968 Nucleic acid amplification tests (NAATs), 2169 Nucleic acid sequence-based amplification (NAT), 1015-1016 Nucleoside reverse transcriptase inhibitors (NRTIs), 1018t Null lymphocytes, 993 Numeric Rating Scale (NRS), 204 Nurse navigators, 35 Nursing Outcomes Classification (NOC), 17, 18c Nursing process, 12-23 definition of, 12 documentation of outcomes, 19 example of plan of nursing care, 20c-22c hospitalized postoperative patient, 444-445 steps of, 12-19 assessment, 13-15 diagnosis, 15-16 evaluation, 19 implementation, 17-19 planning, 16-17 taxonomy of nursing practice, 23 Nutritional therapy ascites, 1373 Nutrition labels, 783, 1495 Nutritive sweeteners, 1496

Nystagmus definition of, 1953 Nystatin, for candidiasis, 1678 OA. See Osteoarthritis Obesity, 1342 android, 1346, 1348f assessment and diagnostic findings, 1345-1347 body mass index, 1345, 1347f, 1347t waist circumferences, 1346 waist-to-hip ratio, 1346 definition of, 1342 diseases/disorders associated with, 1344c, 1344feconomic burden of, 1343 emergency nursing and, 2185 epidemiology of, 1343 and foot problems, 1119 gynoid, 1346, 1348f lifestyle modification for, 1347-1349, 1348c caloric dietary intake, decreasing, 1348 healthy eating strategies, 1349c healthy sleep habits, 1349 physical activity, increasing, 1348 medical management, 1347-1351 medications associated with, 1346c nonsurgical interventions for, 1349-1351 intragastric balloon therapy, 1351 vagal blocking, 1351 nursing management, 1352-1353 in older adults, 1351 pathophysiology, 1344-1345 pharmacologic therapy for, 1349, 1350t pressure injury and, 1354 prevalence of, 1343, 1343f surgical management, 1354-1355 and nursing process, 1355-1360 Obesity hypoventilation syndrome, 1352 Obesogenic, 1344 Obstructive jaundice, 1371–1372 Obstructive sleep apnea (OSA), 510-511 Occlusive dressings, 1817 Occupational and Safety Health Administration (OSHA), 326 Occupational Safety and Health Act (OSHA), 306 Occupation-related musculoskeletal disorder, 1193 Octreotide, 1273 Odynophagia, 506 Office of Emergency Management (OEM), 2220 Office of Emergency Services (OES), 2220 Office of Inspector General (OIG), 371 Off-pump coronary artery bypass (OPCAB) surgery, 750, 750f Ointments, wound care, 1874 Olanzapine, 1346t Older adults altered drug responses in, 180t body tissues of, 418 chronic health conditions of, 167f genetic concepts and, 169c genitourinary disorders, 172 health care needs of, 7 health status of, 177 intraoperative period, 418 legal issues affecting, 190-191 liver, changes in, 1367, 1367c



Older adults (continued) medication regimens, 180 mental health problems in, 180-186 delirium, 182 dementia, 186 depression, 181 substance abuse, 181 MyPlate for, 174f nursing care of, 168 oral conditions in, 1232c postoperative care for, 441 preoperative assessment for, 410c pseudobulbar affect in, 2017 sexual function in, 172 sleep complaints in, 173-174 smoking in, 171 social services for, 189 upper respiratory tract disorders, 495c urinary incontinence, 187-188 vaccinations, 188 Older Americans Act, 189 Oligodendroglial tumors, 2113 Oliguria, 234, 245, 432, 440, 448, 805 Olmesartan, 872t Omalizumab, 638t, 639 Ombitasvir-paritaprevir-ritonavir with dasabuvir, 1391 Omega-3-acid ethyl esters, 803 Omentum, 1276 Oncotic pressure, 227, 282 Ondansetron, 215 On Death and Dying, 388 Oophorectomy, 1694 Open fractures, 1180 Opening snap, heart sounds, 670 Open lung biopsy, 553 Open reduction with internal fixation (ORIF), 1139, 1147 Opioid analgesics, 209-210 addiction, 211 administration of, 210 dual-mechanism of, 214 equianalgesic dose chart for, 211t in skeletal traction, 1176 tolerance, 211 Opioid dose-sparing effect, 207 Opioid-induced hyperalgesia (OIH), 212 Opioid naïve, 207 Opportunistic infections, 1007 Opposition, 41c Opsonization, 992 Optical coherence tomography, 1902 Oral cancers, 1235-1236 alcohol and tobacco use and, 1235 clinical manifestations, 1235 diagnostic evaluation, 1236 Human papillomavirus (HPV) vaccine and, 1236 medical management, 1236 nursing management, 1236 pathophysiology, 1235 risk factors for, 1235 Oral cavity, 1229 abnormalities of, 1230t-1231t dental plaque and caries, 1229-1233 and nursing management, 1233 continuing and transitional care, 1238 food and fluid intake, 1237 home care checklist, 1238t infection prevention, 1232 mouth care, 1232

pain and discomfort reduction, 1237 patient education, 1234 positive self-image, 1237 periapical abscess, 1233 Oral cholecystography, 1421 Oral contraceptives, 1661 Oral endotracheal intubation, 425f Oral glucose tolerance test (OGTT), 1491 Oral hairy leukoplakia, 1231t Oral health, 1229 Oral hygiene, 1233 Oral rehydration salts (ORS), 2167 Orbital cellulitis, 1929 Orbital fractures, 1924 Orbital trauma, 1923 Orbits benign tumors of, 1929-1930 malignant tumors of, 1930 surgeries, 1931 Orchiectomy, 1773, 1775 Orchitis, 1769-1770 Oregon Death With Dignity Act, 387 Orexigenic, 1345 Organ of Corti, 1938 Orlistat, for obesity, 1350t Orogastric tube, 2195 Oropharyngeal candidiasis HIV infection and, 1025 Orthopedic surgery, patient undergoing, 1133, 1133c joint replacement, 1133 total hip arthroplasty, 1185 total knee arthroplasty, 1134 Orthopnea, 471, 535, 662, 796 Orthoses, 45, 1168 Orthotopic liver transplantation (OLT), 1408 Osmolality, 1244-1245 Osmolarity, 229, 1538 OsmoPrep, 1223 Osmoreceptors, 232-233 Osmosis, 226 Osmotic diuresis, 228 Osmotic pressure, 227 Ossicles, 1937 Ossiculoplasty, 1950 Ossification, 1098 Osteitis deformans. See Paget disease Osteoarthritic nodules, 1108 Osteoarthritis (OA), 1122-1124 clinical manifestations, 1123 joint space narrowing and osteophytes, 1122, 1123f medical management, 1123 exercise, 1123 goals of management, 1123 pharmacologic therapy, 1123-1124 surgical management, 1122 nursing management, 1123 pathophysiology, 1122-1123 primary, 1122 risk factors for, 1122 secondary, 1122 x-rays, 1123 Osteoblasts, 1098 Osteochondroma, 1145 Osteoclasts, 1098 Osteocytes, 1098 Osteogenesis, 1098 Osteoid osteoma, 1145 Osteolysis, 1134

Osteomalacia, 1140–1141 assessment and diagnostic findings, 1140 gerontologic considerations, 1140 medical management, 1140-1141 pathophysiology, 1140 Osteomyelitis, 1142–1144 acute, 1142 assessment and diagnostic findings, 1142 causes of, 1142 chronic, 1142 clinical manifestations, 1142 contiguous-focus, 1142 diabetic, 1142 hematogenous, 1142 medical management, 1143 pharmacologic therapy, 1143 surgical management, 1143 nursing process, 1143-1144 pathophysiology, 1142 patient with, 1144c prevention, 1142-1143 Osteon, 1098 Osteopenia, 1134 Osteophytes, 1122 Osteoporosis, 1134-1145 assessment and diagnostic findings, 1137 associated with intake of calcium, 250 gerontologic considerations, 1134-1135 medical management, 1137 nursing process, 1139 pathophysiology, 1135-1136 prevention, 1134-1135 primary, 1134 risk factors, 1136 secondary, 1134-1135 Osteoporotic vertebral fractures, 1114 Osteoprotegerin (OPG), 1099 Osteosarcoma, 1146 Osteotomy, 1120, 1124 Otalgia, 1946 Otitis media, 505, 509, 1949, 2089 Otorrhea, 1948, 1948t Otosclerosis, 1952-1953 description of, 1952 stapedectomy, 1952 Otoscopic examination, 1938–1940 Ototoxicity, 1957 Outcome and Assessment Information Set (OASIS), 50 Ovarian cancer, 1700-1702 and ascites, 1702 assessment and diagnostic findings, 1701 clinical manifestations, 1701 epidemiology, 1700-1701 family history and, 1700 nursing management, 1702 pathophysiology, 1701 pharmacologic therapy, 1701-1702 recurrence of, 1702 risk factors, 1700 staging of, 1701c surgical management, 1701 Ovarian cysts, 1692-1693 Ovarian hyperstimulation syndrome (OHSS), 1667 Ovaries, 1642 Overflow incontinence, 1612 Overweight, 1347t, 1493 Ovulation, 1643 Ovulation detection methods, 1663 Ovulation index, 1666



Ovulation, pharmacologically induced, 1666-1668 Oxalate stones, 1622 Oxaliplatin, 321t, 322, 1279 Oxandrolone 1884 Oxycodone, 213 Oxygen administration devices, 610t Oxygen administration methods, 609-614 Oxygen masks, 613 Oxygen saturation description of, 489 monitoring of, 487 Oxygen supplementation, in airway obstruction, 2187 Oxygen therapy, 608-609 Oxygen toxicity, 609 Oxygen transport, 465 effects of pressure on, 469 Oxyhemoglobin, 887 Oxyhemoglobin dissociation curve, 469, 469c Oxymorphone, 213 equianalgesic dose chart for, 210, 211t Oxytocin, 1450

Ρ

Pacemakers, in arrhythmia, 715-719 complications with, 717-719, 718c, 718t design, 715-716 dual-chamber pacing, 717 elective replacement indicator, 715 generator functions, 716-717 single-chamber atrial pacing, 717 spike, 717 surveillance of, 720 synchronized biventricular pacing, 717 transcutaneous, 716f types of, 715-716 VVI pacing, 717 Packed red blood cells (PRBCs), 896 Paclitaxel, 321t PACU. See Postanesthesia care unit Paget disease, 1141-1142 assessment and diagnostic findings, 1141 clinical manifestations, 1141 medical management, 1141-1142 pathophysiology, 1141 Paget-Schroetter syndrome, 846 Pain acute, 198 assessment of, 202-205 breakthrough, 198 during cardiac surgery, 680 categories of, 198-203 chronic, 198 classification of, 199t definition of, 198 effects of, 198t end-of-life care, 377 genitourinary, 1542t location of, 203 modulation of, 201f, 202 musculoskeletal, 1102-1103 neuropathic, 198, 199t, nociceptive, 198-202, 199t patient reports of, 202, 203c perception of, 198 in postanesthesia units, 442-443 reassessment of, 206 types of, 198-203 unrelieved, 198t

PAINAD (Pain Assessment IN Advanced Dementia), 206 Pain Assessment IN Advanced Dementia. See PAINAD Pain management case study, 194 dosing regimens, 207 nonpharmacologic, 218, 220c nonpharmacologic measure, 498 nursing implications, 219 pharmacologic, 206-218 plans of care, 337c postsurgical patients, 447, 448f preoperative, 408 responsibility for, 206 sickle cell disease and, 924 subcutaneous system, 448f Palifermin, 336 Palindromic rheumatism, 1091 Palliation, definition of, 302, 312 Palliative care, 387c definition of, 369–370 for dyspnea, 379c at the end of life, 369-371 outpatient, 371 Palliative sedation, definition of, 386 Palmar flexion, 41c Palmar-plantar erythrodysesthesia, 1328 Palmer method, 1869 Palpation deep, 84f definition of, 84-85 light, 84f for tactile fremitus, 480f thoracic, 479-480 Palpitations, 658 Pamidronate, 251 Pancreas age-related changes, 1418 anatomy of, 1417 disorders of, 1429-1443 cancer of pancreas, 1438-1439 hyperinsulinism, 1442 pancreatic cysts, 1438-1439 pancreatic islet tumors, 1442 pancreatitis, 1429-1437 tumors of head of pancreas, 1440-1442 ulcerogenic tumors, 1442-1443 endocrine, 1417 exocrine, 1417 function of, 1417 Pancreatic cancer, 1438–1439 assessment and diagnostic findings, 1439 clinical manifestations, 1439 and diabetes, 1439 incidence of, 1438 medical management, 1439-1440 nursing management, 1440, 1440c risk factors, 1438 survival rate, 1439 Pancreatic cells, transplantation of, 1504 Pancreatic cysts, 1438 diagnosis of, 1438 nursing management, 1440 Pancreatic insufficiency, 1296t Pancreatic islet tumors, 1442 Pancreatic necrosis, 1433 Pancreaticoduodenectomy (Whipple procedure or resection), 1441, 1441f Pancreaticojejunostomy, 1437 Pancreatitis

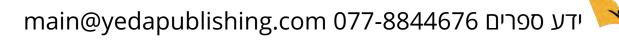
acute, 1429 assessment and diagnostic findings, 1430 clinical manifestations, 1430 complications and management, 1432 continuing and transitional care, 1433 medical management, 1431 nursing care plan, 1435c-1436c nursing management, 1432-1433 in older adults, 1429 pathophysiology, 1429 self-care, 1433 chronic, 1429 assessment and diagnostic findings, 1437 clinical manifestations, 1436 medical management, 1437, surgical management, 1437 description of, 1416 severity of, prediction of, 1430c Pancuronium, 427t Pancytopenia, 968 Panhypopituitarism, 1450 Panretinal photocoagulation, for diabetic retinopathy, 1521 Pantoprazole, 1431 for gastritis, 1269t for gastroesophageal reflux disease (GERD), 1258t Papanicolaou (Pap) smear, 1651 Papaverine, 1750 Papilledema, 1902, 2115 Papule, 1806t Paracentesis, for ascites, 1374 Paradoxical pulse. See Pulsus paradoxus Paradoxical tuberculosis-associated immune reconstitution inflammatory syndrome (TB-IRIS), 1021 Paralysis, 2105 Paranasal sinuses, 463f Paraphimosis, 1775 Paraplegia, 1976, 2070 Parasympathetic nervous system, 1975 Parathormone, 1470 Parathyroidectomy, 1471 Parathyroid glands, 1470, 1470f functions, 230 hyperparathyroidism, 1470-1472 hypoparathyroidism, 1472-1473 pathophysiology, 1470 Parathyroid hormone (PTH), 1098, 1136 associated with hyperparathyroidism, 250 functions, 230 serum calcium level and, 248 Paravertebral anesthesia, 429 Parenteral fluid therapy, 264-269 intravenous solutions, 264-269 purpose of, 264 Parenteral nutrition, 1286 administration methods, 1245 central method, 1314 implanted vascular access ports, 1315 percutaneous central catheters, 1314-1315, 1315fperipherally inserted central catheters, 1315 peripheral method, 1314 surgically placed central catheters, 1315 complications of, 1316, 1317t discontinuation of, 1315-1316 formulas, 1314 goals of, 1313



Parenteral nutrition (continued) home care checklist, 1318c indications for, 1313, 1313t initiation of, 1317 nursing process, 1316 older adult patients and, 1318 Paresthesia, 1104 Parkinson's disease, 2125t strategies for patient, 2128c Paronychia, 1809 Parotitis, 1235 Paroxetine, 214 for depression, 181 Paroxysmal, 691 Paroxysmal atrial tachycardia (PAT), 704 Paroxysmal nocturnal dyspnea (PND), 662 Paroxysmal supraventricular tachycardia (PSVT), 705 Partial rebreathing mask, 613 Partial thromboplastin time (PTT) reference range, 673t Pasero Opioid-Induced Sedation Scale, 216c Passive dressings, skin, 1816 Passive external rewarming method, 2198. See also Hypothermia Pastes, wound care, 1820 Patch, 1806t Patch testing, 1056 Patellar reflex, 1983 Pathogen-associated molecular patterns (PAMPs), 990 Patient basic needs, 6 as consumer of nursing and health care, 5 emotional support to, 455 hospitalized postoperative, 444-445 receiving in clinical unit, 445 surgical, 418 Patient-controlled analgesia (PCA), 207-208 Patient-controlled epidural analgesia (PCEA), 410 Patient education activities of daily living, 37 diabetes, 1507 nursing process for, 60-62 pain rating scale use, 203c teaching plan, 16-17 wound care instructions, 453c Patient positioning perioperative injury, 433 postoperative, 409c preventing musculoskeletal complications, 41 Patient Protection and Affordable Care Act (PPACA), 160 Patient Self-Determination Act (PSDA), 191 Pay for performance, 34 PCEA. See Patient-controlled epidural analgesia PD. See Peritoneal dialysis PE. See Pulmonary embolism Peak flow monitoring, 641c Peau d'orange, breast, 1711c Pectus carinatum, 477 Pectus excavatum, 477 Pediatric, genetics referrals in, 135c Pediculosis, 1838–1839 Pediculosis capitis, 1838 Pediculosis corporis, 1838 Pediculus humanus capitis, 1838 Pediculus humanus corporis, 1838 Pedigree, 121f

Pegfilgrastim, 1733 Peginterferon alfa-2a, 1390 Pegloticase, 1090 Pelvic diaphragm, 1642 Pelvic exenteration, 1697 Pelvic floor exercises, 1292 Pelvic fracture signs and symptoms of, 1182 stable, 1182f unstable, 1183, 1183f Pelvic inflammatory disease (PID) causes of, 1684 clinical manifestations, 1685 complications, 1685-1686 consequences, 1685 home care checklist, 1686c medical management, 1685 nursing management, 1686 pathophysiology, 1685, 1685f patient education, 1686 Pelvic lymph node dissection (PLND), 1762 Pelvic muscle exercise (PME), 1614c, 1615 Pelvic organ prolapse, 1687 clinical manifestations, 1688 cystocele, 1687 enterocele, 1687-1688 medical management, 1688 Kegel exercises, 1688, 1688c pessaries, 1688, 1689f procidentia, 1688 rectocele, 1687 risk factors, 1687 surgical management, 1688-1689 Pelvic pain, chronic, 1694 Pelvic prolapse, 1545 Pelvis, 1181–1182, 1182f Pembrolizumab, 1856 Pemoline, 2097 Pemphigus vulgaris, 1846-1847 Penetrating abdominal injuries, 2193 Penetrating keratoplasty, 1918 Penetrating trauma, 592 Penicillin for anthrax treatment, 2234 penicillin G, 1608t, 2090 Penile cancer, 1775–1776 assessment and diagnostic findings, 1776 clinical manifestations, 1776 medical management, 1776 prevention, 1776 risk factors for, 1776 types of, 1776 Penile implants, 1750-1751 Penis, 1744-1745 Penis transplant, 1751 Penrose drains, 452, 452f Pentagon, damage to, 2230 Pentostatin, 321t Penumbra region, 2033 Peppermint oil, 1295 Pepsin, 1210 Peptic ulcer disease, 1270 assessment and diagnostic findings, 1272 clinical manifestations, 1272 continuing and transitional care, 1277 follow-up care, 1275 and gastric outlet obstruction, 1277 hemorrhage from, 1276 home care checklist, 1277c H. pylori infection and, 1271 medical management, 1272

dietary modification, 1273 pharmacologic therapy, 1272-1273, 1273t smoking cessation, 1273 NSAIDs use and, 1271 nursing process, 1275 anxiety reduction, 1276 assessment, 1275 complications management, 1276-1277 diagnosis, 1275 evaluation, 1277 nursing interventions, 1275-1277 nutritional status, 1276 pain relief, 1275 planning and goals, 1275 in older adults, 1271, 1272 pathophysiology, 1271-1272 patient education, 1277 perforation of peptic ulcer, 1276 predisposing factors, 1271 silent peptic ulcers, 1272 silent peptic ulcers, 1272 surgical management, 1278 Zollinger-Ellison syndrome and, 1225 Percussion definition of, 85-86 sounds, 481t thorax, 480 Percutaneous balloon microcompression, 2109 Percutaneous biliary drainage, 1406 Percutaneous cholecystostomy, 1425-1426 Percutaneous coronary interventions (PCIs), 745 complications of, 747, 747t coronary artery stent, 746-747 definition of, 740 postprocedure care, 747-748 procedures, types of, 745 PTCA, 745 Percutaneous endoscopic gastrostomy (PEG), 1749 Percutaneous needle biopsy, 492 Percutaneous transhepatic cholangiography (PTC), 1422-1423 Percutaneous transluminal angioplasty (PTA), 829 Percutaneous transluminal coronary angioplasty (PTCA), 745-746 Perforation, esophageal, 1255 Perianal pruritus, 1830 Periapical abscess, 1233 acute, 1233 blind dental abscess, 1233 chronic, 1233 clinical manifestations, 1233 nursing management, 1233 Pericardial effusion, 811-812 assessment and diagnostic findings, 812 clinical manifestations, 812 medical management, 812 pathophysiology, 811 Pericardial space, 651 Pericardiocentesis, 812 Pericardiotomy, 812 Pericarditis, 788-790 Pericardium, description, 651 Perilymph, 1937 Perimenopause, 1671 Perimetry testing, 1903 Perindopril, for hypertension, 872t Perineal prostatectomy, 1762 Perineal pruritus, 1652 Perineorrhaphy, 1688 Perineum, 1642



Perineural anesthesia, 207 Periodontitis, 1231t Perioperative nursing, 397 genetics of, 403c immediate interventions, 412-414 interventions, 404 outcomes, 397 patient education, 407 phases of, 398c surgical classifications, 397 Perioperative period considerations, 399-401 definition of, 399 nursing activities, 398c Periosteum, 1097f Peripheral arterial disease (PAD). See also Arterial disorders; Atherosclerosis foot and leg care in, 834c nursing care plan, 830c-831c in older adults, 832 Peripheral artery disease, 835-837 assessment and diagnostic findings, 835 clinical manifestations, 835 medical management, 835 endovascular management, 835 pharmacologic therapy, 835 surgical management, 836 nursing management, 836 Peripheral dual-energy x-ray absorptiometry (pDXA), 1110 Peripheral edema, 664 Peripherally generated pain, 199t Peripherally inserted central catheters (PICCs), 1315 Peripheral nerve disorders, 2110 Peripheral nerve function, assessing for, 1108, 1109c Peripheral nervous system, 1971 Peripheral neuropathies, 2110 Peripheral neurovascular dysfunction, 1109c Peripheral parenteral nutrition (PPN), 1314. See also Parenteral nutrition (PN) Peripheral sensitization, 197 Peripheral smear, manual examination of, 894 Peripheral vascular disease, diabetes and, 1519 Peripheral vascular resistance, 820 Periprosthetic fracture, 1184 Peritoneal dialysis (PD), 1584–1585 acute intermittent, 1587 approaches for, 1587-1588 complications of, 1587 bleeding, 1587 hypertriglyceridemia, 1587 leakage of dialysate, 1587 peritonitis, 1587 continuous ambulatory, 1588 continuous cycling, 1589c in diabetes, 1522 goals of, 1584 home care checklist, 1589c nursing management continuing and transitional care, 1589 patient education, 1597 psychosocial needs, 1588 procedure, 1585 catheter insertion, 1587 equipment preparation, 1585 exchanges, 1585 patient preparation, 1591 ultrafiltration in, 1585 Peritoneum, 1270

Peritonitis, 1297-1298 assessment and diagnostic findings, 1298 bacterial infection and, 1297 clinical manifestations, 1297 medical management, 1297 nursing management, 1297 pathophysiology, 1298 primary, 1297 secondary, 1297 tertiary, 1298 Peritonsillar abscess, 506-507 Periurethral bulking, 1613 Pernicious anemia, 918, 1225 Per-oral endoscopic myotomy (POEM), 1253 Persistent vegetative state, 1993 Personal flotation device (PFD), 2199 Personalized genomic treatments, 130-131 Personalized health care, legal aspects, 132 Personalized medicine, 117t Personal protective equipment (PPE), 2227 Pertussis, 2175 Pes cavus, 1121 Pes planus, 1121 Pessaries, 1689f PET. See Positron Emission Tomography Petechiae, 1804 Peyronie's disease, 1777 Phacoemulsification, 1916 Phagocytic cells, 987 Phagocytic immune response, 987 Phagocytosis, 884 Phakic intraocular lenses, 1920 Phantom limb pain, 1197 Pharmacogenetics, 117 Pharmacogenomics, 130-131 Pharmacokinetics, aging and, 179 Pharmacologic therapy, 1954 for psoriasis, 1842 Pharyngitis, 503-505 Pharynx, anatomy of, 463 Phase I PACU, 437 Phase II PACU, 437 Phenazopyridine, for urinary tract infections, 1608t Phendimetrazine, for obesity, 1350t Phenothiazines, 406t Phenotype, 119 Phenoxybenzamine for pheochromocytoma, 1476 Phentermine for obesity, 1350t Phentermine/topiramate-ER for obesity, 1350t Phentolamine, 1750 Phenytoin, 179 Pheochromocvtoma, clinical manifestations, 1475 hypertension and, 1474 nostic findings, 1475 nursing management, 1476 paroxysmal form of, 1475 pharmacologic therapy, 1476 surgical management, 1476 Phimosis, 1775 Phlebitis, 267 Phlebostatic axis, 684, 684f Phlebotomy, 896 Phlegmasia cerulea dolens, 846 pH monitoring, 1225 Phoenix Society for Burn Survivors, 1888 Phosphodiesterase type 5 (PDE-5) inhibitors for erectile dysfunction, 1748

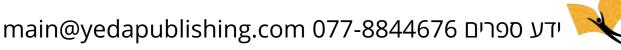
Phosphorus deficit, 1556t Phosphorus imbalance, 254-257, 254t hyperphosphatemia, 255 hypophosphatemia, 254 Photoaging, 1802 Photophobia, 1925 Photorefractive keratectomy (PRK), 1920 Phototherapeutic keratectomy (PTK), 1918 Phototherapy, for psoriasis, 1834 Physical abuse, 189 Physical activity in coronary artery disease (CAD), 730 for cancer prevention, 309c Physical examinations components of, 83 considerations, 83 definition of, 71 Physical fitness definition of, 56 health promotion and, 65 Physician Orders for Life-Sustaining Treatment (POLST), 376c Physiologic dead space, 462 PID. See Pelvic inflammatory disease PIDDs. See Primary immune deficiency diseases Pigeon chest, 477 Pigment stones, 1419. See also Cholelithiasis PI3 kinase disease, 1006t PillCam ESO, 1221 Pilocarpine, 1085 Pilonidal sinus or cyst, 1335 Pindolol, for hypertension, 873t Pioglitazone, 1506t Pipe bomb, 2231 Pirbuterol, 634 Pitting edema, 238 Pituitary adenomas, 2114 Pituitary gland, 1449–1452 anterior, 1449-1450 diabetes insipidus, 1451 pathophysiology, 1450 posterior, 1450 Syndrome of inappropriate antidiuretic hormone (SIADH), 1452 tumors, 1450-1451 Pituitary portal blood system, 1450 Pituitary tumors, 1450–1451 assessment and diagnostic findings, 1451 basophilic tumors, 1451 chromophobic tumors, 1451 clinical manifestations, 1451 eosinophilic tumors, 1450 functional, 1450 medical management, 1451 nonfunctional, 1450 surgical management, 1451 Pivot joints, 1110 PKD. See Polycystic kidney disease Placebos definition of, 218 use of, 218 Planning, in nursing process, 16-17 expected outcomes, 17 goals for nursing actions, 17 nursing actions, 17 setting priorities, 17 Plantar digital neuroma. See Morton neuroma Plantar fasciitis, 1121 Plantar flexion, 41c, 1185 Plaques, 827



Plasma, 885 Plasma albumin, 896 Plasma pH, 258 Plasmapheresis, 895 Plasma proteins, 890 Plasminogen, 891 Plasminogen activator tissue (tPA), 2037 Plaster casts, 1167 Plaster of Paris, 1167 Plastic surgery cosmetic, 1859 reconstructive, 1859 skin grafts, 1859 Platelet-activating factor, 1041 Platelet defects, 934-935 Plateletpheresis, 896t Platelets, 890 Platelets, reference range, 673t Platform posturography, 1943 PLCG2-associated antibody deficiency and immune dysregulation (PLAID), 1006t Pleura, 464 Pleural biopsy, 492 Pleural conditions acute respiratory failure, 556-558 empyema, 556 pleurisy, 553 pulmonary edema, 560 pulmonary embolism, 576 Pleural effusion, 542 Pleural friction rub, 552 Pleural space, 553, 554 Pleurisy, 553-554 Plicamycin, 321t PLISSIT model of sexual assessment, 1646 PLND. See Pelvic lymph node dissection PMS. See Premenstrual syndrome Pneumatic dilation, in achalasia, 1253, 1253f Pneumoconiosis, 576-577 Pneumocystis pneumonia (PCP), 1021 Pneumonectomy, 581c Pneumonia, 531-533 assessment, 536 assessments, 659t classification, 531 clinical manifestations, 531 complications, 536 diagnostic findings, 536 gerontologic considerations, 540 medical management, 531 nursing process, 542-543 pathophysiology, 545 prevention, 545 risk factors, 543 Pneumothorax, 593-595 clinical manifestations, 594 COPD patient, 607 medical management, 608 nursing care, 620c types, 593-594 Podofilox, for HPV infection, 1681 Podophyllin for HPV infection, 1681 Poikilocytosis, 917 Poison Control Center, 2201 Poisoning carbon monoxide, 2204 emergency treatment of, 2202 food poisoning, 2204 ingested (swallowed) poisons, 2202-2203 skin contamination, 2204-2205

Polio, 2139 Polycystic kidney disease (PKD), 1562 autosomal dominant, 1562 autosomal recessive, 1562 Polycystic ovary syndrome (PCOS), 1692 Polycythemia, 605 medical management, 928 primary, 928 secondary, 928 Polycythemia vera, 965 assessment and diagnostic findings, 965 clinical manifestations, 965 complications, 965 medical management, 965 nursing management, 966 phlebotomy in, 965 symptoms associated with, 966t Polydipsia, 1491 Polyethylene glycol, 1219, 1290t Polymerase chain reaction (PCR), 2092 Polymethylmethacrylate (PMMA), 1124 Polymorphonuclear neutrophils (PMNs), 889 Polymyalgia rheumatica (PMR), 1087 Polymyositis, 1086 Polyphagia, 1491 Polypharmacy, 166 adverse effects, 179 definition of, 166 drug interactions, 179 Polyps of colon and rectum, 1333 Polyurethane resins, 1166 Polyuria, 1491 Pomalidomide, 969 Popliteal artery aneurysms, 841 Population screening, 127 Portal hypertension, 1376. See also Ascites Portosystemic encephalopathy. See Hepatic encephalopathy Position (postural) sense, 1969 Positive chandelier sign, 1651 Positive end-expiratory pressure (PEEP), 562 Positive feedback, 105 Positron emission tomography (PET), 678 nervous system, 1989 POSS. See Pasero Opioid-Induced Sedation Scale Postanesthesia care unit (PACU), 437 admission to, 445 Aldrete score form, 443f cardiovascular stability, maintenance of, 439 definition of, 437 discharge from, 444 nausea and vomiting, control of, 441 nursing management in, 438 pain and anxiety, management of, 441 patient assessments, 438 phases of care in, 437-438 record, 443f shock in, 440 Postcoital intrauterine device insertion, 1664 Posterior cruciate ligament (PCL), 1156 Post-exposure prophylaxis (PEP), 1011 Postinfarction syndrome, 1563 Postmenopausal bleeding, 1671 Postnecrotic cirrhosis, 1393. See also Cirrhosis Postoperative nausea and vomiting (PONV), 215 aromatherapy for, 442c medications for, 441, 441t risk of, 442 Postoperative neurologic assessments, 2109

Postoperative nursing, immediate interventions, 445c Postoperative phase complication prevention, 409c complications, 455t definition of, 397 hospitalized patients, 444-445 nursing activities in, 398c Post-polio syndrome (PPS), 2112 Postthrombotic syndrome, 853 Posttraumatic stress disorder (PTSD), 2214 Postural drainage, 625 chest physiotherapy, 624 Postural hypotension, 449 assessment, 666c cardiovascular disease, 665t orthostatic, 666 Postural instability, 2123 Posture, assessment of, 1105 Potassium deficit, 1556t effect on electrocardiogram, 244f excess, 1556t intravenous, 245 Potassium chloride, 1585 Potassium imbalance, 243 hyperkalemia, 245 hypokalemia, 243 Potassium iodide, 1464 Potassium-sparing diuretics for hypertension, 872t Powders, wound care, 1819 PPACA. See Patient Protection and Affordable Care Act PP interval, 699 Pramlintide, for diabetes, 1504 Prasugrel, for angina, 734t Prazosin, for hypertension, 874t Preadmission testing (PAT), 397 Preanesthetic medication, 413 Precapillary sphincter, 819 Precision Medicine Initiative (PMI), 8 Preconception/periconception health care, 1668 Prediabetes, 1488 Predisposition testing, 130 Prednisolone, 1073t Prednisone, 1073t Pregabalin, 217 Pregnancy, genetics referrals in, 135c Pregnyl, 1667c Prehypertension, 866, 866t Preload, 655 Premature atrial complex (PAC), 697, 697f Premature ejaculation, 1751 Premature junctional complex, 704 Premature ventricular complex (PVC), 705, 706f Premenstrual dysphoric disorder (PMDD), 1656 Premenstrual syndrome (PMS), 1656 clinical manifestations, 1656 medical management, 1656-1657 nursing management, 1657 pharmacologic treatments, 1657 Prenatal screening, 125 Preoperative assessments, 402 alcohol use, 403-404 cardiovascular system, 404 dentition, 403 drug use, 403-404 endocrine function, 405 hepatic function, 405 immune function, 405



nutrition status, 402 psychosocial factors, 407 respiratory function, 404 thyrotoxicosis, 405 Preoperative education, 408 for ambulatory surgery, 410 for older adults, 410c Preoperative phase checklist, 412f definition of, 397 expected outcomes, 414, 414c patient activities in, 414c records, 413 timing of, 397 Presbycusis auditory changes, 175 definition of, 175 Presbyopia, 175 Pressure-reducing mattress, 1699 Pressure-relieving devices, 1826 Pressure support ventilation (PSV), 562 Pressure ulcers, 1169 areas susceptible to, 1824f assessment of, 1821 description of, 1824 developmental stages, 1825c diagnosis of, 1824 healing, promotion of, 1828 interventions, 1826 nutritional status and, 1828 prevention of recurrence, 1828 risk factors, 1821 stages of, 1828 treatment of, 1828 Pressurized metered-dose inhaler (pMDI), 616f aerosol delivery devices, 615t Presymptomatic testing, 128 Preventive ethics, 29 ethical decision making, 29 ethics committees, 29 patient self-determination, 29 Priapism ischemic form, 1776 nonischemic, 1776 stuttering, 1776 Primary aldosteronism, 1482 assessment and diagnostic findings, 1483 clinical manifestations, 1482 medical management, 1483 nursing management, 1483 Primary glomerular diseases, 1558-1560 Primary headache, 1993, 2026 Primary hypertension, 867. See also Hypertension Primary immune deficiency diseases (PIDDs), 1005 assessment and diagnostic findings, 1005 clinical manifestations, 1005 Ig replacement therapy at home, 1007 medical management, 1005 nursing management, 1007 pathophysiology, 1005 prevention, 1005 Primary injury, 2056 Primary liver tumors, 1404–1405 Primary myelofibrosis, 968 Primary polycythemia. See Polycythemia vera Primary prevention, 308 Primary survey, 2186 Primary thrombocythemia. See Essential thrombocythemia (ET)

PriMatrix, 857 PR interval, 694 Prinzmetal's angina, 733c Private health information (PHI), 28 PRK. See Photorefractive keratectomy Probenecid, 1090t Probiotics, 1295 Procainamide, for ventricular tachycardia, 706 Procaine, 429t Procarbazine, 321t Prochlorperazine, 441t Proctitis, 1333 Proctoscopy, 1224 Progesterone, 1643 Prognosis awareness of, 389 definition of, 389 Programmed cell death. See Apoptosis Progressive multifocal leukoencephalopathy (PML), 1024 Prolactin (PRL), 1449 Proliferative phase, menstrual cycle, 1643 Promethazine, 441t Prompted voiding, 1614c Pronation, 41c Prophylactic vaccines, 331 Propofol, 427t Proportional assist ventilation (PAV), 562 Propranolol for hypertension, 873t for hyperthyroidism, 1464t for variceal bleeding, 1377 Proprioceptors, 470 Proprotein convertase subtilisin-kexin type 9 (PCSK9), 730 Proptosis, 1929 Propylthiouracil, for hyperthyroidism, 1464t Prostaglandin inhibitors, in diabetes insipidus, 1452 Prostaglandins, 1041 Prostanoids, 575 Prostate cancer, 1755-1761. See also Prostate surgery assessment and diagnostic findings, 1755 clinical manifestations, 1755 familial predisposition to, 1755 nursing care plan, 1757c-1760c risk factors for, 1755 treatment for, 1755 chemotherapy, 1761 hormonal strategies, 1761 other therapies, 1761-1762 radiation therapy, 1756-1757 surgical management, 1756 Prostatectomy and catheter problems, 1767 and hemorrhage, 1766-1767 home care checklist, 1769c infection after, 1767 laparoscopic radical, 1767 nursing process, 1725 anxiety reduction, 1765 assessment, 1765 complications management, 1766-1767 diagnosis, 1765 discomfort, reducing of, 1765-1766 evaluation, 1769 fluid balance, 1766 pain relief, 1766 patient education, 1772c patient preparation, 1766

planning and goals, 1765 postoperative nursing interventions, 1766 - 1769preoperative nursing interventions, 1765 perineal, 1762 retropubic, 1762 sexual dysfunction after, 1768 suprapubic, 1768 and urinary incontinence, 1768 and venous thromboembolism, 1767 Prostate gland, 1745 Prostate-specific antigen (PSA), 1747 Prostate surgery, 1762 complications, 1762 nursing pocess, 1765 procedures, 1762, 1763t-1764t laparoscopic radical prostatectomy, 1762 perineal prostatectomy, 1762, 1764f retropubic prostatectomy, 1762, 1764f suprapubic prostatectomy, 1762, 1764f transurethral incision of the prostate, 1762, 1764f transurethral resection of prostate, 1762, 1764f Prostatic stents, 1755 Prostatitis clinical manifestations, 1753 medical management, 1753 nursing management, 1753 patient education, 1753 types of, 1753 Prostheses, 45 Protamine sulfate, 749 Protease inhibitors, 1019t-1020t Proteasome inhibitors, 979 Protein deficit, 1556t in diabetic diet, 1494 hormones, 1447 metabolism, role of liver in, 1366 wound healing and, 404t Protein C deficiency, 945 Protein S deficiency, 945 Proteinuria, 1537 Proteus vulgaris, wound infections, 456 Prothrombin time (PT), 894 reference range, 673t Proton-pump inhibitors (PPIs), for esophageal spasm, 1254 Proton therapy, 317 Provider in triage (PIT), 2185 Provirus, 1013 Provocative testing, 1045 Proximal interphalangeal (PIP) joint, 1123 Pruritus definition of, 1819 general, 1829 liver dysfunction and, 1384 at night, 1839 perianal, 1830 perineal, 1830 post-burn, 1885 Pseudoaddiction, 212 Pseudobulbar affect, older adults with, 2017 Pseudocysts, 1437. See also Pancreatic cysts Pseudoephedrine sulfate, for stress incontinence, 1613 Pseudohyperkalemia, 246 Pseudomonas aeruginosa, 2150 wound infections, 456 Pseudothrombocytopenia, 932



Psoriasis, 1842 home care checklist, 2150 management of, 1843 Psoriatic arthritis, 1088 Psychiatric emergencies patients who are overactive, 2214 patients who are suicidal, 2214 posttraumatic stress disorder, 2214 Psychiatric nurse clinician, 2133 Psychoneuroimmunology, 103 Psychosocial assessment, 136, 136c Psychosocial interventions, 411 Psychotherapy, for depression, 181 Psyllium, 1290t PTCA. See Percutaneous transluminal coronary angioplasty PTK. See Phototherapeutic keratectomy Ptosis, 1896 PTSD. See Posttraumatic stress disorder Pubic hair, 1811-1812 Public health nursing, 54 Pulmonary agents, 2237 Pulmonary angiography, 489 Pulmonary artery catheter, 684, 685f, 685f Pulmonary artery pressure monitoring, 685 Pulmonary contusion, 591 Pulmonary diffusion, 466 Pulmonary disorders, assessments, 659t Pulmonary edema, 574 burn injuries and, 1885 flash, 798 Pulmonary function tests (PFTs), 486, 486t Pulmonary hypertension, 574-576, 574c and heart failure, 794 sickle cell disease and, 920-921 Pulmonary perfusion, 466 Pulmonary rehabilitation, 618 Pulmonary tuberculosis, 546 assessment, 548-549 clinical manifestations, 547 diagnostic findings, 548-549 gerontologic considerations, 549 medical management, 549 medications, 549t nursing management, 550 pathophysiology, 546-547 transmission, 546 Pulmonary vascular resistance, 656 Pulmonic area, 667 Pulmonic valve, 765 anatomy of, 766, 766f Pulse amplitude, 666 Pulse deficits, 666 Pulseless electrical activity (PEA), 813 Pulse oximetry, 487, 487f Pulse pressure, 665 analysis, 687 orthostatic (postural), 666 Pulsus paradoxus, 812 Punctum plugs, 1085 Purkinje cells, 654, 654f Purulent, 631 Pustule, 1807t PUVA, 1844 P vera. See Polycythemia vera P wave, 694 Pyelonephritis, 1610 acute, 1610 chronic, 1610 Pyloric obstruction, 1268 Pyloroplasty, 1273

Pylorus, 1270 Pylorus-preserving pancreaticojejunostomy (PPPD), 1441 Pyodermas, 1834 Pyogenic liver abscesses, 1412 Pyridostigmine bromide, 2101 Pyridoxine deficiency, 1384 Pyrosis, 1253 Pyuria, 1548

Q

QRS complex, 694, 709 QT interval, 246, 249, 694, 700, 706 Quadriceps muscles, strengthening of, 43 Quadriplegia, 2070 Quality and Safety Education for Nurses (QSEN), 9–10, 10t Quality of life, effect of pain and, 45 QuantiFERON-TB Gold (QFT-G) test, 548–549 Quantitative computed tomography (QCT), 1110 Quantitative ultrasound (QUS), 1110 Quetiapine, 1346t Quick SOFA (qSOFA) scale, 294

F

RA. See Rheumatoid arthritis (RA) Rabeprazole, 1258t, 1269t, 1272, 1273t Race/ethnicity, 72-73, 76-79, 88, 132-134, 157, 163, 382, 634, 672 breast cancer, risk factor for, 1719 hematologic disorders, prevalence of, 891 hypercoagulability and, 845 hypertension, prevalence of, 866 infection, risk factor for, 2172 obesity, risk factor for, 1343f osteoporosis, risk factor for, 1136 prohibited foods and beverages based on, 90c pulmonary health and, 475c testicular cancer, risk factor for, 1771 Radial shafts, 1181 Radiation, 1697 electrical shock and, 107 exposure, 1713 external, 317 implants, 315 internal, 317-318 safety, 1705 skin integrity impaired by, 349, 1810c Radiation therapy, 315-316, 350-351, 1700, 1774-1776, 1856, 2117 administration of, 317-318, 1468 for breast cancer, 1730-1731 in cancer therapy, 305, 309, 312 dosage, 316-317 external, 1705 intraoperative, 1439, 1705 for liver tumors, 1405 nursing management, 318-319 for pancreatic tumors, 1439 of pituitary gland, 1480 for prostate cancer, 1756-1761 protecting caregivers, 319 stereotactic, 1451 for testicular cancer, 1773 thrombocytopenia and, 357 toxicity, 318 of tumors, 1627 Radical cystectomy, 1620

Radical hysterectomy, for cervical cancer, 1696c Radical prostatectomy, for prostate cancer, 1756 Radical trachelectomy, for cervical cancer, 1696c Radical vaginal hysterectomy, for cervical cancer, 1696c Radioactive iodine therapy, 1462-1463 Radioactive iodine uptake test, 1455 Radioimmunoassay tests, 1448 Radiologic weapon, 2237 Radiosensitive tumor, 316 Ramucirumab, 1279 Range of motion, 41c, 1074t Rape, 1647-1648, 1663, 2212-2213 Rasburicase, 926, 954 Raynaud's disease, 832, 844 Raynaud's phenomenon, 844, 1079, 1083, 1085-1086 Reactive arthritis, 1088 Real-time communication, 8 Rebound hypertension, 878-880 Recent Life Changes Questionnaire (RLCQ), 99 Receptive aphasia, 2033, 2034t Receptor for activated nuclear factor-kappa B ligand (RANKL), 1099 Recombinant deoxyribonucleic acid (DNA) technology, 995 Recombinant factor VIIa (Novoseven, Novo Nordixk), 937 Recombination, 120 Reconstructive surgery, 315 Rectocele, 1545, 1650, 1687-1688, 1688f, 1690, 1698 Recurrent abortion, 1664 Red blood cell destruction, 888-889 Red blood cell production, regulation of, 1539 Red blood cells (RBCs), 108, 230, 278, 282, 286, 306t, 323, 468-470, 762, 819, 885, 887, 1543t, 1548t, 1559, 1733, 1872, 1875, 1970, 1988, 1999, 2189–2190, 2239 Red man syndrome. See Generalized exfoliative dermatitis Reduction mammoplasty, 1739 Reed-Sternberg cells, 970-971, 970f Referral, 354 to cancer patient for home care, 358 Reflexes Achilles, 1983 assessment of, 1983f biceps, 1982 brachioradialis, 1983 corneal, 1984 deep tendon, 1982-1984 documentation of, 1984c examination of, 1982-1984 gag, 1984 patellar, 1983 superficial, 1984 triceps, 1982-1983 Reflex hammer, 83, 1982, 1983f Refractive errors, 1903 Refractive surgeries, 1919 Registered nurse, 34-35, 51 Registered nurse first assistants (RFNAs), 417, 420 Regular insulin, 247, 1500, 1509, 1516, 1527c, 1528-1530



Regurgitation, 766-767 aortic, 769 mitral, 767-768 Rehabilitation, 36-37 Rehabilitation Act of 1973, 146, 150 Rehabilitation model, 144c Rehabilitation nursing, 36-37 Rehospitalization, 35 Reinforcement, 58, 60, 389, 518, 529, 608, 858, 1404, 1507, 1576, 1582 Reiter's syndrome, ses Reactive arthritis Relaxation techniques, 77, 110-112, 323, 519, 894, 923-924, 1074, 1080, 1148, 1166, 1295, 1549, 1791, 1837, 1880, 1884, 1986 Religious beliefs end-of-life care and, 370c respect for, 411 Remifentanil, 426t Remission, 1067 Remodeling, bone, 174, 1098-1099, 1112 Renal angiography, 1551 Renal artery embolization, 1563 Renal cancer, 1562-1563 assessment and diagnostic findings, 1563 clinical manifestations, 1563 medical management, 1563-1564 nursing management, 1564 pharmacologic therapy, 1563-1564 risk factors, 1563c surgical management minimally invasive technologies, 1563 nephrectomy, 1563 renal artery embolization, 1563 Renal clearance, 1537, 1539 Renal function tests, 1549, 1549t Renal replacement therapies continuous renal replacement therapies, 1583 - 1584continuous venovenous hemodialysis (CVVHD), 1584 continuous venovenous hemofiltration (CVVH), 1584 hemodialysis, 1577-1583 kidney transplantation, 1596–1600 peritoneal dialysis, 1584-1591 Renal rickets, 1470 Renal trauma, 1600 blunt, 1600 clinical manifestations, 1601 medical management, 1601 nursing management, 1601-1602 surgical management, 1601 Renin, 232, 275, 1519, 1536, 1539 Renin-angiotensin-aldosterone system, 232 Repaglinide, 1346c, 1505t Repolarization, 691, 694, 698t, 713 Reproductive system age-related changes, 172 chemotherapy-related effects, 324 Reservoir, 780, 2145 latent, 1013 Residual urine, 1613, 1616-1619 Resistant hypertension, 871, 875 Resorption, bone, 1098, 1111-1112, 1136 Resource Model of Preventive Health Behavior, 64 Respiration, 466 function of, 465-470 patterns of, 479t rates and depths of, 479t resting, 470

Respiratory depression, 104, 208-210, 214, 254, 428-429, 431, 441-442, 488, 570, 643, 761, 1223, 1353, 2026, 2210 sedation and, 215-217 Respiratory disorders, 495c assessment findings in common, 484t-485t genetics and, 475c risk factors, 474c Respiratory distress, 2103 Respiratory excursion, 479-480, 480f Respiratory failure, 2076-2077, 2090, 2101-2102 Respiratory function, preoperative assessments, 404 Respiratory system anatomy lower respiratory tract, 464-465 upper respiratory tract, 463-464 diagnostic evaluation, 486-493 function of, 465-470 older adults, 470 physical assessment of general appearance, 475-476 lower respiratory structures, 477-483 upper respiratory structures, 476-477 Respiratory weaning, 569 Rest pain, 822, 835-836 Restraints, 28 Restricted zones, 421 Restrictive cardiomyopathy (RCM), 777-778 Restrictive lung disease, 556 Retapamulin, 1835 Reteplase, 740, 843, 849t, 851 Rete ridges, 1800 Reticulocytes, 887, 890, 919-920 Reticuloendothelial cells, 888 Reticuloendothelial system (RES), 885, 890, 933 Retina, 1898, 1898f, 1899 Retinal detachment, 1920-1921, 1920f Retinal vascular disorders branch retinal vein occlusion (BRVO), 1922 central retinal artery occlusion, 1922 central retinal vein occlusions (CRVOs), 1921-1922 Retinoids, 1447, 1833-1834, 1843 Retinopathy, 1492, 1496 Retraction signs, breast, 1711c Retrograde ejaculation, 1751 Retrograde pyelography, 1551 Retroperitoneal lymph node dissection (RPLND), 1773 Retropubic prostatectomy, 1762 Retrovirus, 1012 Reverse transcriptase, 1013f Reverse transcriptase-polymerase chain reaction (RT-PCR), 1015-1016 Reverse Trendelenburg position, 434, 858 RFNA. See Registered nurse first assistants (RFNAs) Rhabdomyolysis, 2195, 2197 Rh antigen, 899 Rheumatic diseases, 1067 assessment and diagnostic findings, 1069, 1070c care of patient with, 1075c-1077c clinical manifestations, 1069 common blood studies for, 1071t exacerbation, 1067 laboratory studies, 1069, 1071t medical management, 1069-1074

exercise and activity, 1073-1074, 1074t medications, 1072t-1073t, 1078 nonpharmacologic pain management, 1069, 1073 in older adults, 1074 pathophysiology, 1068, 1068f autoimmunity, 1068-1069 degeneration, 1069 inflammation, 1068 remission, 1067 Rheumatic endocarditis, 784–785 Rheumatic fever, 75, 84, 503-504, 768-769, 784, 785c, 787, 992 Rheumatoid arthritis (RA) assessment and diagnostic findings, 1079 clinical manifestations, 1078-1079 continuing and transitional care, 1082 home care checklist, 1081c medical management early RA, 1079-1080 established RA, 1080 nursing management, 1081 pathophysiology, 1078 patient education, 1081-1082 Rheumatoid factor, 786, 1071t, 1079, 1085, 1842 Rheumatoid nodules, 1079 Rhinitis, 495-497 causes, 496t clinical manifestations, 496 medical management, 496-497 medication therapy, 497 nursing management, 497 pathophysiology, 495 signs and symptoms, 496 Rhinitis medicamentosa, 498, 500, 1051–1052 Rhinorrhea, 496-498, 539, 1049, 1948 Rhinosinusitis, 472, 495, 496f, 496t, 1929, 1948. 2091 Rho(D) immune globulin (RhoGAM), 1665 Rhonchi, 482 Rhytidectomy, 1860 Rib fractures, 590-591, 591f, 1192, 1600, 1738 Riboflavin deficiency, 1384 Rifaximin, 1295, 1382 Right of access to health care, 146-149 Right-sided heart failure, 575-576, 604-605, 614, 624c, 760, 782, 797, 851 Right ventricular failure. See Right-sided heart failure Rigid bronchoscope, 490-491 Rilpivirine, 209, 1019t Riluzole, 2131 Rinne test, 1940, 1940f Risperidone, 495, 1346c Ritonavir, 935c, 1020t, 1933 Rituximab, 322, 927, 934, 959, 972-974, 1058, 1073t, 1085, 1846-1847 Rivaroxaban, 661, 701, 848t, 851, 2036, 2050 Robert Wood Johnson Foundation (RWJF), 9 Robotic-assisted laparoscopic radical prostatectomy, 1762 Rocky Mountain spotted fever, 2147t, 2202 Rocuronium, 426t, 573 Romberg test, 1981 Romiplostim, 934, 964 Ropivacaine, 207 Rosiglitazone, 1395, 1506t Rotation, 41c Rotator cuff tears, 1154 Rotor syndrome, 1372



Round ligaments, 1642 Routes of administration, 206–207 Roux-en-Y gastric bypass (RYGB), 1354 Roux-en-Y hepaticojejunostomy, 1409, 1409f Rovsing sign, 1299, 1299f RR interval, 694–695, 709–710 Rubber band ligation procedure, 1335 Rubor, 665t, 822, 844 Rule of nines, 1868 Ruxolitinib, 966, 968

S

S-1 (oral fluoropyrimidine), 1439 Sacral edema, 797 Saddle joints, 1100 Safety National Patient Safety Goals, 411c within OR, 420-424 patient, 411 Salem Sump tube, 1063t Salicylates, 1000, 1069, 1072t, 1090 Saline implants, for augmentation mammoplasty, 1739 Salivary calculi, 1235 Salivary glands, disorders of neoplasms, 1235 parotitis, 1234 sialadenitis, 1234-1235 sialolithiasis or salivary calculi, 1235 Salmeterol, 616, 617t, 636t, 637t, 639, 645 Salmonella infections, 2165-2166 Salpingectomy, 1670 Salpingitis, 1669, 1685 Salpingo-oophorectomy, 1670, 1694, 1697, 1701-1702 Salvage surgery, 313-314 Saquinavir (SQV), 1020t Sarcoidosis, 251, 492-493, 552-553, 775, 1091, 1620, 1929 Sarcoplasmic reticulum, 1100 Sarcoptes scabei, 1840 Sargramostim, 906c, 954 Sarin, 2235t, 2236 Satiety, 1345 Saturated solution of potassium iodide (SSKI), 1464t Saxagliptin, 1505t SBP. See Spontaneous bacterial peritonitis Scabies, 1840-1841 Scalp injuries, 2056 Scarring, prevention of, 1834 Scars hypertrophic, 1889 keloid, 1889 prevention and treatment of, 1889 SCBA. See Self-contained breathing apparatus (SCBA) Schilling test, 918 School nurses, 2167 Schwann cells, 1957 Sciatica, 1114, 2137-2138 SCIG. See Subcutaneous immunoglobulin Scintigraphy, 1221 SCIT. See Subcutaneous immunotherapy Scleral buckle, 1921, 1921f Scleroderma assessment and diagnostic findings, 1086 clinical manifestations, 1086 localized, 1086 medical management, 1086 nursing management, 1086

pathophysiology, 1086 systemic, 1086 Sclerotherapy, 859-860, 1335, 1378, 1378f Scoliosis, 1105, 1106f Scope and Standards of Practice (ANA), 5, 12, 15,57 Scopolamine, 441t transdermal, 380t Scotomas, 1903 Screenings, brief interventions, and referral to treatment (SBIRT), 2205 Scrub role, 416, 420 Seasonal allergic rhinitis. See Allergic rhinitis Sebaceous glands, 1799f, 1800 Seborrhea, 1831 Seborrheic dermatoses, 1831-1832 Seborrheic keratoses, 1851–1852 Sebum, 1800 Secondary headache, 2026 Secondary health conditions, 143 Secondary hypertension, 867, 867c Secondary injury, 2056 Secondary prevention, 308 Secondary survey, 1874, 2187, 2193 Secondary thrombocytosis, 942 Second-degree burns, 1867, 1867t Second-degree strain, 1153 Second-intention healing, 449 Secretin, 1211t, 1417 Secretory disorders, 1830–1831 acne vulgaris, 1832-1834 hidradenitis suppurativa, 1831 seborrheic dermatoses, 1831–1832 Secretory phase, menstrual cycle, 1643–1644 Sedation informed consent and, 401 moderate, 429-430 monitored, 430 opioid-induced, 216c respiratory depression and, 215-216 unintended, 215 SEER. See Surveillance, Epidemiology, and End Results registry Segmentation contractions, 1211 Segmentectomy, 581c Segmented bronchial drainage. See Postural drainage Segmented neutrophils, 355, 889 Seizure disorders, 2017-2026 Seizures, 1978, 2014, 2017, 2019 assessment and diagnostic findings, 2019-2020 causes of, 2019 classification of, 2019c clinical manifestations, 2019 nursing management, 2020 pathophysiology, 2019 relieving pain and preventing, 2012 Selective estrogen receptor modulator (SERM), 1138t, 1719, 1734t Selective serotonin reuptake inhibitors (SSRIs), 181, 209t, 214, 239, 966, 1346c, 1657, 1752, 1830, 2130 Self-care deficits, 37-40 fostering of, 38-39 independence in, 185 Self-catheterization, 1619–1620, 2083, 2099 Self-concept, 80-82 Self-contained breathing apparatus (SCBA), 2228

Self-monitoring of blood glucose (SMBG), 1497 candidates for, 1498 factors affecting, 1498 frequency of, 1498 responding to, 1498 Self-report, 202-203 Self-responsibility, 65 Semen analysis, 1666 Semen cryopreservation, 1775 Semilunar valves, 653, 655, 668, 670, 766 Seminal vesicle, 1627, 1744, 1744f, 1756, 1774-1775 Semirestricted zone, 421 Semirigid rod, 1749t, 1750-1751 Senna, 1290t, 1564 Sensations, altered, 1104 Sensorineural hearing loss, 1941, 1941t, 1944 Sensory disability, 61t, 143 Sensory perception impaired, 1821-1822 improvement of, 1827 pressure ulcer and, 1823t Sensory system age-related changes, 171t, 175-176 examination of, 1981-1982 function of, 1977 sensory loss vs sensory deprivation, 175 Sentinel event, 2182 Sentinel lymph node, 313, 1723 Sentinel lymph node biopsy (SLNB), 313, 1723, 1723t axillary lymph node dissection and, 1724t nursing management, 1723-1725 Sepsis, 508-509, 521, 533 burn injuries and, 1886 incidence of, 291-292 wound, 456 Sepsis-Related Organ Failure Assessment Score, 294 Septic (infectious) arthritis assessment and diagnostic findings, 1145 clinical manifestations, 1145 medical management, 1145 nursing management, 1145 Septic meningitis, 2088 Septic shock fluid replacement, 293 hospital-acquired conditions, 291 incidence of, 292 medical management, 293-294 nursing management, 294-296 nutritional therapy, 294 pathophysiology, 292-293 risk factors, 292, 292c Sequential compression devices (SCDs), 293, 1698 Sequential Organ Failure Assessment (SOFA), 294 Sequestration crisis, 920 Sequestrectomy, 1143 Sequestrum, 1142-1143 Seroma, 1724, 1724t, 1728 Serosa, 1276 Serotonin, 1041 Serotonin and norepinephrine reuptake inhibitors (SNRI), 217, 922 Serous otitis media, 505, 1949 Sertoli cell tumors, 1771



Sertraline, 1080, 1091, 1830, 2209 Serum, 890 Sevelamer carbonate, 1572 Severe combined immune deficiency (SCID), 1006t Sevoflurane, 425, 425t Sex hormones, effects on bone remodeling, 1099 Sexual abuse, in childhood, 1647-1648 Sexual assault, 1011, 1647, 2212 assessment and diagnostic findings, 2212 management follow-up care, 2213 physical examination, 2212-2213 specimen collection, 2213 treating potential consequences of rape, 2213 Sexual assault nurse examiner (SANE), 2212 Sexual assessment, 82 Sexual dysfunction, 1524-1525 Sexual function, aging and, 172 Sexual history, 1646–1647 Sexuality, 82 Sexually transmitted disease (STD), 1009, 1333, 2168, 2169 Sexually transmitted infections (STIs), 152, 998, 1010, 1063, 1333, 1607, 1646, 1678, 1752, 1839, 2168-2171, 2213 Shear pressure ulcers and, 1823t, 1824f, 1827 reduction of, 1827 Shiga toxin-producing Escherichia coli (STEC), 2166 Shigella infection, 2166 Shock, 273-274 cardiogenic, 287-290 clinical manifestations, 276 continuing and transitional care, 298 distributive, 290-297 fluid replacement in, 282-283 general management strategies, 282-285 hypovolemic, 285-287 medical management, 277, 280-281 multiple organ dysfunction syndrome and, 297-298 nursing management, 277-281 nutritional support, 283-285 pathophysiology, 276f blood pressure regulation, 275 cellular changes, 274 vascular responses, 274-275 self-care, patient education on, 298 stages of, 275 clinical findings, 276t compensatory stage, 276-279 irreversible stage, 281 progressive stage, 279-281 vasoactive medication therapy, 283 Short-acting beta-2-adrenergic agonists (SABAs), 616 Short-acting muscarinic antagonists (SAMAs), 616 Shoulder spica casts, 1171 Shunt surgery, for variceal bleeding, 1379-1380, 1379f Sialadenitis, 1234-1235 Sialolithiasis, 1235 Sickle cell crisis, 920, 923-925 acute vaso-occlusive crisis, 920 aplastic crisis, 920 sequestration crisis, 920 Sickle cell disease (SCD)

assessment and diagnostic findings, 921 clinical manifestations, 919-921 acute chest syndrome, 920 pulmonary hypertension, 920-921 reproductive problems, 921 sickle cell crisis, 920 stroke, 921 medical management hematopoietic stem cell transplant, 921 pharmacologic therapy, 921-922 supportive therapy, 922-923 transfusion therapy, 922 Sickle cell trait, 919, 921 Sickle hemoglobin (HbS) gene, 919 Sick sinus syndrome, 696 SIEA. See Superficial inferior epigastric artery flap Sigmoidoscopy, 1224 Sildenafil, 576, 1749t, 1750, 1750t, 2083, 22.05 Silent ischemia, 733c Simeprevir, 1391 Simethicone, 1258t Sims position, 434f, 435 SIMV. See Synchronized intermittent mandatory ventilation Simvastatin, 495, 731t, 828, 935c, 2036 Single gene conditions, 128 Single photon emission computed tomography (SPECT), 678, 1968, 1987 Sinoatrial (SA), 232, 653 Sinus arrhythmia, 666, 697, 697f Sinus bradycardia, 696, 696f Sinuses, 499-500 assessment of, 499 frontal, 476, 495, 502 maxillary, 476, 495, 502 paranasal, 463, 463f, 494, 499-500 Sinus node arrhythmias sinus arrhythmia, 697, 697f sinus bradycardia, 696, 696f sinus tachycardia, 696-697, 697f Sinusoidal harmonic acceleration, 1943 Sinus rhythm, 695-696, 696f with first-degree AV block, 708, 708f with second-degree AV block, 709, 709f Sinus tachycardia, 696-697, 697f Sipuleucel-T, 332, 1756 Sirolimus, 747, 779, 1058, 1408, 1410, 1598t SIRS. See Systemic inflammatory response syndrome Sitagliptin, 1505t Sitz baths, 1182, 1332, 1335-1336, 1552, 1616, 1680, 1683, 1687, 1691, 1753, 1766-1767, 1770, 1775 Sjögren's syndrome, 1078–1079, 1085 Skeletal muscle contraction, 1100-1101 Skeletal system, structure and function of, 1097-1099 Skeletal traction, 1174-1175, 1174f, 1191-1192, 2075 nursing interventions, 1176 Skene duct cysts, 1691 Skene gland, 1641 Skin, 1108 age-related changes in, 1802, 1802f, 1803c anatomy, 1799f dermis, 1800 epidermis, 1799-1800 subcutaneous tissue, 1800

assessment, 1802-1803 health history, 1803 physical assessment, 1803-1812 bacterial infections carbuncles, 1812-1813, 1836 folliculitis, 1812, 1835 furuncles, 1812-1813, 1835-1836, 1836f impetigo, 1835, 1835f benign skin tumors actinic keratoses, 1851-1852 angiomas, 1852 cysts, 1851 dermatofibroma, 1852 keloids, 1852 moles, 1852 seborrheic keratoses, 1851-1852 Von Recklinghausen disease, 1852 warts, 1852 blistering diseases bullous pemphigoid, 1846-1847 dermatitis herpetiformis, 1847 pemphigus vulgaris, 1846-1847 Stevens-Johnson syndrome, 1848-1851 toxic epidermal necrolysis, 1848-1851 cancer, 1852, 1853c-1854c color assessment, 1803-1806 changes in, 1804, 1805t cyanosis, 1804 ecchymosis, 1804, 1806 erythema, 1806 jaundice, 1806 dermatophyte infections, 1813 diagnostic evaluation clinical photographs, 1813 nursing implications, 1813 patch testing, 1813 skin biopsy, 1813 skin scrapings, 1813 Tzanck smear, 1813 Wood Light examination, 1813 examination, 664-665 flaps, 1790, 1859-1860 functions of fluid balance, 1801 immune response function, 1802 immune responses, 1802 protection, 1801 sensation, 1801 temperature regulation, 1801-1802 vitamin production, 1802 fungal infections, 1804, 1813, 1838 genetic factors influencing, 1804c glands, 1800 glands of, 1800-1801 grafts, 1859 hair, 1799f, 1800 assessment, 1811–1812 HIV infection and, 1813 integrity in acute pancreatitis, 1432 altered, 318 blistering disorders, 1847 radiation-associated impairment, 349 wound care and, 1885 Kaposi sarcoma, 1859, 1859 laser treatment of, 1860-1862 layers, 1799-1800, 1799f lesions, 350 assessment of, 1806-1809 configurations, 1809f



Skin (continued) primary, 1806t-1808t secondary, 1806t-1808t terminology related to, 1808 malignant skin tumors, 1852-1859 basal cell carcinoma, 1852-1855, 1853f melanoma, 1855-1859, 1855f squamous cell carcinoma, 1852-1855 metastatic skin tumors, 1859 nails, 1800 inspection, 1809, 1810f of older adults, 1802 parasitic infections, 1835 pediculosis, 1838-1840 scabies, 1840-1841 postsurgical complications, 456t preparation for surgery, 411-412 protection of, 1801, 1816 rash, 1087, 1806 secondary infections, 1816, 1834 vascularity and hydration, 1809 viral infections herpes simplex, 1838 herpes zoster, 1836-1838, 1837f Skin contamination poisoning, 2204 Skin disorders medical management of, 1819 pharmacologic therapy, 1819-1821 nursing management for, 1821 wound dressing care for, 1816 Skin infections, 1812-1813 Skin preparation, 676 preoperative, 411 Skin scrapings, 1813 Skin tests, 1044-1045 Skin traction, 1175 Buck's extension traction, 1175 buck's extension traction, 1175 nursing interventions, 1175 Skull fractures, 2056-2058 Sleep, age-related changes, 173 Sleep apnea, aging and, 173 Sleep-disordered breathing (SDB), 662 Sleep hygiene, 178 Sleeve gastrectomy, 1354 Sleeve resection, 581 Sling, 1152, 1154 SLIT. See Sublingual immunotherapy Slit-lamp examination, 1901 Slough definition of, 1815 tissue injury and, 1828 Small bowel obstruction, 1303-1304 assessment and diagnostic findings, 1304 clinical manifestations, 1303 medical management, 1304 nursing management, 1304 pathophysiology, 1303 Small bowel studies, 1224 Small-Carrion prosthesis, 1751 Small-incision cholecystectomy, 1425 Small intestine, 1208, 1209 function, 1209 tumors of, 1283-1284 assessment and diagnostic findings, 1283 benign tumors, 1283 clinical manifestations, 1283 malignant tumors, 1283 management, 1283-1284

Smallpox, 2234 clinical manifestations of, 2234 treatment of, 2234 Small-volume nebulizer (SVN), 603, 616 SMBG. See Self-monitoring of blood glucose (SMBG) Smegma, 1775 Smell, age-related changes, 171t, 176 Smoke evacuators, 423 Smoke inhalation, 1872 Smokeless tobacco products, 306 Smoking, 605 carcinogenesis and, 304 and chronic pancreatitis, 1436 respiratory diseases and, 171 Smooth muscle, thermal energy, 643 Smooth muscle relaxants, for esophageal spasm, 1254 Snakebites, 2200 clinical manifestations, 2200-2201 management, 2201 Snellen chart, 1899, 1900 Social histories, 474 Social services, older adults, 189 Social support, 662 Society of Critical Care Medicine (SCCM), 1246 Socioeconomics, Pulmonary health and, 475c Sodium, dietary, 807c Sodium bicarbonate in cardiopulmonary resuscitation, 814t and hypernatremia, 242 IV administration, 247 Sodium citrate, 431 Sodium deficit, 239 Sodium excess, 241 Sodium-glucose co-transporter 2 (SGL-2) inhibitors, 1506t Sodium imbalance, 239-243 hypernatremia, 241-243 hyponatremia, 239-241 Sodium iodide, for hyperthyroidism, 1464t Sodium nitroprusside, 839 Sodium-potassium pump, 228 Sodium restriction, in ascites, 1403 Sodium salicylate, in rheumatic diseases, 1072t Soman, 2236 Somatic pain, 199t Somatosensory evoked responses (SERs), 1990 Somatostatin, 1025 Somogyi effect, 1502, 1503c Sorafenib, 1405 Sotalol, for ventricular tachycardia, 706 Spacers, 615 Spasticity, 1966, 1980 definition of, 2084 spinal cord injuries and, 2080 Spastic muscle, 1822 Spatial orientation, 1906 Specific gravity, 1534, 1538 Specificity, 1039 Specimen collection, 2213 SPECT. See Single photon emission computed tomography (SPECT) Speculum examination, 1651 Speech disorders, 2127 Speech therapy, 517 Spermatic granuloma, 1775 Spermatogenesis, 1743, 1744 Sperm banking, 1775 Spermicides, 1662

Spherocytes, 909, 927 Sphincter of Oddi, 1365, 1417 Spice, 2205 Spider angioma, 1368, 1368f, 1811t Spider bites, 2202 Spinal anesthesia, 429 continuous, 429 injection sites for, 428f Spinal cord, 1971 Spinal cord compression, 361t management of, 361t manifestation of, 361t Spinal cord injuries (SCI), 2055, 2070 categories, 2070 complications of, 2075–2076 effects of, 2071c emergency management, 2073-2074 functional abilities by level, 2074t long-term complications of, 2081 oncologic disorders, 2112 prevention of, 2070 traction, 2075 tumors, 2112 worksheet for classification, 2072f-2073f Spinal deformity, 2132 Spinal nerves, 1972-1973 Spinal tracts, 1971 Spinocerebellar ataxias, 128t Spiritual assessment, preoperative, 407 Spiritual beliefs preoperative assessments, 407 respect for, 411 Spiritual care, 383-384 Spiritual issues, end-of-life care and, 383c Spirituality, 71, 78, 367, 383 assessment of, 383-384, 383c definition of, 383 features of, 383 Spirometry, 607 Spironolactone, 1483 for ascites, 1373 Spleen, 890, 895, 920t Spleen cells, 330, 330f Splenectomy, 895, 934, 968-969 Splenomegaly, 950, 953, 969 Splints, 1152, 1167-1168 advantages of, 1167 home care checklist, 1170c immobilized lower extremity, 1171 immobilized upper extremity, 1170-1171 Spondyloarthropathies, 1088-1089 ankylosing spondylitis, 1088 nursing management, 1089 pharmacologic management, 1089 psoriatic arthritis, 1088–1089 reactive arthritis, 1088 surgical management, 1089 Spondylosis, 2112, 2134 Spongiform, 2093 Spontaneous abortion, 1664 Spontaneous bacterial peritonitis (SBP), 1297, 1394 Spontaneous mutations, 120-121 Sports-related musculoskeletal trauma, 1193 Sprain, 1152, 1153 Sprays, wound care, 1820 Sputum production, 473, 606 assessment of, 473 chronic bronchitis, 603-604 Sputum studies, 488



Squamous cell carcinoma (SCC), 1852-1855, 1853f SQV. See Saquinavir SSM. See Superficial spreading melanoma St. Louis encephalitis, 2093 Stages of Change Model, 64 Staging, definition, 302, 312 Standard Days method, 1663 Standard precautions, 898, 1011, 1012c, 2145, 2150, 2152c, 2234 Stapedectomy, for otosclerosis, 1952, 1952f Staphylococcus aureus, 422, 499, 632, 1316, 1691, 1927 bone infections, 1142 cardiac surgical infections, 753 cellulitis, 861 external otitis, 1947 parotitis, 1234 sickle cell disease, 921 transmission of, 2145 wound infections, 456 Stapled hemorrhoidopexy, 1335 Stasis dermatitis, 1812 Stasis syndromes, 1296t Static support devices, 1827 Statins, 730, 750, 1587 affect lipoprotein metabolism, 731t in arteriosclerosis, 828 cholesterol-lowering medications, 672 in ischemic stroke, 2036 for peripheral arterial disease, 835 rhinitis and, 495 Status asthmaticus, 634, 642-643 assessment, 642 clinical manifestations, 642 diagnostic findings, 642 medical management, 642-643 nursing management, 643 pathophysiology, 642 Status epilepticus, 1993, 2014, 2024, 2025-2026 Stavudine (d4T), 1018t Steady state control of, 104-105 definition of, 97, 98 Steatorrhea, 1266, 1271, 1287, 1306, 1358, 1416, 1437 Stem cells, 326, 328, 995-996 bone marrow, 88, 987 leukemias, 951 Stenosis, 837 aortic, 766f, 769-770 definition of, 765, 766 mitral, 766f, 768-769 tracheostomal, 521 Stent coronary artery, 746-747 definition of, 725 drug-eluting, 747 flexible, 829f stent grafts, 829 Stereotactic body radiotherapy (SBRT), 317 Stereotactic core biopsy, 1709, 1715t, 1716 Stereotactic radiation therapy, for pituitary tumors, 1451 Sterile drapes, 422, 423f Sterile technique, 416, 422-423 Sterilization, 1659f, 1660, 1660t Sterilization reversal, 1775 Sternal fractures, 590-591

Steroid hormones, 1447 Steroid-induced acne, 1820 Stevens-Johnson syndrome (SJS), 1848-1851 Stimulation tests, 1448 Stoma, 1228, 1249, 1322-1323. See also Urinary diversions inspection of, 1629, 1630 ischemia and necrosis, 1634-1635 retraction and separation, 1635 Stomach, 1208, 1209, 1210 Stomatitis, 336, 349, 1231, 1236 associated with chemotherapy agents, 323 definition of, 302, 1228 nursing diagnosis, 340c-341c Stool blood in, 661 characteristics, 1214 color, 1215t elimination of, 1212 tests, 1217 Stool charts, 1292 Straight-leg raising test, 2137 Straight or running traction, 1174 Strain, 1152, 1153-1154 Streptococcus pneumoniae, 499, 530, 977, 2147t community-acquired pneumonia, 532, 532t meningitis and, 2089-2090 Streptococcus pyogenes, 499, 992–993, 1835 Streptozocin, 321t Stress adaptation to, 98 appraisal responses, 100 assessment, 104c brain interpretation of, 101-103 cellular levels of, 104-109 coping, 100 and coping responses, 78c, 83 definition of, 98 enhanced coping strategies, 111, 111c health patterns, role in, 113-114 hypothalamic-pituitary response, 101, 103 immunological response, 103 indicators of, 103-104 maladaptive responses to, 103 nursing management, 109-113 overview, 99-104 physiological responses to, 100-103, 102f relaxation techniques, 111-112 as stimulus for disease, 99 sympathetic adrenal-medullary response, 101, 102t sympathetic nervous system response, 101, 102t Stress incontinence, 1604, 1611t, 1612. See also Urinary incontinence Stress management definition of, 56 education, 112 and health promotion, 65 Stressor definition of, 98 types of, 99 Stress Overload Scale (SOS), 99 Stress-related gastritis, 1267 Stress testing, cardiac, 677-678 exercise stress testing, 677 pharmacologic stress testing, 677-678 Stress tolerance, 663-664 Stress ulcers, 1271-1272 Striae, 1815, 1820 Strictureplasty, laparoscope-guided, 1309

Stridor, 462, 471 Stroke assistive devices to enhance self-care, 2043c home care check list, 2053c hypertension and, 865 ischemic. See Ischemic stroke left hemisphere, 2035t neurologic deficits, 2034t right hemisphere, 2035t sickle cell disease and, 921 types of, 2031, 2032t Stroke volume (SV), 651, 655 cardiac output, effect of, 655-656 Stroma, bone marrow, 885 Stromal cell tumors, 1701 Strongyloidiasis, 1296t Struvite stones, 1621 ST segments, 674, 675, 691, 694 Study to Understand Prognoses and Preferences for Outcomes and Risks of Treatments (SUPPORT), 370 Stylet, 894, 1754 Subarachnoid hemorrhage, 2049 Subchondral bone, 1067, 1090, 1113, 1122 Subclavian steal syndrome, 837 Subculture, 176 Subcutaneous emphysema, 597–598 Subcutaneous immunoglobulin (SCIG), 1007 Subcutaneous immunotherapy (SCIT), 1053 Subcutaneous tissue, 1799, 1799f, 1800–1801 Subdural hematomas (SDHs), 2056 Sublingual immunotherapy (SLIT), 1053 Subluxation, 1152, 1154 Substance abuse, 79, 80, 113, 2205-2210. See also Alcohol abuse acute alcohol intoxication, 2205, 2210 alcohol withdrawal syndrome, 2210 older adults and, 181 rehabilitation issues, 152 Substance use disorder (SUD). See Substance abuse Substantia nigra, 2122, 2123f Subtotal thyroidectomy, 1467 Succinvlcholine, 426t Sucralfate for gastritis, 1269t for GERD, 1258t Sudden cardiac death, 725, 727 Sudomotor neuropathy, 1524 Sufentanil, 426t Suicidal depression, 2129 Suicide assisted, 387 older adults, risk in, 181 physician-assisted, 386 Sulfasalazine in inflammatory bowel disease, 1308 in psoriatic arthritis, 1089 in rheumatic diseases, 1072t Summation gallop, 651, 670 Superficial inferior epigastric artery flap (SIEA), 1737 Superior mesenteric artery syndrome, 1171 Superior vena cava (SVC), 278 Superior vena cava syndrome (SVCS), 360t Supination, 41c SUPPORT. See Study to Understand Prognoses and Preferences for Outcomes and **Risks of Treatments** Suppression tests, 1448 Suppressor T cells, 993



Suprapubic catheters, 1604, 1616, 1618, 1618f, 1753 Suprapubic prostatectomy, 1762, 1764f, 1764t Supratentorial approach, 2010t, 2011-2016 Supraventricular tachycardia (SVT), 705 Surgeons, 420 Surgery adverse effects of, 418c ambulatory, 396, 397, 400, 410 biopsy, 313, 1716-1717 for cancer, 312-315 categories of, 399t complications, 402c, 430-435 diagnostic, 312-313 discharge after, 444, 444c, 2015c emergency, 400-401 environment for, 421-424 gerontologic considerations, 399-400 informed consent, 401, 401c intracranial, 2010-2016, 2010t intraoperative nursing, 417-436 laparoscopic, 313 minimally-invasive, 313 nursing management after, 445, 445c nursing process, 432-435 palliative, 314-315, 315t patient recovering from, 446-458 position for (on operating table), 433-435, 434f as primary treatment for cancer, 313-314 prophylactic, 314 radical, 313 reconstructive, 315 risks involved in, 314 safety checklist, 419f salvage, 313-314 skin preparation for, 1698 verification procedures, 413 video-assisted endoscopic, 313 Surgical abdomen, 1297 Surgical asepsis, 416 environmental controls, 422 guidelines, 422-423 principles of, 422-423 Surgical attire, 421-422 Surgical biopsy, 1709, 1716–1718 Surgical débridement, 502, 856, 1143, 1882 Surgical drains care of, 452 types of, 452f Surgical site exposure, 423f Surgical team, 417-420 Surveillance, Epidemiology, and End Results registry (SEER), 1325 Susceptible, 2145 Susceptible host, 2145 Suspensions, definition of, 1815, 1819 Sustainability planning, 2219 Sustained maximal inspiration. See Incentive spirometry Sutures (Perclose, Techstar), 682 SVC. See Superior vena cava SVCS. See Superior vena cava syndrome SVT. See Supraventricular tachycardia Swallowing, 1210, 2014, 2044 aging and, 173 difficulties, 2034t, 2039-2040. See also Dysphagia Sweat, 1801 Sweat glands, 1799f, 1801 Sweeteners, 1496

Sympathetic nervous system, 1801, 1966, 1973-1975 catecholamine release, 1870 response to stress, 101, 102t Sympathetic ophthalmia, 1897, 1925, 1931 Synarthrosis joints, 1099 Synchronized intermittent mandatory ventilation (SIMV), 527, 561, 561f, 562 Syndrome of inappropriate antidiuretic hormone (SIADH), 257, 323, 1445, 1452, 2014, 2052 associated with sodium imbalance, 239 hypertonic saline solution, administration of, 240 Synovectomy, 1080 arthroscopic, 1117 Synovium, 1078, 1090, 1097, 1100, 1111 Synthetic levothyroxine, for hypothyroidism, 1457 Synthetic vitamin A acids, 1833 Syphilis, 2147t, 2168-2169 assessment, 2168-2169 diagnostic findings, 2168-2169 medical management, 2169 nursing management, 2169 patient education, 2169c stages of, 2168 Systemic inflammatory response syndrome (SIRS), 273, 292 Systemic lupus erythematosus (SLE), 1082-1085 assessment, 1083-1084 butterfly rash of, 1083f clinical manifestations, 1082-1083 diagnostic findings, 1083-1084 medical management, 1084 nursing management, 1084–1085 pathophysiology, 1082 pharmacologic therapy, 1084 Systemic medications, 1821 Systemic radiotherapy (radiopharmaceutical therapy), 318 Systemic side effects, 318 Systemic vascular resistance, 651, 656 Systole, 691 Systolic blood pressure (SBP), 295t, 731, 865 Systolic click, 670 Systolic heart failure, 793, 795. See also Heart failure

T Tal

Tabun, 2236 Transarterial chemoembolization (TACE), 1405 Tachypnea description of, 471 patterns, 479t physical assessment, 477 Tacrolimus, 246, 328, 779, 780, 1058, 1408, 1410, 1598t Tactile fremitus, 85, 480-481, 480f Tadalafil, for erectile dysfunction, 1749t, 1750, 1750t Tamm–Horsfall protein, 1548 Tamoxifen, 1695 in breast cancer, 1721, 1733-1734, 1734f and uterine cancers, 1697 Tampons, 1655 Tampon test, 1687 Tamsulosin, for BPH, 1754

Tapentadol, 214 Targeted therapies, 130 biologic response modifiers therapy, 333-334 for breast cancer, 1734-1735 definition of, 302 for gastric cancer, 1279 gene therapy, 333-334 nursing management, 333 therapeutic and adverse effects, 333 Taste age-related changes, 171t, 176 impairment of, 350 Taxanes, 321t, 1732 Tazarotene, for psoriasis, 1843 T cells. See T lymphocytes Teaching definition of, 58 group, 60 nursing function of, 57, 61 plan formulation, 61-63 teaching aids, 60 techniques, 60 Teaching aids, 60 Teaching-learning process assessments, 61 evaluation, 63 implementation, 63 planning, 61-63 Teamwork, surgical teams, 417-420 Technology and end-of-life care, 369 genetic and genomic, 125-127 Technology Informatics Guiding Education Reform (TIGER) initiative, 8 Telangiectasias, 1809 Telehealth, use of, 8, 50 Telemetry ECG monitoring, 674, 675 transmitters, 677 Teleologic theory, 24-25 Teletherapy, for prostate cancer, 1756 Telmisartan, for hypertension, 872t Temozolomide, 2117 Temperature, regulation of burn injuries and, 1873 Temporal lobes, tumors of, 1968, 1968f, 2091c Temporomandibular disorders, 1233-1234 assessment and diagnostic findings, 1233 causes, 1233 clinical manifestations, 1233 medical management, 1233-1234 TEN. See Toxic epidermal necrolysis Tendonitis, 1117 Tendons, 1097, 1117 injuries to, 1153, 1157 Tenecteplase, 843 for venous thromboembolism, 849t Tenesmus, 1291 Teniposide, 321t Tenofovir, 1018t Tenorrhaphy, 1080 Tension pneumothorax, 593–594 Terazosin for benign prostatic hyperplasia (BPH), 1754 for hypertension, 874t Terconazole cream for candidiasis, 1678 Teriflunomide, 2097 Terminal illness confusion and, 381 definition of, 389



hope and, 382 spiritual care, 383-384 Terrorism, 2219 and mortality, 2219 preparedness and response decontamination, 2229 personal protective equipment, 2227-2229 recognition and awareness, 2227 Tertiary prevention, 309 Testes, 1744, 1744f Testicular cancer, 1771-1774 assessment and diagnostic findings, 1771-1773, 1772c clinical manifestations, 1771 germinal, 1771 medical management, 1773 nongerminal, 1771 nursing management, 1773-1774 risk factors for, 1771 secondary, 1771 side effects with treatment for, 1773 Testicular self-examination (TSE), 1746-1747, 1771, 1772c Testicular torsion, 1770-1771 Testosterone, 1744 effects on bone remodeling, 1099 Tetanus prophylaxis, 2191 in snakebites, 2202 Tetany, 1472-1473 hypocalcemia and, 248 latent, 1473 overt, 1473 Tetrabenazine, 2129 Tetracaine, 429t Tetracycline for gastritis, 1269t in hidradenitis suppurativa, 1831 Tetraplegia, 1976 Thalamotomy, 2124 Thalassemia major, 926 Thalassemias, 925-926 alpha-thalassemias, 925–926 beta-thalassemia, 926 treatment of, 926 Thalidomide, 963, 978t, 980, 1059 The bends. See Decompression sickness Theophylline, 432 asthma treatment, 636t, 639 toxicity, 250 avoid during stress testing and, 678 Therapeutic communication in palliative care and, 369, 375 techniques, 15t Therapeutic regimen adherence to, 57-58 chronic illness and, 160 definition of, 57 for heart failure, 808 management at home, 49c nonadherence to, 1054-1055 in pneumonia, 539-540 Therapeutic vaccines, 1756 Thermistors, 685, 686f Thermoregulatory alterations burn injuries and, 1873 Thiamine deficiency, 179, 1384 Thiazide diuretics in diabetes insipidus, 1452 in heart failure, 800t

in hypervolemia, 237 in hypocalcemia, 250 for hypertension, 1410 pulmonary edema, 800 Thiazolidinediones, 1504, 1506t Thin-layer Rapid Use Epicutaneous test (TRUE), 1057 6-Thioguanine, 321t Thiopental sodium, 427t Thiotepa, 321t Third-degree atrioventricular block, 709-710 Third-degree burns, 1868, 1868f Third-degree strain, 1153 Third-party payers, 52 Thomas splint, 1176 Thoracentesis in empyema, 555 in pleural effusion, 554-555 Thoracic aortic aneurysm, 839 Thoracic injuries, halo/vest for, 2075f Thoracic surgery, 580-595, 581c, 592f continuing and transitional care, 585 patient education, 586c postoperative management, 582-589, 583c-585c preoperative management, 580-582 Thoracolumbar junction, 1193 Thoraco-lumbar-sacral orthosis (TLSO), 1193 Thoracolumbar spine, 1193 Thoracoscopy, 491-492 endoscopic, 491, 491f nursing interventions, 492 procedure, 491-492 video-assisted, 492 Thoracotomy, 527, 580, 591c home care, 587c nursing care 583c-585c nursing management of patient, 580 Thorax auscultation, 482-483 inspection, 477-479 landmarks, 478c palpation, 479-481 percussion, 481, 481f structures of, 464f 3-dimensional conformal radiation therapy (3D-CRT), 1280 thrifty gene hypothesis, 1344 Thromboelastography, 941 Thrombin inhibitors, 849t, 939 Thrombocytes. See Platelets Thrombocytopenia, 357, 932-933 assessment and diagnostic findings, 932 causes and management, 932t clinical manifestations, 932 description of, 302 heparin-induced, 735, 939-940 medical management, 932-933 nursing management, 933 Thrombocytosis, 932-933 secondary, 942 Thromboembolism, 811 venous, 296, 315, 399, 455, 845, 1792 Thrombolytic therapy, 740, 2036 administration of, 741c in arterial embolism and arterial thrombosis, 843 in pulmonary embolism, 851, 852 Thrombophilias, 946 Thrombophlebitis, 369 Thrombopoietin, 906c

Thrombotic disorders, 942, 944-945 Thrush, 1230t Thumbs rest, 1454 Thymectomy, 2102 Thyrocalcitonin. See Calcitonin Thyroglobulin, 1455 Thyroid-binding globulin, 890 Thyroid-binding hormones, 1453 Thyroid cancer, 1467-1470 assessment and diagnostic findings, 1468 incidence of, 1467 lifestyle and risk of, 1468c medical management, 1468-1469 nursing management, 1469-1470 complications management, 1469-1470 home, community-based, and transitional care, 1470 postoperative care, 1469 predischarge education, 1470 preoperative care, 1469 Thyroid cartilage, 464, 465f, 1452f, 1454 Thyroidectomy, 1446, 1455 Thyroid gland, 1452 anatomy, 1452 calcitonin, 1453 diagnostic evaluation, 1454 fine-needle aspiration biopsy, 1455 medications affecting test results, 1455, 1455c radioactive iodine uptake test, 1455 serum free T₄, 1454 serum T3 and T4, 1454 serum thyroglobulin, 1455 serum TSH concentration, 1454 thyroid antibodies, 1454-1455 thyroid scan, radioscan, or scintiscan, 1455 T₃ resin uptake test, 1454 hormones of, 1452-1453 function of, 1452 regulation of, 1453, 1453f synthesis of, 1453 hyperthyroidism, 1461-1467 hypothyroidism, 1455-1461 pathophysiology, 1453 physical examination, 1453-1454 thyroid cancer, 1467-1470 thyroid tumors, 1467 Thyroid hormone, 1098, 1452–1453 calcitonin, 1453 drug interactions, 406t function of, 1452 regulation of, 1453, 1453f synthesis of, 1453 Thyroiditis, 1446, 1455 Thyroid-releasing hormone (TRH), 1453, 1453f Thyroid-stimulating hormone (TSH), 1446, 1450, 1453 Thyroid storm, 1443, 1463, 1463c Thyroid tumors, 1467 Thyrotoxicosis, 1446, 1461, 1463c Thyroxine (T₄), 1446, 1452. See also Thyroid gland Thyroxine-binding globulin (TBG), 1453, 1454 TIA. See Transient ischemic attack Tibia, 1192 Tick bites, 2202, 2202f Tidal volumes, 467t, 480, 485 Time, attitude towards, 94 Timed voiding, 1614c Timolol, for hypertension, 873t



Tinea, 1838, 1839t Tinidazole, for trichomoniasis, 1679 Tinnitus, 1940, 1957 Tipranavir, 1020t TIPS. See Transjugular intrahepatic portosystemic shunt Tirofiban, 661 Tissue integrity, in cancer, 336-350 Tissue perfusion, 236, 275 during cardiac surgery, 742, 761-762 cerebral maintaining, 2012–2013 optimizing, 2005, 2051–2052 decreased, 1822 improving, 1827 maintaining adequate, 761–762 mean arterial pressure and, 275 monitoring of, during shock, 277-278 Tizanidine, 2042, 2084, 2097 TLC diet. See Therapeutic Lifestyle Changes diet T lymphocytes, 308, 888t, 889, 930. See also Cellular immune response in aplastic anemia, 916-917 function of, 889, 1039 types of, 993 Tobramycin, 644, 665 Tocilizumab, 1073t To Err Is Human: Building a Safer Health System (IOM report), 9 Tolerance, 197, 211, 212, 806, 987 Tolvaptan, 241, 1562 Tongue, 1215 Tongue turgor, 236 Tonicity, 227-228 Tonometry, 1901–1902 Tonsilitis, 494, 505-506 clinical manifestations, 505 diagnosis of, 505 medical management, 505 postoperative care, 506 Tonsils, anatomy, 463-464 Tooth decay, 1229, 1232 Tophi, 1089, 1090 Topical corticosteroids for atopic dermatitis, 1057 for pruritus, 1830 with topical nasal decongestant, 1052 for vulvar dystrophy, 1691 wound care, 1820, 1820t Topoisomerase I inhibitors, 321t Topoisomerase II inhibitors, 321t, 978t Topotecan, 321t Torsades de pointes, 694, 707 Torsemide, 237 for hypertension, 873t Total hip arthroplasty (THA), 1126–1133 avoiding hip dislocation, 1131c home care after, 1132c nursing interventions, 1127c–1129c gerontologic considerations, 1133 hip prosthesis, 1130, 1130f home, community-based, and transitional care, 1132-1133, 1132c infection prevention, 1131-1132 monitoring wound drainage, 1130--1131 promoting ambulation, 1130 VTE prevention, 1131 patient education, 1131c Total hysterectomy, for cervical cancer, 1696c, 1702

Total joint arthroplasty, 1124 Total joint replacement. See Total joint arthroplasty Total knee arthroplasty (TKA), 1125, 1134 nursing interventions, 1134 postoperative, 1134 preoperative telephone support, 1126c Total nutrient admixture (TNA), 1314 Total pancreatectomy, 1441 Total thyroidectomy, 1467 Total urinary incontinence. See Urinary incontinence Touch, attitude towards, 94 Tourniquet, 1063t, 1119, 2189–2190 pneumatic, 1125 pseudohyperkalemia and, 246 Toxic epidermal necrolysis (TEN), 1848-1851 clinical manifestations, 1849 complications, 1849 diagnosis of, 1849 drug hypersensitivity and, 1058-1059 medical management, 1849 nursing process, 1849-1851 Toxic hepatitis, 1391 Toxic nodular goiter, 1464-1465 TP interval, 694 Trabeculae, 1097, 1098 Trachea, anatomy, 425f, 464 Tracheoesophageal puncture, 517, 517f Tracheostomal stenosis, 521 Tracheostomy collars, 612f Tracheostomy tube, 519, 527 in acute respiratory failure, 557-558, 558f complications associated with, prevention of, 558c disadvantages of, 557 vs. laryngectomy tubes, 516 removal of, 570 Tracheotomy, 527, 557-559 Trachoma conjunctivitis, 1927 definition, 1897, 1927 Traction, 1173-1178, 1174f balanced suspension, 1174-1175, 1174f Buck's extension, 1175 effective, principles of, 1174 goal of, 1173 manual, 1175 patient in, nursing management of, 1177-1178 skeletal, 1174, 1176-1177 skin, 1174, 1175 straight/running, 1174 types of, 1174-1175 Tramadol, 214 Trandolapril, for hypertension, 872t Tranquilizers, 406t, 1954 Transarterial chemoembolization (TACE), 1405 Transbronchial brushing, 492 Transbronchial needle aspiration, 492 Transcatheter Arterial Embolization (TAE), 1276, 1406 Transcranial Doppler, 1988 Transcultural nursing, 72 Transcutaneous electrical nerve stimulation (TENS), 924, 1123, 1155 Transdermal contraceptives, 1661 Transducer-tipped catheter, 2002 Transection, 1380 Transesophageal echocardiography (TEE), 680-681

Transfusion, 899-907 complications, 901 acute hemolytic reaction, 902–903 allergic reaction, 903 bacterial contamination, 904 delayed hemolytic reactions, 904 disease acquisition, 904, 905c febrile nonhemolytic reaction, 901-902 transfusion-associated circulatory overload, 903-904 transfusion-related acute lung injury, 904 informed consent for, 900, 900c long-term, 905, 905t nursing management for transfusion reactions, 905-906 of packed red blood cells, 901c and patient education, 901 pharmacologic alternatives to, 906-907, 906c of platelets or fresh-frozen plasma, 902c pretransfusion assessment patient history, 900 physical assessment, 900 procedures, 901, 901c setting for, 899 sickle cell disease and, 919 Transfusion-associated circulatory overload (TACO), 903-904 Transfusion dependence, 963 Transfusion-related acute lung injury (TRALI), 903, 904 Transient flora, 2145 Transient ischemic attack (TIA), 1000, 2035 Transitional care components of, 35c definition of, 35 nurse as coordinator of, 35-36 Transitional care nurse, 48, 163 Transitional services, 2184 Transjugular intrahepatic portosystemic shunt (TIPS) for ascites, 1374, 1374f for variceal bleeding, 1378f, 1379 Translation services, 27 Transmissible spongiform encephalopathies (TSE), 2093 Transmission-based precautions, 2145, 2151 Transrectal ultrasound (TRUS), 1747 Transsacral (caudal) block, 429 Transsphenoidal approach, 2010t, 2016 Transtheoretical Model of Change, 64, 64t Transthyretin, 1453 Transtracheal oxygen catheter, 611f, 614 Transurethral incision of prostate (TUIP), 1755, 1762, 1763t, 1764f Transurethral microwave thermotherapy (TUMT), 1755 Transurethral needle ablation (TUNA), 1755 Transurethral resection of the prostate (TURP), 1755 Transurethral resection syndrome, 1762, 1765c Transvaginal surgical mesh, 1688 Transvaginal/transrectal electrical stimulation, 1614c Transvaginal ultrasound, for ectopic pregnancy, 1669-1670 Transverse rectus abdominal myocutaneous (TRAM) flap, 1736, 1736f Trapeze, 1176 Trastuzumab, 330, 1279, 1734 Trauma, 2191-2196



chest, 589-598 blunt trauma, 589-592 penetrating trauma, 592-593 traumatic pneumothorax, 593 forensic evidence, 2191-2192 genitourinary, 1625-1626 bladder trauma, 1625-1626 ureteral trauma, 1625 urethral trauma, 1626 injury prevention, 2192 mechanical, 107-108 ocular trauma, 1924-1926 orbital, 1923-1924 multiple, 2192–2196 renal, 1600-1602 of upper respiratory airway, 510-524 Traumatic brain injuries (TBI), 2056, 2066 body temperature maintaining, 2064 closed (blunt), 2058 home care checklist, 2069, 2069c management of, 2057-2058 mild, 2060 multisystem assessment, 2063t nursing process, 2061-2069 pathophysiology of, 2056-2057, 2057f penetrating, 2058, 2193 prevention of, 2065-2066 skin integrity, maintaining, 2066 veterans considerations, 2057 Traumatic pneumothorax, 593 Travel, infectious diseases and, 2176 Tremors, Parkinson's disease, 2123, 2123f Trench mouth. See Necrotizing gingivitis Trendelenburg position, 434, 434f, 1315 Treponemal tests, 2169 Treponema pallidum, 2169 TRH. See Thyroid-releasing hormone Triage, 2185–2187, 2222–2223 assess and intervene, 2186-2187 categories during mass casualty incident, 2223t emergent, 2185 nonurgent, 2185 protocols, 2185-2186 urgent, 2185 Triamcinolone, 500t, 1050, 1483t Triamcinolone acetonide, 1820t Triamterene, 1395 for hypertension, 873t Triceps reflex, 1982-1983 Trichiasis, 1897, 1901, 1927 Trichloroacetic acid, 1681 Trichomoniasis, 1679, 1752 Tricuspid area, 668 Tricuspid valve anatomy of, 766 Tricyclic antidepressants (TCAs), 217, 1115 body weight and, 1346c for depression, 181 in fibromyalgia, 1091 overdose of, 2209t Trigeminal nerve (CN V), 2107t branches, distribution of, 2108f microvascular decompression of, 2108-2109 Trigeminal neuralgia, 2107t, 2108-2109 Triglycerides, 672, 674, 727, 1211t Triiodothyronine (T₃), 1446, 1452. See also Thyroid gland Trimethoprim-sulfamethoxazole, 1025 in impetigo, 1835 for urinary tract infections, 1608t

Triptans, 2028-2029 Tropical sprue, 1296t Troponin, 725, 739 Trousseau sign, 248, 249f, 252, 1446, 1473 Truth-telling, 28 Trypsin, 1210, 1417 TSE. See Testicular self-examination TSH. See Thyroid-stimulating hormone Tubal embryo transfer (TET), 1668 Tubal ligation (female sterilization), 1659c, 1659f, 1660, Tuberculin (TB) skin test, 548, 1079 Tuberculosis (TB), 2147t. See also Mycobacterium sp.; See also pulmonary tuberculosis HIV infection and, 1022 immigration and, 2176 Tuberculous peritonitis, 1298 Tubo-ovarian abscess, 1685 TUIP. See Transurethral incision of prostate Tularemia, 2233t Tumor antigen-antibody complexes, 308 benign vs. malignant, 303t brain, 2113-2118 brain, primary home care checklist, 2120c nursing process, 2118-2121 types of, 2113-2114 grading, 309–312 orbital and ocular, 1929-1931 radiosensitive, 316 removal, 2121 spinal cord, 2121-2122 staging, 302, 309-312, 1855 surgical techniques for, 314t Tumor-associated antigens (TAAs), 308, 1405, 1700 Tumor lysis syndrome, 329, 974 management of, 362t manifestation of, 362t Tumor necrosis factor-alpha (TNF-α) for psoriasis, 1844 Tumors of head of pancreas, 1440–1442 assessment and diagnostic findings, 1441 clinical manifestations, 1441 continuing and transitional care, 1442 medical management, 1441 nursing management, 1441-1442 self-care, 1442 TURP. See Transurethral resection of the prostate T wave, 691, 694 Tympanic membrane, 1936, 1936f, 1937, 1937f, 1938, 1939, 1939f Tympanic membrane (TM) rupture, 2231-2232 Tympanogram, 1942 Tympanoplasty, 1950 Type 1 diabetes, 1488, 1490 Type 2 diabetes, 1488, 1490-1491 Tyrosine kinase inhibitors, 332-333, 955, 1735 Tzanck smear, 1813

U U-500 insulin, 1502 Ulcer, 1807t Ulcerative colitis, 1307 assessment and diagnostic findings, 1307 complications, 1307 pathophysiology, 1307

Ulcerogenic tumor, 1442-1443 Ulnar shaft, 1181 Ultrafiltration, 804, 1555, 1578, 1584 Ultrasonography, 313 abdominal, 1217-1218 bladder, 1549 doppler, 824 duplex, 825 endoscopic, 1218 Ultrasound-guided core biopsy, 1716 ultraviolet-A (UVA), 1844 Ultraviolet-B (UVB), 1844 Unfractionated heparin, 293, 735 Unicameral (single cavity) bone cysts, 1146 Unintentional injuries, 1153 United Network for Organ Sharing (UNOS) computer system, 1411 United Ostomy Associations of America (UOAA), 1322, 1635 United States Preventive Services Task Force (USPSTF), 1135 Unna boot, 854 Unrestricted zones, 421 Upper airway infections, 495–508 adenoiditis, 505-506 laryngitis, 507-508 peritonsillar abscess, 506-507 pharyngitis, 503-505 rhinitis, 495-497 rhinosinusitis, 499–501 tonsilitis, 505-506 viral rhinitis, 497-499 Upper airway injuries, burn-related, 1872 Upper airway obstruction, 510 Upper extremity arterial disease, 837-838 assessment and diagnostic findings, 837 clinical manifestations, 837 medical management, 837 nursing management, 837-838 Upper extremity disorders, 1117–1119 bursitis, 1117 carpal tunnel syndrome, 1118 Dupuytren disease, 1118-1119 ganglion, 1118 hand or wrist, surgery of, 1119 impingement syndrome, 1117-1118 loose bodies, 1117 tendonitis, 1117 Upper motor neuron, 1976, 1976t Upper respiratory tract disorders, 494-524 obstruction and trauma, 510-517 upper airway infections, 495-508 Urea, 1566 Urea nitrogen, 1534, 1549 Uremia, 1555, 1559, 1570 Uremic bone disease, 1571 Ureteral colic, 1621, 1624 Ureteral trauma, 1625 Ureteroscopy, 1622 Ureterovesical junction, 1536, 1537 Ureterovesical/vesicoureteral reflux, 1604, 1605 Ureters, 1536-1537 Urethra, 1536-1537 Urethral stricture, 1762 Urethral trauma, 1626 Urethritis, 1604, 1605 Urethrocele, 1545 Urethrovesical reflux, 1604, 1605 Urge incontinence, 1604, 1612 Urgency, 1542t Uric acid, 1537



Uric acid stones, 1621, 1622 Uricosuric agents, 1090 Urinary bladder, 1536 Urinary casts, 1555, 1560, 1567 Urinary diversions, 1627-1632 nursing process (postoperative) body image, improving, 1634 complications management, 1634-1635 pain relief, 1634 sexuality issues, 1634 skin integrity, 1634 Urinary frequency, 1542 Urinary incontinence, 1611-1616 assessment and diagnostic findings, 1613 behavioral therapy for, 1613 nursing management, 1614-1616 patient education, 1615c pharmacologic therapy for, 1613 surgical management, 1613-1614 types of, 1612 Urinary retention, 1616-1617 assessment and diagnostic findings, 1616 complications, 1616 nursing management, 1616 home, community-based, and transitional care, 1616-1617 urinary elimination, measures for, 1616 pathophysiology, 1616 Urinary stasis and infection, 1178 Urinary tract, disorders of, 1604-1636 adult voiding dysfunction, 1611-1620 genitourinary trauma, 1625-1626 urinary diversions, 1627-1636 urinary tract cancers, 1626-1627 urolithiasis and nephrolithiasis, 1620-1624 Urinary tract infections (UTI), 1605-1611 lower, 1605–1608 clinical manifestations, 1606-1607 diagnosis of, 1607 pathophysiology, 1605–1606 pharmacologic therapy, 1608 upper, 1610-1611 Urine blood in, 1601f culture, 1546-1548 examination, 1548 formation of, 1537 ketone testing, 1499 proteinuria, 1537 sodium, 1537 specific gravity, 1566t storage, 1540 Urine dipstick, 1499 Urine-specific gravity, 2063t Urinometer, 1548 Urobilinogen, 1367 Urofollitropin (Metrodin, Bravelle), 1667c Urokinase (Abbokinase) for venous thromboembolism, 849t Urolithiasis, 1620-1624 assessment and diagnostic findings, 1621 clinical manifestations, 1621 medical management, 1621-1624 pathophysiology, 1620-1621 predisposing factors, 1621 sites of calculi formation, 1620, 1621f surgical management, 1624 Urologic endoscopic procedures, 1551-1552 Uromodulin, 1548 Uropathogenic bacteria, 1606

Urosepsis, 1606 Urothelium, 1536 Ursodeoxycholic acid, 1422 Urticaria (hives), 1046, 1059 U.S. Department of Homeland Security, 2219 U.S. Food and Drug Administration (FDA), 2029 U.S. Preventive Services Task Force (USPSTF) on colorectal cancer screening, 1326 Ustekinumab (Stelara) for psoriasis, 1089 Uterine artery embolization (UAE), 1693 Uterine bleeding, abnormal, 1658 Uterine cancers oral contraceptives, 1671 pathophysiology, 1697 risk factors, 1697c Uterine fibroids, 1693 Uterine prolapse, 1640, 1650, 1688-1690 medical management, 1690 nursing management, 1690 patient education, 1690 positions of uterus anteflexion, 1689f anteversion, 1689f retroflexion, 1689f retroversion, 1689f Uterine wall, 1642 Uterotubography, 1655 Utilitarianism, 25 Uveitis, 1929 U wave, 691, 694

v

Vaccine Adverse Event Reporting System (VAERS), 2156 Vaccine Information Statements, 2156 Vaccine preventable diseases, 2156 Vaccines allogeneic, 331 autologous, 331 hepatitis A, 1386 hepatitis B, 1389 human papillomavirus, 304, 998 prophylactic, 314 Vacuum aspiration, 1665c Vacuum-assisted closures (VAC), 1161 Vagal blocking therapy, 1349 Vagina, 1651 inspection of, 1651 palpation of, 1650 Vaginal cancers, 1700 diagnosis, 1700 medical management, 1700 risk factors, 1700 vaginal pessaries and, 1700 Vaginal cone retention exercises, 1614c Vaginal contraceptives, 1661 Vaginal discharge, 1651, 1651t vaginitis and, 1677 Vaginal fistulas, 1686–1687 assessment and diagnostic findings, 1687 clinical manifestations, 1687 medical management, 1687 rectovaginal fistula, 1687 sites for, 1687f vesicovaginal fistula, 1686 Vaginal stenosis, 1697, 1698 Vaginitis, 1022, 1607 Vagotomy, 1262, 1274t

Vagotomy syndrome, 1262 Valacyclovir for genital herpes, 1682 for herpes zoster infection, 1836 Valsalva maneuver, 777, 1243, 1546, 1937, 1949 Value-based purchasing, 34 Valve replacement, 772-775 mechanical valves, 774, 774f nursing management, 775 tissue valves, 774-775, 774f Valvular disorders, 766-767 Valvular heart disease, and heart failure, 794 Valvuloplasty balloon, 771-772, 771f nursing management, 775 procedure, 775 Vancomycin-resistant Enterococcus (VRE), 2155 Vanillylmandelic acid (VMA), 1475 Vardenafil, for erectile dysfunction, 576, 1749, 1750t Varenicline, 608 Variable expression, 122 Varicella-zoster virus (VZV), 1836-1838 Varicocele, 1774 Varicose veins, 858-860 assessment and diagnostic findings, 858-859 clinical manifestations, 858 nursing management, 859-860 pathophysiology, 858 prevention and medical management, 859 ligation and stripping, 859 sclerotherapy, 859 thermal ablation, 859 Vasa recta, 1536 Vascular access devices, 1579 Vascular dementia, 186 Vascular lesions, 1811t Vascular system, 818-822 aging, effect of, 821 anatomy of arteries and arterioles, 818-819 capillaries, 819 lymphatic vessels, 819 veins and venules, 819 diagnostic evaluation, 822 computed tomography, 825 contrast phlebography, 826 Doppler ultrasound flow studies, 822-824, 823f Duplex ultrasonography, 825 exercise testing, 825 lymphoscintigraphy, 826 magnetic resonance angiography, 826 disorders of arterial disorders, 826-844 cellulitis, 861 lymphatic disorders, 860 venous disorders, 844-860 function of blood flow, 820 blood pressure, 820 capillary filtration and reabsorption, 820 circulatory needs of tissues, 819 hemodynamic resistance, 820 regulatory mechanism, 820 health history, 822 lymphatic system, 818 pathophysiology of, 821 arterial and venous insufficiency, 821t



blood and lymphatic vessels, alterations in, 821 pump failure, 821 physical assessment, 822 palpation of pulses, 822 skin inspection, 822 systemic and pulmonary circulation, 818, 818f Vasectomy, 1774-1775 complications of, 1774 nursing management, 1775 procedure, 1774-175 Vasoactive drugs, 1377 Vasodilators, 803, 809 Vasopressin, 1377 side effects of, 1377 for variceal bleeding, 1377 Vasospasm, 737, 842 Vasovasostomy, 1775 Vector-borne diseases, 2176 Vecuronium, 426t Veins, 819, 845 deep, 845t, 846 superficial, 845 Velcro straps, 854 Venlafaxine, 181, 217 Venography, 826 Venous blood gas (VBG) studies, 487 Venous disorders, 844 leg ulcers, 854-858 varicose veins, 858-860 venous insufficiency/postthrombotic syndrome, 853 venous thromboembolism, 845 Venous gangrene, 846 Venous insufficiency, 853-854 Venous prominence, breast, 1711c Venous thromboembolism (VTE), 296, 455, 1178 assessment and diagnostic findings, 846-847 deep vein thrombosis, 846 endovascular management, 847 nursing management, 847 pathophysiology, 850 prevention of, 847 pulmonary embolism, 851 Ventilation description of, 463 neurologic control of, 470 perfusion balance and, 467 Ventilation-perfusion ratio (V/Q), 468c dead space, 468c shunts, 468c silent units, 468c Ventilator, 559. See also Mechanical ventilation adjustment, 562 monitoring, 563 settings, 563c Ventilator-associated pneumonia (VAP), 533 Ventricular assist device (VAD), 780 Ventricular asystole, 708 Ventricular arrhythmias, 705–708 idioventricular rhythm, 707-708 premature ventricular complex, 705-706 ventricular asystole, 708 ventricular fibrillation, 707 ventricular tachycardia, 706-707 Ventricular escape rhythm, 707 Ventricular fibrillation, 262 Ventricular gallop, 796 Ventricular tachycardia, 707f Ventriculography, 682 Venturi mask, 613

Venules, 819 Verbal descriptor scale (VDS), 204 Vertebral column, 1971 Vertigo, 1942 Vesicants, 2235 clinical manifestations of, 2235-2236 definition of, 320, 2235 description of, 2235 treatment of, 2236 Vesicle, 1807t Vesicoureteral reflux, 1537 Vestibular nerve sectioning, 1954 Vestibular schwannomas. See Acoustic neuromas Vestibulitis, 1691 Vestibulodynia, 1691 Veterinary Medical Assistance Teams (VMAT), 2220t Vibrant sound bridge, 1960 Vibrio cholerae, 2166 Video-assisted surgery, 632 Video-assisted thoracoscopy (VATS), 492 Vildagliptin, 1505t Villi, 1212 Vinblastine, 321t Vincristine neurotoxicity of, 324 vesicant action, 320 Vinorelbine, 321t Viral hepatitis, 1384-1391 hepatitis A virus (HAV), 1385-1387 hepatitis B virus (HBV), 1387-1390 hepatitis C virus (HCV), 1390-1391 hepatitis D virus (HDV), 1391 hepatitis E virus (HEV), 1391 hepatitis G virus (HGV), 1391 Viral load tests, 1015–1016 Viral replication, 2093 Viral rhinitis, 497–499 Viral set point, 1013 Virchow triad, 1352 Virtual colonoscopy, 1219, 1222 Visceral pain, 199t Viscosupplementation, 1124 Visicol, 1223 Vision age-related changes, 1902, 1905t impairment, 1903 low vision aids, 1905t Visual Analog Scale (VAS), 446 Vital capacity, 485 Vitamin A deficiency, 1384 wound healing and, 404t Vitamin B₁₂, 917 deficiency, 917 Vitamin B, wound healing and, 404t Vitamin C deficiency, 1384 Vitamin D, 1098, 1802 Vitamin K, 1366 deficiency, 1384 wound healing and, 404t Vitiligo, 1804 Vitrectomy, 1521 Vitreous humor, 1898 Vocal cords, 464 Voice sounds, 482 Voiding changes in, 1542, 1543t cystourethrography, 1551 diary, 1613 management of, 454-455

Volkmann contracture, 1180 Vomiting, 1213 Von Recklinghausen disease, 1852 Von Willebrand disease (vWD), 938–939, 938f types of, 938 Von Willebrand factor, 938 VTE. See Venous thromboembolism Vulnerable plaque, 726 Vulvar cancer, 1698–1700 clinical manifestations, 1698 HPV infection and, 1698 medical management, 1698 nursing management, 1698-1700 anxiety relief, 1698 complications management, 1699 health history, 1698 pain relief, 1698-1699 patient education, 1699 postoperative care, 1698–1699 preoperative care, 1698 sexual function, 1698 skin integrity, 1699 skin preparation, 1698 risk factors, 1698 vulvar carcinoma in situ, 1698 Vulvar cysts, 1691–1692 Vulvar dystrophy, 1652, 1691–1692 Vulvar self-examination, 1680, 1698 Vulvectomy, 1698 Vulvitis, 1691 Vulvodynia, 1691 Vulvovaginal candidiasis. See Candidiasis Vulvovaginal infections, 1677–1686, 1677c bacterial vaginosis, 1678-1679 candidiasis, 1677-1678 nursing process, 1679-1681 anxiety reduction, 1680 assessment, 1679-1680 diagnosis, 1680 evaluation, 1681 nursing interventions, 1680-1681 patient education, 1680 planning and goals, 1680 risk factors, 1677c trichomoniasis, 1679

W

Wiskott–Aldrich syndrome (WAS), 1006t Wolff–Parkinson–White (WPW) syndrome, 703 World Health Organization (WHO), 970 World Trade Center towers, destruction of, 2230 Wound-ostomy-continence (WOC) nurse, 1354

Χ

Xanthine oxidase inhibitors, 1090 Xenografts, 1883 Xerosis, 1816 Xerostomia, 517 X-linked inheritance, 123 definition of, 123

Yankauer suction, 1240

Ζ

Zafırlukast, 502, 637t Zenker diverticulum, 1255 Zidovudine, 1933 Zika virus, 2173 Zileuton, 497, 637 Zoledronic acid, 977 Zollinger–Ellison syndrome (ZES), 1443

